December 1983 USA \$2.95




Print Out Your Season's Greetings

Troubleshoot Your System Build Your Own \$20 Joystick



Plus: Three Great Educational Programs Number Crunching in Pascal Plot the Stars





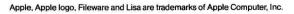
With 3M diskettes, your computer never forgets.

3M diskettes remember everything, every time. Because at 3M, reliability is built into every diskette. We've been in the computer media business for over 30 years. And we've never settled in. We're constantly improving and perfecting our product line, from computer tape and data cartridges to floppy disks.

3M diskettes are made at 3M. That way, we have complete control over the entire manufacturing process. And you can have complete confidence in the reliability of every 3M diskette you buy.

Apple[®] Compatible.

3M makes diskettes for use with Apple computers, including specially designed Fileware^{**} diskettes for the Lisa^{**} personal office system. Look in the Yellow Pages under Computer Supplies and Parts for the 3M distributor nearest you. In Canada, write 3M Canada, Inc., London, Ontario. If it's worth remembering, it's worth 3M diskettes.





3M hears you...



PDQ II MAKES YOUR APPLE MICRO PERFORM LIKE A MINICOMPUTER

PRODUCTIVITY INCREASE

PDQ II will make your Apple II or IIe outperform itself. It will fly through tasks which used to take hours. It will perform multiple tasks at the same time. Most Apple software programs will exhibit a 200 to 2,000 percent increase in speed, without reprogramming.

NEXT GENERATION CAPABILITIES

That's not all-when you plug a PDQ II into your Apple, it will provide the advanced features of the 16/32 bit MC68000 microprocessor. Your Apple will be capable of utilizing sophisticated, "next generation" software products.

ONE SIMPLE SOLUTION

PDQ II eliminates the need for numerous add-ons - it includes an integrated high speed pseudo-disk, printer/communicatons buffer. memory extension capability and a powerful 16/32 bit processor. PDQ II consists of two system boards which simply plug inside your Apple, making your Micro think it's a Mini.

PDQ II SYSTEM SPECIFICATIONS

Standard Features

- Microprocessor 16/32 bit MC68000
- 16/32 bit
 10 MHZ
- User Memory
 256K Bytes RAM
- Integrated Functionality Multiple printer/communications buffering
 Pseudo-disk operations
 Track buffering (p-System)
- ETC Software

- ETC MC68000 Assembler ETC MC68000 System Monitor ETC p-System (version IV) to Apple DOS Interface Utility
- Languages and Software Systems Supported Applesoft BASIC Compatibility & Speed up

- Apple DOS 3.3 UCSD p-System (version IV) Interpreter—executes UCSD Pascal, FORTRAN-77 and BASIC P-Code UCSD Pascal **Nov included**!

FORTRAIN BASIC Unix-like Operating System Artificial Intelligence Laboratory incorporating a Deductive Reasoning System (Spring 1984)

INSURANCE FOR THE FUTURE

PDQ II provides a powerful p-System run time environment, making it possible for your Apple to take advantage of many of the hundreds of highquality p-System applications...the same applications available for Digital, IBM, HP, and other computers.

PDQ II technology makes your current investment in software and training more productive, while providing an almost unlimited growth path.

Now wouldn't you like to have the PDQ II performing for you?

PDQ II comes with a full one year warranty and will be available through your local Apple dealer. If you simply cannot wait, send your check or M.O for \$1495 (postage included) to: Enhancement Technology Corporation, P.O. Box 1267, Pittsfield, MA 01202. Mass residents must include 5% sales tax. 413-445-4219.

We'll send you the PDQ II. P.D.Q.!

Now available for \$995 without UCSD p-System and UCSD Pascal.



Software

Optional Features

Hardware • 1 Megabyte RAM (Fall 1983)

UCSD p-System Development System FORTRAN

TECHNOLOGY CORPORATION

EIC

Apple II and Apple IIe are registered trademarks of Apple Computer, Inc. UCSD p-System is a registered trademark of the Regents of the University of California. Digital is a registered trademark of Digital Equipment Corporation. IBM is a registered trademark of International Business Machines Corporation. Osborne is a registered trademark of Osborne Computer Corporation.



ARTICLES

66

Tis the Season to be Graphic

58Set a merry mood with these pleasing hi-res images. by Maria DeMarco

Toy Factory

Seventh and eighth graders are not usually spellbound by the study of economics. Here's a program that turns an Apple into a model manufacturing plant, and in turn captures students' undivided attention. by David P. Shields

Formatted Lister

70 Professional looking listings are yours with this handy utility. by John J. Fedak and Jeffrey A. Mills

Celestial Coordinates

 $\mathbf{76}$ This astronomer shows how to calculate "setting circles," which help identify objects in the sky. by Robert Suder

The Apple As a **Kid's Personal Tool**

80

Children are cleverly appropriating software intended for grownups. Recognizing this, some software manufacturers have begun making their products youth-friendly. by Molly Watt

Buyer's Guide to Word Processors

84 Price is only one of many key factors to consider when shopping for a word processor. Learn what to look for in a word processor and then use the chart to locate the package you like best.

by Larry Strong and the inCider staff

Christmas Cards by Computer

90 Modernize an old Christmas tradition with a little help from your Apple. by J.A Mills and J.J. Fedak

Build Your Own Joystick 96

If high price tags have forced you to postpone the purchase of a joystick, here's an inexpensive alternative. by George M. Engel

A Simple Write Protect Indicator for the Apple II 100

Write protect tabs don't always do what they're supposed to do. The result: disktruction. The alternative: inCider's easy-to-build write protect indicator. by Richard Green

102List Manager (review)

It's not inexpensive, but it certainly is dandy for data and an able labeler, too.

by Gregory R. Glau

Using Every Bit of Your Memory

108

Next time you run out of memory space, try solving the problem with your programming skills-not your checkbook.


by Peggy Burnett



Firefly Frolic, p. 148

Christmas Cards by Computer, p. 90 Cover art by Dan Collins

inCider is a member of the CW Communications/Inc. group, the world's largest publisher of computer-related information. The group publishes 42 computer publications in 18 major countries. Nine million people read one or more of the group's publications each month. Members of the publication group include: Australia: Australasian Computerworld, Micro Magazine; Argentina: Computerworld/ Argentina; Brazil: DataNews, MicroMundo; Denmark: Computerworld/Danmark, MikroData; France: Le Monde Informatique; Germany: ComputerWoche, MicroComputerWelt, PC Welt; Italy: Computerworld Italia; Japan: Computerworld Japan; Mexico: Computerworld/Mexico; Norway: Computerworld Norge, MikroData; People's Republic of China: China Computerworld; Saudi Arabia: Saudi Computerworld; Spain: Computerworld/Espana, MicroSistemas; Sweden: ComputerSweden, MikroDatorn, Min Hemdator; United Kingdom: Computer Management, Computer Business Europe; United States: Computerworld, Desktop Computing, HOT CoCo, inCider, Info-World, ISO World, Microcomputing, PC World, 80 Micro, RUN.



Celestial Coordinates, p. 76

System Security

117Don't lose your Apple to some twobit crook. Anti-theft devices will foil even the most determined robber. and fans and surge suppressors will help keep your data safe from the elements.

by M. Andre Little

Number Crunching in Pascal

125Boiling down masses of data into meaningful statistics is a critical step in doing research. Here are matching Pascal and Basic programs for getting useful numbers. by James R. Florini

A Type Command for DOS

140 Here's how to arm Apple DOS with an important command. Now you can output text files quickly and easily.

by William G. Wright

Firefly Frolic

This whimsical game uses fireflies to shed light on number recognition for kids.

148

by Douglas and Laura Werner

inCider (ISSN #0740-0101) is published 12 times a year by Wayne Green Inc., 80 Pine St., Peterborough, NH 03458. Phone: 603-924-9471. Second class postage pending at Peterborough, NH, and additional mailing offices. Subscription rates in U.S. are \$25 for one year and \$53 for three years. In Canada and Mexico, \$27.97-one year only, U.S. funds drawn on a U.S. bank. Canadian distributor: Micro Distributing, 409 Queen St. West, Toronto, Ontario, Canada M5V 2A5. BC Canadian distributor: Graymar Data Services, Ltd., #4 258 E. 1st Ave., Vancouver, BC V5T 1A6. Foreign



The Apple As a Kid's Personal Tool, p. 80

Match'Em 156Recreate one of television's most durable game shows "live" on your Apple. A complete program listing is included. by Robert R. Devine

subscriptions (surface mail), \$44.97-one year only, U.S. funds drawn on a U.S. bank. Foreign subscriptions (air mail), please inquire. In South Africa contact inCider, P.O. Box 782815, Sandton, South Africa 2146. All U.S. and Canadian subscription correspondence should be addressed to inCider, Subscription Department, P.O. Box 911, Farmingdale, NY 11737. Please include your address label with any correspondence. Postmaster: Send address changes to inCider, Subscription Services, P.O. Box 911, Farmingdale, NY 11737. Entire contents copyright 1983 by Wayne Green Inc.

DEPARTMENTS

Hot Cider by Wayne Green	6
inCide Out	10
Fermentations	12
Letters	16
The Assembly Advantage	22
Control Structures: Review and New	44
III's Company	40
The Print's the Thing	
Bent on Business Ratios, etc.	56
The Applesoft Adviser	162
The Automatic Menu Formatter	170
The Apple Clinic	172
Hints 'n' Techniques Where Is It?; Great Hexpectations;	176
DOS Problem Solved:	
Confidential Text Files	
Fudge It!	186
The Transformation of	
Apple Graphics and Sound	
Book Reviews	195
Silicon Valley Guy; Official Computer	
Hater's Handbook; Apple Machine Language; Microcomputers Can Be Kids	
Secrets of Better Basic	sturi;
Software Reviews	198
Music Games; Apple Cider Spider; Lear	
System; Micro Mother Goose; Aztec C;	0
WizPlus; Scientific Plotter; Bible Mounta	
Highrise; Insta-Load; Dark Crystal; Sigh	nt 'N'
Sound; VIS\Bridge/SORT; Pinball Construction Set; Caverns of Freitag;	
Apple Writer IIe	
Calendar	224
Cider Vinegar	225
Index to Advertisers	225
7 12	
Hardware Reviews Apple Dot Matrix Printer; Mockingboard	228
Hayes Joystick; Enhanced Apple II;	а;
Modem II	
New Software	242
New Products	248

Hot Cider

PUBLISHER/PRESIDENT Wayne Green VICE PRESIDENT/GENERAL MANAGER Debra Wetherbee VICE PRESIDENT/FINANCE Roger Murphy ASSISTANT TO PRESIDENT/VP Matt Smith ASSISTANT TO VP/FINANCE Dominique Smith DIRECTOR OF MARKETING AND SALES David Schissler CIRCULATION DIRECTOR Bill Howard 603-924-9471 BULK & NEWSSTAND SALES MANAGER **Ginnie Boudrieau** 800-343-0728 ADVERTISING Renny Weiss, Manager; Paul Boulé, Michele Gilmore, Ad Coordinator. PUBLIC RELATIONS Jim Leonard

PRODUCTION

Nancy Salmon, Manager; David Wozmak, Assistant; Michael Ford, Marjorie Gillies, Alfred Huston, Donna Hartwell, Kimberly Nadeau, Theresa Verville, Robert Villeneuve, Karen Wozmak; Ad Coordinators: Paula Ramsey, Patricia Bradley, **Taylor Morris:** Advertising Production: Bruce Hedin, Fiona Davies, Scott Philbrick, Jane Preston PHOTOGRAPHY Thomas Villeneuve, Supervisor; Sandra Dukette, Nathaniel Haynes, Laurie Jennison, Sturdy Thomas TYPESETTING Sara Bedell, Supervisor; Darlene Bailey, Prem Gongaju, Lynn Haines, Cynthia Letourneau, Lindy Palmisano, Heidi Thomas, Susan Weller DESIGN Christine Destrempes, Director; Joyce Pillarella, Supervisor; Susan Donohoe, Holly Fuette, Howard Happ, Beth Krommes, Louis Marini, Gail Morrison, Dion Owens, Patrice Scribner, Diane Ritson, Dale Tietjen,

Suzanne Torsheya, Sarah Werninger, Susan Wideman, Donna Wohlfarth

Problems with Subscriptions: Send a description of the problem and your current and/or most recent address to: *inCider*, Subscription Department, PO Box 911, Farmingdale, NY 11737.

Change of Address: Send an old label or a copy of your old address and new address to: *inCider*, PO Box 911, Farmingdale, NY 11737. Please give eight weeks' advance notice.

Microfilm: This publication is available in microform from University Microfilms International. United States address: 300 North Zeeb Road, Dept. P.R., Ann Arbor, MI 48106. Foreign address: 18 Bedford Row, Dept. P.R., London, WC1R4EJ, England. Dealers: Contact Ginnie Boudrieau, Bulk Sales Manager, *inCider*, Pine Street, Peterborough, NH 03458. 800-343-0728.

Back Issues: Send \$3.50, plus \$1.00 postage, for each copy to *inCider*, Back Issues Dept., Elm St., Peterborough, NH 03458. For ten or more copies postage is a blanket \$7.50. To order by telephone using VISA, Master Charge, or American Express call 800-258-5473 from outside New Hampshire, or 924-9471, ext. 136, within New Hampshire.

Remarks from The Publisher... Wayne Green

Jeterborough is one of the nicest places in the world to live. That's one of the reasons I came up here in the early days of 73 magazine. New Hampshire, for that matter, is one of the best states you'll ever find. It's uncrowded, populated with fiercely independent and friendly Hampshiremen. And an increasing number (but not too many) of newcomers have decided they want to live the good life. There's no sales tax. no state income tax. It's the home of the Town Meeting, where everyone and anyone stands up and helps decide how things should be run.

But back to Peterborough. It's one of the prettiest areas I've ever seen-rolling hills covered with trees that in the fall take the area from just pretty to outright beautiful. You've probably heard of fall foliage tours: People from all over the country pay considerable sums to visit this area to see the stunning red and gold spectacle of the turning leaves as winter approaches. We live right in the middle of all that. The town itself is just small enough to be friendly and just large enough to have all the shops and services anyone needs. A lot of the locals have breakfast every morning at a little place in the middle of town that doesn't even have a sign, except for an old plaque on the door that says "Forest Fire Warden." It's a sort of social event, breakfast. There are good restaurants, with signs and names, but there isn't a fast-food place for at least ten miles in any direction, thanks be.

The town is awash with great buildings, from a relatively new town center brick complex where the Post Office is located to dozens and dozens of homes that are recognized as some of the most interesting and attractive buildings in New England. History is here in the area, and not just Revolutionary War history. Our



library, for example, is the first taxsupported public library established in the United States. Thornton Wilder's *Our Town* was inspired by Peterborough, and the famous Mac-Dowell Artist's Colony is just a few miles from the town center.

I think you begin to get the picture. But just a few more points: Peterborough is the home of two of the three biggest magazines in the country (both of which I started); of Brookstone, probably the world's largest mail-order tool specialty company; and of the New England Business Service (NEBS), which provides business forms for a substantial number of the small businesses in the country. Their headquarters are in an attractive industrial area just north of town, and they all contribute to the economy and sophistication of the area.

Speaking of those two big magazines, you might have snickered a bit back in the sixties if someone had told you little Peterborough was going to be a major publishing center. Well, it is now. And a few years from now, you're going to be hearing that some of the hottest, fastest-growing and most interesting new businesses are centered in Peterborough. People are beginning to join us in our new efforts from all over.

If all of this doesn't make you rush to drop us a line about yourself and how badly you want to come up to one of the best little towns in the world—to join us in the beginning of one of the most exciting new batches of enterprises going—too bad for you. We're going to have a wonderful time, working like slaves, living like people, and making a lot of money.

Taxan monitors when precision counts

Dedicated to quality and precision, TAXAN offers a complete line of monitors including green and amber, ultra-high resolution monochrome, plus medium and high resolution RGB monitors.

RGB vision-II

STAXAN

TAXAN also offers the 410-80, 80 column and RGB card to interface with the Apple IIe.

TAXAN monitors stand alone.

See your local @ TAXAN dealer, or call us for details!



)UR TER FITS THE

5

FR

CIP.

RISOFT

ATA

RISOF

1

FR

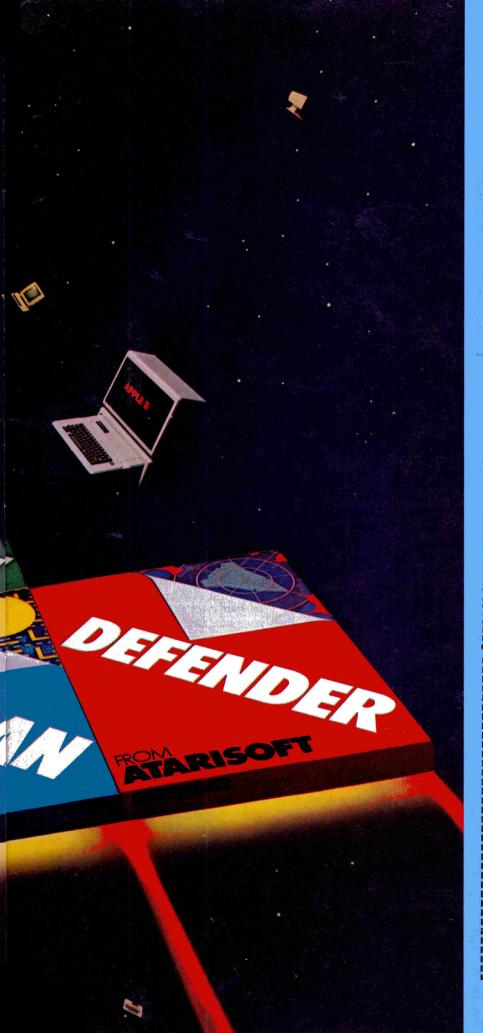
Ro

PICIT

113

THE T

COMMODORE



Now the excitement of original arcade graphics and sound effects comes home to your computer.

Introducing ATARISOFT.™ A new source for computer software.

If you own a Commodore VIC 20 or 64, a Texas Instruments 99/4A, an IBM or an Apple II, you can play the original arcade hits.

DONKEY KONG by Nintendo, CENTIPEDE™ PAC-MAN, DEFENDER, ROBOTRON: 2084, STARGATE and DIG DUG. (On the TI 99/4A you can also play Protector II, Shamus, Picnic Paranoia and Super Storm.)

So, start playing the original hits on your computer.

Only from ATARISOFT. Some games also available on ColecoVision and Intellivision.

> Now your computer fits the arcade hits.

TM

Che ancade hits. DONKEY KONG, Mario and NINTENDO are trademarks and O Nintendo 1980, 1983. PAC-MAN and characters are trademarks of Bally Midway MG. Co. sublicansad to Atari, Inc. by Nanco-America, Inc. DEFENDER is a trademark of Villiams Electronics, Inc., manufactured under license from Williams Electronics. Inc. ROBOITRON: 2084 is a trademark and Cof Williams Electronics. Inc., manufactured under license from Williams Electronics. Inc. ROBOITRON: 2084 is a trademark and Cof Williams Electronics. Inc., manufactured under license from Williams Electronics. Inc. ROBOITRON: 2084 is a trademark and Cof Williams Electronics. Inc. SHAMMUS is a trademark of Synapse Software Corporation, marks and O Namco 1982. PHOTECTOR II is a trademark of Synapse Software Corporation, manufactured under license by Atari, Inc. SHAMUS is a trademark of Synapse Software Corporation, manufactured under license by Atari, Inc. Trademarks and O Namco 1982. PHOTECTOR II is a trademark of Synapse Software Corporation, manufactured by Synapse Software Corporation, manufactured under license by Atari, Inc. SHAMUS is a trademark of Synapse Software Corporation, manufactured under license by Atari, Inc. Trade-Matri, Inc. SUPER STORM is engineered and designed by Synapse Software Corporation, manufactured under license by Atari, Inc. ATARISOFT products are manufactured under license by Atari, Inc. ATARISOFT products are manufactured by Atari, Inc. Toru use on the above referenced machines and are not made, licensed or approved by the manufacturers of these mechanes. COMMODORE 64, VIC 20, TEXAS INSTRUMENTS 99/4A, IBM, APPLE, COLE-COVISION and INTELLIVISION are respectively trademarks of Commodore Electronics Limited, lixas Instruments, International Business Machines Corp. Apple Computer, Inc. Colece Industries, nc. and Mattel, Inc. All rights reserved.

Complete this coupon and we'll keep you

un to date on the

Name		
Address		
City	State	Zip
Telephone		
PRODUCT OWNED: (Check	k ane)	
TI-99/4A	Com	nodore Vic 20
IBM PC	Intelli	vision
Commodore 64		H
	Other	2
ColecoVision		

Circle 137 on Reader Service card.



inCide Out

inCider editorial offices Pine Street Peterborough, NH 03458 603-924-9471

> EDITOR-IN-CHIEF Linda Stephenson

MANAGING EDITOR Peg LePage

> SENIOR EDITOR Paul C. Quinn

REVIEW EDITOR Tom Woods

NEW PRODUCTS EDITOR Joan Witham

> ASSISTANT EDITOR Sam Whitmore

TECHNICAL EDITOR Robert M. Ryan

PRODUCTION EDITOR Susan Gross

LAYOUT EDITORS Joan Ahern, Bob Dukette, Phil Geraci, Maurelle Godoy, Sue Hays, Laura Landy, Judy Oliver

> PROOFREADERS Peter Bjornsen, Harold Bjornsen, Ellen Hardsog, Robin Florence

> > EDITORIAL DIRECTOR WAYNE GREEN INC. Jeff DeTray

Submissions: We're always looking for firstclass manuscripts at *inCider*. If you have written a useful or entertaining program for the Apple, why not share it? Conversions of programs published in 80 Micro or Microcomputing are also welcome. We'll consider publication of any material for the Apple. Guidelines for budding authors are available—just address an envelope to yourself and include it with your request.

inCider magazine is published monthly by Wayne Green Inc. Entire contents copyright 1983 Wayne Green Inc. No part of this publication may be reprinted, or reproduced by any means, without prior written permission from the publisher. All programs are published for personal use only. All rights reserved.



The editors who bring you inCider every month recently took off for a morning in Barry Orchards. It was cider time in New Hampshire, and time to celebrate a year well spent. We recorded the event for posterity, and for the benefit of all our readers who like to connect a face with a name. In the rear, from left to right, Jeff, Joan, Peg, Sam and Bob; in front, Paul, Linda and Tom.

December marks the first full year of *inCider*, a year in which the magazine has grown in size and quality. Much as the editors would like to take the credit, truth is that *inCider*'s readers have been the guiding force. You asked how to get the most from your Apple, and then you sent us answers.

You told us how your computer enriches your life, and you shared games, puzzles and programming insights for others to enjoy. When you asked for more product reviews, we set to work to review the widest possible selection of software and peripherals.

In this issue you'll find a quick-reference guide to dozens of popular word processing programs, as well as an overview of security systems. Games and simulations provide learning and fun for your family, and Molly Watt helps put educational computing in perspective. For talented folks who like to tinker, the modest hardware projects will be easy to complete. And for those of you preferring program code to circuit boards, *inCider* remains a prime resource.


If you have dared to venture beyond Basic, you'll discover a powerful tool in Jim Florini's "Number Crunching in Pascal."

Peggy Burnett reveals tricks for "Using Every Bit of Your Memory," an article sure to be of value even if you have a massive 64K to tunnel around in. And of course, we wouldn't dare present a December issue that didn't contain holiday spirit! Please enjoy our two Yuletide offerings, and share them with your friends.

So thank you, *inCiders*, for helping us grow; keep those cards and letters coming. And don't miss next month's issue, when we'll be reporting on Apple users who have parlayed their computer skills into lucrative home businesses.

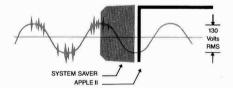
System Saver

The most important peripheral for your Apple II and IIe.



For Line Surge Suppression

The SYSTEM SAVER provides essential protection to hardware and data from dangerous power surges and spikes.

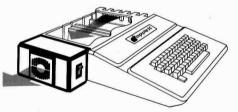


By connecting the Apple II power input through the SYSTEM SAVER, power is controlled in two ways: 1) Dangerous voltage spikes are clipped off at a safe 130 Volts RMS/175 Volts dc level. 2) High frequency noise is smoothed out before reaching the Apple II. A PI type filter attenuates common mode noise signals by a minimum of 30 dB from 600 khz to 20 mhz, with a maximum attenuation of 50 dB.

For Cooling

As soon as you add 80 columns or more memory to your Apple II you need SYSTEM SAVER.

Today's advanced peripheral cards generate more heat. In addition, the cards block any natural air flow through the Apple II creating high temperature conditions that substantially reduce the life of the cards and the computer itself.




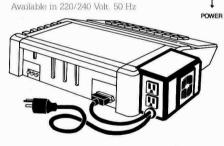
SYSTEM SAVER provides correct cooling. An efficient, quiet fan draws fresh air across the mother board, over the power supply and out the side ventilation slots.

For Operating Efficiency

SYSTEM SAVER contains two switched power outlets. As shown in the diagram, the SYSTEM SAVER efficiently organizes your system so that one convenient,

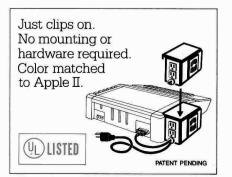
front mounted power switch controls SYSTEM SAVER, Apple II, monitor and printer.






The heavy duty switch has a pilot light to alert when system is on.You'll never use the Apple power switch again!

Easy Installation



Compatible with Apple Stand



Circle 86 on Reader Service card.

\$89.95 at your local dealer or order direct by phone or mail.

For phone or mail orders include \$2.50 for handling. New York State residents add sales tax. VISA and MASTERCARD accepted. Dealer inquiries invited.

Kensington Microware Ltd. 919 Third Avenue, New York NY 10022 (212) 486-7707 Telex: 236200 KEN UR



Fermentations

by Tom Woods inCider staff

The Shakeout

The new year is almost here, but 1984 will hold few promises for many of the 150 companies that are jockeying for position in the overcrowded microcomputer industry.

In September Osborne Computer Corporation filed for protection under the federal Bankruptcy Code. Although most industry analysts agree that Osborne's demise was a result of poor judgment and management and not of competitive market pressures, few speculate that there will be more than a handful of major players in the industry in the next two years.

In a recent article in the Boston Globe, Chris Christiansen, an analyst with the Yankee Group, a Boston market research company, predicted that Apple, IBM, Tandy, Wang, Digital and Hewlett-Packard would be the only serious makers of microcomputers in two years' time.

"The market is no longer as forgiving as it once was," said Mitchell Kapor, President of Lotus Development Corporation, at the CP/M East show last October. "Today, you have 150 manufacturers, each of whom expects to sell 100,000 machines next year, but common sense says that the total market for desktop computers for 1984 is not 15 million units."

Although a major shakeout was anticipated by many in the industry, it was not expected to occur so rapidly. In an October issue of *Business Week*, Steven Jobs was quoted as saying, "The shakeout of 1985 is happening now."

The shakeout has to be considered

the fourth major event in the short history of the industry. Apple Computer became the pioneer of the industry in 1977 with the introduction of the Apple II. Two years later, a second major event—the introduction of VisiCalc—gave the personal computer legitimacy in the world of business. And corporate America became even more aware of the potential of microcomputers two years ago following the third major event—the introduction of the IBM PC.

There is much talk in the industry and in the press that the battle between IBM and Apple is over and that IBM is the clear winner. To deny that IBM is and will be a major force in the microcomputer industry is foolish. But don't count out Apple yet. "It is entirely premature to believe that Apple will be anything less than a major and significant player," said Mitchell Kapor.

Although Apple won't hold its number 1 position in the industry, its

sales are expected to reach 1 billion this year. The price of the Lisa has been cut 18 percent to compete with the IBM PC. And according to Apple's Renee Olsen, Apple is working on MS-DOS compatibility for Lisa as well as software that will enable the machine to exchange information with IBM mainframes. Apple also plans to add some of Lisa's features—most notably the mouse—to an enhanced version of the IIe.

So what does the shakeout mean? To IBM and Apple, it means a battle for supremacy. Clearly, Apple is devising a strategy to combat IBM, and although IBM appears to have won early battles, the war is not yet over. But to the industry at large, the downfall of a hundred or so smaller companies in the next few years may, in fact, dampen an innovative spark not unlike that which fueled the development of the first mass marketed microcomputer—the Apple II.■



Introducing the Most Powerful Business Software Ever!

TRS-80[™] (Model I, II, III, or 16) ● APPLE[™] ● IBM[™] ● OSBORNE[™] ● CP/M[™] ● XEROX[™]

W 11

DAYEOLL SIMPLIFIED

The VERSABUSINESS[™] Series

Each VERSABUSINESS module can be purchased and used independently, or can be linked in any combination to form a complete, coordinated business system.

VERSARECEIVABLES[™]

\$99.95

VERSARECEIVABLES" is a complete menu-driven accounts receivable, invoicing, and monthly statement-generating system. It keeps track of all information related to who owes you or your company money, and can provide automatic billing for past due ac-counts. VERSARECEIVABLES" prints all necessary statements, invoices, and summary reports and can be linked with VERSALEDGER II" and VERSAINVENTORY".

VERSAPAYABLES" \$99.95 VERSAPAYABLES" is designed to keep track of current and aged payables, keeping you in touch with all information regarding how much money your company owes, and to whom. VERSAPAYABLES" maintains a complete record on each vendor, prints checks, check registers, vouchers, transaction reports, aged payables reports, vendor reports, and more. With VERSAPAYABLES", you can even let your computer automatically select which vouchers are to be paid.

VERSAPAYROLL' \$99.95 VERSAPAYROLL" is a powerful and sophisticated, but easy to use payroll system that keeps track of all government-required payroll information. Complete employee records are maintained, and all necessary payroll calculations are performed automatically, with totals displayed on screen for operator approval. A payroll can be run totally, automati-cally, or the operator can intervene to prevent a check from being printed, or to alter information on it. If desired, totals may be posted to the VERSALEDGER II" system.

VERSAINVENTORY" \$99.95 VERSAINVENTORY" is a complete inventory control system that gives you instant access to data on any item. VERSAINVENTORY" keeps track of all information related to what items are in stock, out of stock, on backcorder, etc., stores sales and pricing data, alerts you when an item falls below a preset reorder point, and allows you to enter and print invoices directly or to link with the VERSARCEUVABLES" system. VERSAINVENTORY prints all needed inventory listings, reports of items below reorder point, inventory value re-ports, period and year-to-date sales reports, price lists, inventory checklists, etc.

COMPI THUNK

50 N. PASCACK ROAD, SPRING VALLEY, N.Y. 10977

Circle 66 on Reader Service card.

VERSALEDGER IIT

\$149.95

GENERAL LEDGER?

AN BE USED WITH THE MORE DISK DRIVE VERSALEDGER HAS BEEN GREATED WITH THE FIRST TIME COMPUTER USER IN MIND

VERSA I EDGER

HOW IT WELLS.

COMPUTADAT

VERSALEDGER II" \$149.95 VERSALEDGER II" is a complete accounting system that grows as your business grows. VERSALEDGER II" can be used as a simple personal checkbook register, expanded to a small business bookkeeping system or developed into a large corporate general ledger system without any additional software. • VERSALEDGER II" gives you almost unlimited storage capacity (300 to 10,000 entries per month, depending on the system), • the self and anomal Magner information forware.

- stores all check and general ledger information forever,
 prints tractor-feed checks,
 handles multiple checkbooks and general ledgers,
- prints 17 customized accounting reports including check registers, balance sheets, income statements, transaction reports, account listings, etc.

VERSALEDGER II" comes with a professionally-written 160 page manual de-signed for first-time users. The VERSALEDGER II" manual will help you become quickly familiar with VERSALEDGER II", using complete sample data files supplied on diskette and more than 50 pages of sample printouts.



* TRS-80 is a trademark of the Radio Shack Division of Tandy Corp. - *APPLE is a trademark of Apple Corp. - *IBM is a trademark of IBM Corp. - *OSBORNE is a trademark of Osborne Corp 6 on Reader Service card. *CP/M is a trademark of Digital Research - *XEROX is a trademark of Xerox Corp.

Satisfying Over With Innovation



Grappler +

The Original Apple[®] graphics printer interface. Since its introduction three years ago, the Grappler has been imitated by many, but never matched. Now with Dual Hi-Res Graphics for side by side reproductions and Mixed

Mode screen dumping, the Grappler + remains the most intelligent interface available. Over two dozen commands



give Apple users full control over any graphics or text on the Apple screen, including a new 80 column text dump. Performance, reliability and support have made the Grappler + the #1 selling intelligent Apple interface.




The economical way to add printer buffering. The Bufferboard easily adds memory to your current Apple interface system, freeing your computer for additional input. Easily upgradable from 16K, the Bufferboard can store up to 20 pages of text. It fits neatly inside your Apple, "docking" onto your existing printer interface.* No clumsy boxes or cables, no external power supplies...just conve-

nience and economy. With the Bufferboard, you might never wait for your printer again.



*Versions for standard Grappler + , Epson APL and Apple Parallel Interfaces.

90,000 Apple[®] Owners And Excellence.





The most sophisticated buffered Apple printer interface available. The New Buffered Grappler + combines the industry leading features of the Grappler + with the time saving economies of the Bufferboard.**



With this much interface power, you'll never need anything else. And the price will surprise you, too.

**Not available for IDS printers.

Apple is a registered trademark of Apple Computers, Inc.

Over 90,000 Apple computers are using Orange Micro products. Innovation and excellence have made us the #1 manufacturer of intelligent printer interfaces. The top selling Grappler + has become an industry standard, recommended by more software houses and Apple dealers. To meet the users' latest needs, Orange Micro will continue to introduce new products. Recent innovations include the Grappler + for IDS color printers and the new Orange Interface, with text screen dumps and formatting at a low price. There is an Orange Micro product designed for your application.


For a complete demonstration, see your Apple dealer today.



1400 N. Lakeview Ave., Anaheim, CA 92807 U.S.A. (714) 779-2772 TELEX: 183511 CSMA ©Orange Micro. Inc., 1983

Circle 5 on Reader Service card.





Apple and APO Go Well Together

This letter addresses the issue discussed in your August Letters column concerning mail order sales to APO/ FPO locations.

I was in the mail order business between 1967 and 1972 and since then have been employed by the U.S. Departments of State and Commerce overseas. Mr. Lazear's letter evidences a misunderstanding of APO/ FPO ground rules common to most small and many large mail order firms. He should seek a briefing from APO officials (in New York, San Francisco, Miami or Seattle) and obtain a list of APOs and the rules that apply to each.

Parcels sent to APO/FPOs (and to CFPO Belleville, Ontario, the Canadian equivalent, or BFPO, the United Kingdom equivalent) are subject to (1) the Status of Forces Agreement with the destination country *or*, if addressed to an American embassy or consulate, the diplomatic convention (usually the Vienna Convention), and (2) postal size and weight limits that may apply, usually because of special circumstances.

I know of no country that prohibits active duty U.S. government officials and military personnel from receiving U.S. goods. Parcels not marked "Contents for Official Use—Exempt from Customs Declaration" and not addressed to a diplomatic official (exempt, by the nature of his assignment, from certain customs formalities) may require a postal customs declaration sticker.

A number of countries deny some or all APO privileges to retired military personnel or to unaccompanied dependents. A few may assess duty on goods received by retired military personnel. In neither case does this involve the shipper in anything more onerous than filling out a customs sticker. Export packing is not required for APO/FPO shipments, although shippers would be well advised to pack fragile merchandise carefully.

There is, however, no justification for an *ad valorum* charge for APO/FPO. Sears, Roebuck and Company, in my experience the most sophisticated shipper to diplomatic/military customers, charges \$1 extra for documentation and packing. My old employer charged nothing extra, except on goods sent by air freight, outside of military channels or, for CFPOs, by transfer from New York to the nearest Canadian post office.

Now that I am an APO customer (or was, until my recent transfer to Algiers) I simply refuse to do business with firms that won't take the trouble to learn what's involved. There are even firms which fail, or refuse, to recognize that APO/FPO customers are exempt from state sales taxes. Likewise, they are exempt from U.S. customs duty on goods originating outside the customs territory of the U.S. (the Virgin Islands, for example). The same goes for State Department personnel abroad, although diplomatic pouch customers have one advantage: Unlike APO/ FPO, they are served by UPS.

APO/FPO officials are extremely cooperative with mailers and are bound to be better informed than the average local postal clerk who must look up requirements for each individual APO or FPO in the Postal Manual.

> Andrew Grossman Algiers, State Department Washington, DC 20520

In response to Mr. Lazear's letter, I can only say, "I don't buy this shipper's bill of goods."

In addition to my Apple computer, disk drives and Japanese-made printer, I have also received hundreds of software items through my APO. None of these required or received any special packing beyond that necessary for shipment to New York. Yes, there is special documentation required: the U.S. customs declaration. I get mine free from any post office. Once you have this form it takes less than a minute to fill out. It is my opinion that if a business values my patronage then it can grant me that minute.

For those of you in the mail order business, take heart. It's true, many of the GIs stationed overseas are frightened by their strange surroundings, tired of abuse by the people they serve and lonesome for their friends and families. They are by no means, however, stupid. They spend a great deal of their well-earned money on diversion. And right now, computers are beginning to catch on with service members. If you choose to discriminate against this market, that's your bad business.

> Robert Zylka 2184CS, Box 2239 APO New York, NY 09109

I would like to comment on Mr. Lazear's attempt (August Letters) to justify 10 to 15 percent surcharges to APO customers. Mr. Lazear states that some countries will not allow military members to import American products. I am currently stationed in Germany and in the past have been stationed in Korea; neither country has any such restriction. In fact, I know of no APO with that restriction.

Customs declarations are required, but soldiers are not charged duty on products imported for their own use. Even if they were, what does the shipper care? It does not add to his costs.

Mr. Lazear next defends the surcharge as being a legitimate cost for product packaging and documentation, meaning, I suppose, the customs declaration. I do not understand this. I do a lot of mail ordering and I have not yet received a damaged item through the mail. Further, I have yet to see any special effort at packaging. In fact, Sears sends many of my orders in paper bags. The customs dec-

Your Apple's telephone. *ntillittinn*

"Thanks for the prompt reply. Sure was a lot faster than waiting for the mail!"

A complete plug-in communications system for Apple® computers. From Hayes, the established telecomputing leader: the simple but sophisticated Micromodem IIe™ plug-in board modem and its companion software, Smartcom I™ Everything you need to expand the world of your Apple II, IIe, II Plus and Apple III. In one, convenient communications package.

With Micromodem IIe and Smartcom I, you can access data bases, bulletin boards, and the varied resources of information services. Plan your travel itinerary via computer, including flight numbers, hotel and rental car reservations. Retrieve and analyze daily stock and options prices. Work at home and send reports to your office. You can even do your gift shopping by computer!

Micromodem IIe. Think of it as your Apple's telephone. It allows your computer to communicate with any Bell-103 type modem over ordinary telephone lines, at 110 or 300 bits per second. Micromodem IIe installs easily in an expansion slot, and requires no outside power source. It connects directly to either a single or multiline modular phone jack, to perform both Touch-Tone® and pulse dialing

Micromodem IIe dials, answers and disconnects calls automatically. And, unlike some modems, it operates in full or half duplex, for compatibility with most timesharing systems.

A built-in speaker lets you monitor your

"Gary: The pedigrees for next week's auction are as follows ..."



calls when dialing. That way, you'll know if a line is busy. With Smartcom I, Micromodem IIe automatically redials your last number.

Discover how Micromodem IIe can help maximize the capabilities of your Apple. While Smartcom I software will minimize your efforts.

Smartcom I companion software. For effortless communications. Whether you're a newcomer to personal computing or a seasoned professional, you'll appreciate the ease and speed with which you can perform any communications function. Thanks to Smartcom I!

Let Smartcom I guide you through a few easy-to-answer questions to tailor the program to your particular needs. Then you're ready to go!

Make a selection from the Smartcom I menu to manage your communications, files or printer. Program prompts guide you along the way. And menu selections let

"Attn. Prod., Sales, Purch.: Recommend 50% blue. 30% red screen for closest match."

you easily make a call, end a call, or answer a call. When you're on the receiving end, your Micromodem IIe answers automatically, even if you're not there!

Convenient! And so is the Smartcom I memory for phone numbers. Smartcom I stores three of your most frequently called telephone numbers and one prefix. Plus, it also remem-bers the last number dialed.

Smartcom I also provides a directory of the files stored on your disk.

And lets you create, list, name, send, receive, print or erase files right from its menu.

Smartcom I is as versatile as you need it to be. It accepts DOS 3.3, Pascal, CP/M™ 3.0 or CP/M Plus™ operating systems. And accommodates up to six disk drives and several printer interface cards.

Like all our products, Smartcom I and Micromodem IIe are backed by excellent documentation and full support. Including a two-year limited warranty

on Micromodem IIe and a 90-day warranty on Smartcom I!

See your dealer today. Then plug into the exciting world of telecomputing.

Hayes Microcomputer Products, Inc., 5923 Peachtree Industrial Blvd., Norcross, Georgia 30092. 404/449-8791.

Hayes

FCC approved in U.S.A. ©1983 Hayes Microcomputer Products. Inc. Micromodem IIe and Smartcom I are trademarks of Hayes Microcomputer Products. Inc. Apple Computer is a registered trademark of Apple Computer. Inc. Touch-Tone is a registered tradem. of American Telephone and Telegraph. CPM is a trademark of Digital Research. Inc. CPIM Plus is a trademark of Advanced Logic Systems. d trademark laration takes one minute to fill out, although some smart companies have simply overprinted them.

Postage costs are based on the distance to the APO city and on the weight of the item shipped. I do not understand how a California-based company can say that it costs just as much to mail to a San Francisco APO as it does to mail to a New York APO.

And how about the weight of the item being shipped? Compare the same 15 percent surcharge on a \$300 color monitor and a \$300 package of software that weighs two pounds. Companies using the surcharge system would have us believe that both items cost \$40 to package and mail.

I'd like to remind those companies that discriminate against APO customers that eventually we all return to the States and are likely to remember how we were treated.

> Thomas R. McDowell HHC 1st Spt. Bn. APO New York, NY 09137

Foiling Pirates

I found the article entitled Zip-Lock (September) very clever, but I have a simpler method. A similar effect could be achieved by poking 128 (\$80) into memory location 214 (\$D6). This will cause the computer to interpret every statement typed in as RUN. Unfortunately, this only works if the program has been run. A clever pirate could very simply boot another disk and then load and list the program. If you have an answer to this problem, I would greatly appreciate hearing about it.

> Joshua Smith 18185 North Territorial Road Chelsea, MI 48118

It's in the Manual

In the August Hints 'n' Techniques column Marc Dodson asks how to find control letters entered in program names. The DOS manual has a program on page 151 that will do just that. An easier option is to catalog the disk in question from within the Apple Writer II, which will print the control characters.

> Walt Hamilton Rt. 2, Box 66 Central City, NE 68826

The Accountant Talks Back

Your October issue contained a review of Decision Support Software's financial management system, The Accountant. Although the review was favorable, the "see Spot run" tone assumed that many of your readers were novices with written English instead of perhaps novices with personal computers. The reviewer, Gregory Glau, appears to have neglected the true interests of your readers while trying to be folksy with his mythical character, Tracy. This is reflected in such statements as, "Tracy bought The Accountant so she'd have an answer to all those Well, your Apple is so nice, but whatever do you do with it, dear?" questions."

Mr. Glau wrote that the VisiCalc interface "has promise." This interface is extremely flexible and powerful. An example supplied with the interface illustrates how estimated taxes can be quickly calculated by extracting information from The Accountant's database and using it with a VisiCalc tax form template (a Visi-Calc tax form is supplied with the optional VisiCalc interface). Yet Mr. Glau admittedly avoided this very meaningful example in the manual.

Many reviews fail to address a very important aspect of computer software: performance. If a system is user friendly and easy to learn but is nonetheless slower than doing the task by hand, is it worth using? To Mr. Glau's credit, he did address performance, e.g., speed of retrieval. But he did not do the subject justice. He did point out that a search for 43 automobile transactions in a database of 409 transactions takes The Accountant about three minutes and 50 seconds without pointers, but only 15 seconds with the pointers. This demonstrates the significant improvement in performance of The Accountant using the optional pointers, but it does *not* give your readers any sense of how fast this really is when compared to other Apple software that handles large amounts of data. I encourage you to publish performance statistics for competing products.

Mr. Glau expressed surprise that when he entered a transaction representing a MasterCard payment the interest was not automatically computed. Did Mr. Glau expect The Accountant to mysteriously know how much the MasterCard interest charge would be? He finally did realize that the interest charge must be posted as well and concluded that "It's to The Accountant's credit that finance charges can be handled two different ways." His explanation would have been more meaningful if it had included a discussion of how a transaction can be split (into as many parts as desired) and how the desktop calculator can be used, even in the midst of entering a transaction, to assist in calculating such things as interest charges.

Mr. Glau conjectured that The Accountant is "probably too primitive to use as a business application because it can't print statements or aging reports." This is nonsense. True, The Accountant is designed for personal financial management. Nevertheless, it already has widespread use in business as well.

Mr. Glau's bottom line conclusion missed the whole point of a review. He said that *if* "...you want to see what you're spending your money for, and are willing to spend a bit of time to record that information, The Accountant will do the job for you." Whom did he think would be interested in reading the review, if not those interested in just that?

> Ernest H. Forman, DSc. Decision Support Software 1438 Ironwood Drive McLean, VA 22101

Apple à la Modem

\$159.95 a slice

Here's a tasty addition to sweeten your Apple[®] and put you in touch with the world. It's an amazing modem called THE OPERATOR[™].

All of its sophisticated ingredients are tastefully tucked into one single circuit board to offer you the ultimate in simplicity as well as efficiency.

No costly add-ons or external boxes to complicate our easy recipe for instant telecommunications.

Just plug it directly into the slot of your Apple II, II+, IIe, the Franklin Acc[®] 100 or 1000, or the Basis 108, and you're ready to communicate.

THE OPERATOR comes to you with complete and easy documentation plus start-up software programs on disks.

This system is compatible with: ASCII Express Pro, Data Capture, Modem Magic II, TermExec, Transcend I, II, and III, VisiTerm, Z-Term, and many more.

So top off your Apple with this tempting delight at the very easy to swallow price of \$159.95 for a simple touch of perfection.

Circle 76 on Reader Service card.

$T \cdot I \cdot M \cdot E \cdot C \cdot O \cdot R$

REACHING PEOPLE THROUGH TECHNOLOGY

The International Modem Exchange Corporation Four Longfellow Place, P.O. Box 8928, Boston, MA 02114 Voice: (617) 720-4090 MODEM: (617) 720-3600 For MasterCard & Visa orders only! Call now! Toll free 1-800-824-7888, ask for Operator 52!

THE OPERATOR has

these added features: • 110/300 baud • full & half duplex • auto answer with disconnect • rotary, touch- tone[™], key set compatible • totally self- contained (ro RS-232 required) • single modem onip reliability • interfaces with most communications packages.

> YES, I want to spice up my Apple[®] Send Me THE OPERATOR.

Name _____ Company

City _____ Phone

_____State ___Zip

Check enclosed (\$159.95*each)

For MasterCard and Visa orders only! Call now! Toll free 1-800-824-7888, ask for Operator 52!

*Mass. residents add 5% sales tax Shipping and handling included for continental U.S.

The Operator is a trademark of T • I • M • E • C • O • R. Apple is a registered trademark of Apple Computer, Inc. Franklin Ace is a trademark of the Franklin Computer Corp. Touch-Tone is a trademark of American Telephone & Telepraph.

> T-I-M-E-C-O-R REACHING PEOPLE THROUGH TECHNOLOGY The International Modern Exchange Corporation P.O. Box 8928, Boston, MA 02114

IC-7

Plain talk about printers...

Dot Matrix Printers

The Apple II/II« /IIe interfaces best in parallel, period, "Smart" interface cards produce graphic screen dumps. They're prefered if you can use them.

Check on software compatability before you buy the hardware—it's your responsibility. Call the software vendor or manufacturer & get some recommendations.





The **FX-80** features 160 cps, a correspondence font, 10, 12 & 17 cpi, italics, double-strike/width/emphasis, etc., dot graphics, friction/pin feed (the adjustable tractor is optional) & a 2K buffer. The 256 programmable characters use the 2K buffer space. The FX-100 is the 136 column version & includes an adjustable tractor.

The RX Series replaces the M K, & offers 100 cps print speeds, but

nothing more remarkable.	
RX-80	\$389.88
MX-80 F/T	\$469.88
MX-100	\$659.88
FX-80	\$569.88
FX-80 Tractor	. \$39.88
FX-100	\$749.88

C ITOH **Prowriter**



C. Itoh's venerable Prowriter has speed (120 cps), a buffer (1.5K), 10, 12, & 16 cpi (plus a proportional font with correspondance quality) and dot graphics (160x144 dpi). One of our biggest sellers. The Prowriter 2 has the same specs, but in a 136 column format.

STAR MICRONICS Gemini 10X/15



The Gemini 10X features 120 cps. 10, 12, 17 cpi, italics, a corres-



Memory Correct III Messenger is ideal for the home or small office. It combines the features of an electric typewriter and a letterquality printer. And it's designed to handle both jobs with ease. Features 12 cps, 3 bitches (10, 2 & 15), variable line spacing, 10.5" writing line, backspacing & auto-correction. Comes complete with parallel/serial interface.

Memory Correct III Messenger \$629.88

pondance font, 120 x 144 dpi graphics matrix & a 1K buffer. Gemini 10X's comes with friction/ tractor feed & use plain spool ribbons. The Gemini 15 is the 132 column version, & it has a proportional font

Star's Delta 10 features both parallel & serial interfaces, 160 cps print speed, an 8K buffer, plus all of the Gemini 10X fonts.

OKIDATA **Microline Series**



The Microline 92 (80 col) & 93 (132 col) are ideal for word pro-cessing. They offer a 160 cps draft mode, a 40 cps correspondance mode, 10, 12 & 17 cpi (w/doublewidth), pin/friction feed (tractor is optional on the **92**) & dot-addressable graphics (120 x 1444). Cen-tronics parallel interface is standard; the serial (RS-232C) interface is optional.

The Microline 82A (80 col) & 83A (132 col) are data crunchers, period. They print 120 cps, at 10 & 16 cpi (5/ 8 double-width). Dot-addressable

graphics are optional. The **Microline 84** (132 col) is the Step 2 version, featuring 200 cps at 10, 12, & 17 cpi (w/double-width), all with a correspondance mode & dot addressable graphics. Parallel or serial (RS-232C) interfaces

avallable.	
Microline 82A	\$389.88
82A/92 Tractor	\$59.88
Roll Paper Holder	
Microline 83A	
82A/83A Okigraph 1	
Graphics ROM	\$49.88
Microline 92	
Microline 93	
92/93 RS-232C Interface	
Microline 84	
w/RS-232C Interface	
W/110 2020 Internace	

MANNESMANN TALLY MT-160 L



The MT-160 L is the newest of the correspondence quality printers. It has speed (160 cps), 8 fonts, parallel & serial interfaces, friction/tractor feed, & menu-driven installation for easy set-up from the control panelno more digging around for the dip switches. It's remarkably compact & efficient, & the print quality is **180 L** is the 136 column version. A new, low cost draft printer, the Sprite, is also available. MT-160 L MT-180 L \$669.88 \$849.88 MT-Spirit.....\$329.88

We sell other dot matrix printers including the Anadex WP-6000, DP-9501, DP-9620 & DP-9625 & IDS's Prism 80, Prism 132 & MicroPrism, & the Inforunner Riteman. You can call (603) 881-9855 for technical details. For prices, or to order, call (800) 343-0726.

Letter-Quality Printers

C ITOH Starwriter



The C. Itoh Starwriter offers top speed at a good price. Starwriter uses Diablo code, wheels & ribbons, has a 40 cps print speed, 1/48" line space, 1/120" horizontal spacing-ideal for proportional modes. (For



buy from the guys who make them? The Silver Reed **EXP-550** is a 16 cps, 132 column letter-quality printer with true Diablo 1610/1620 emulation, making it compatible with most word processing software. It's ideal for medium duty office work. Add a buffer & you'll have a versatile printing system. If speed's not a factor, the **EXP-500** at 12 cps (80 col) is available as well. EXP-550 EXP-550 EXP-550 Tractor \$669.88 \$139.88 EXP-500.....

\$469.88

We sell a variety of other letterquality printers, including the Com-rex ComRiter, Diablo 620 & 630, the NEC 3530 & 7730, the Qume Sprint 11«, the Smith Corona TP-1 & 2, plus many others. Call (202) 924, 0955 for toophical (603) 881-9855 for technical details. For prices, or to order, call (800) 343-0726.

INTERACTIVE STRUCTURES

Pkaso

The Pkaso is our interface card of choice. It's dedicated to a specific printer, which means you'll get to use all the features on that printer. Pkaso can dump text or graphics from the screen, rotate graphics 90° to the printer, printing in 16 shades of grey (halftoning), etc. It has excellent documentation, plus a demo disk with utilities on it for VisiCalc, AppleWriter and others. Printers covered include the C. Itoh/NEC/ Apple DMP, Epson MX/FX Series, Gemini 10/15, IDS Prism Series*, Ok data 80/90 Series & Centronics Series

ORANGE MICRO

Grappler + The Grappler « is an excellent choice if you have more than one printer, but the Grappler « does not fully support every single feature on every printer. The **Bufferboard** lets you add 16K a print buffer, but only for the Grappler« .

APPLE COMPATABILE

Parallel Card

We aren't stuck on a single vendor here. Tymac, Quadram or Microtek

Monitors

We can't imagine why people want RGB monitors on Apples or Franklins, but we get an order a month. Take our word for it—unless you're doing something unusual, composite video output is more than sufficient. As regards amber monitors, read on



Slic's design and specifications for an amber monitor. NEC's JB-1205M has an 18-20 MHz bandwidth and a crisp, clear amber display. Standard 80 column by 24 line (12" diagonal screen). The **JB-**1201 is the green screen version. JB-1205M (amber) \$179.88 JB-1201M (green) \$169.88 JC1203 (12" RGB) \$639.88

AMDEK

300 (12" green)	\$149.88
300A (12" amber)	\$159.88
Color I« (Com)	
Color II (RGB)	
Color III (RGB)	\$379.88


USI								
Pi-2 (12" green)		•			•	\$1	59	.8
Pi-3 (12" amber)								
Pi-4 (9" amber)	•		 		-	\$1	59	.8

Modems

Internal? External? 300 baud? Or 1200? 1200 baud makes sense if you're on-line during the day. If you're on-line late at night, 300 baud may be all you need. As always, research this stuff before you buy.

US ROBOTICS

Password



The Password is a direct connect originate/answer type modem with 0-300 & 1200 baud capability (Bell 212A compatible). Features include auto dial/answer, auto mode/ speed select, full/half duplex (local echo), DTR override, RS-232C pins 2 & 3 reversible & audio phone line monitor. Comes with an RS-232C cable, power supply & modular

AMT Micro Drive 1 \$199.88 UPS DELIVERED

AMT's Micro Drive is an Apple-compatibile floppy disk drive that features a TEAC direct-drive mechanism. There are 16 sectors per track (48 tracks/inch), with a total capacity of 140K



bytes. Track access time is 6 milliseconds at 300RPM, with an impressive Mean Time Between Failure of over 8000 hours. Direct drive mechanisms eliminate wheels and belts, giving you precise timing and consistent performance over the life of the drive. An impressive and compact package.

AMT MicroDrive \$199.88

DC HAYES

Micromodem II

The Micromodem II is an originate/answer, auto dial/answer, full/half duplex internal modem for the Apple/Franklin systems. It includes a communications package, modem board, cables and complete documentation. A suprior product.

icro	mor	iom II	 63	00 99
1010		10111 11	 	08.00

DC HAYES

Smartmodems



The Smartmodems are originate/ answer, auto dial/answer, full/half duplex modems. There are two external modems (300 & 300/1200 baud) & the **1200B** (300/1200 internal for the PC) that includes the Softcom II software. Modular phone cable & power supply included. (RS-232C cable is optional). "Stack" Smartmodems 300 baud \$219.88 300/1200 baud \$539.88 Internal Smartmodem 1200B w/Softcom II \$459.88

NOVATION

AppleCat II The AppleCat II is a 300 baud originate/answer, auto dial/answer, full/half duplex internal modem for the Apple/Franklin systems AppleCat II\$319.88

NOVATION Smartcat (300 baud)..... \$199.88 Smartcat (1200 baud) \$499.88

RS-232C Card..... \$99.88

MICROSOFT

Premium Pack

The Microsoft Premium Package includes Z80 Softcard for CP/M Videx's Videoterm for 80 column display, a 16K RAMcard and Thom Hogan's book on CP/M". If you're thinking about an upgrade, this is it. Premium Package..... \$474.88

If you've already got 64K RAM
(Franklin, for example), get the Z80/
Softcard Combo. Same spec's, but
without 16K RAMcard.
Z80/Videx Combo \$444.8

Z80 Softcard.	\$229.88	1
16K RAMcard	\$74.88	1

SATURN SYSTEMS

Accelerator II The Accelerator II makes an

Apple II run 31/2 times faster than it normally does. We've tried it on our Franklin, and everyone's been impressed. High-speed 6502 processor and 64K memory. Comes with pre-boot. Accelerator II..... \$409.88

RAMboards by Saturn
32K Memory Board \$179.88
64K Memory Board \$274.88
128K Memory Board \$389.88
100 - 20
VIDEX

VideoTerm

The **VideoTerm** 80-column card is something of a standard. It gives you 80-column display on the Apple/ Franklin, with upper/lower case. It's a must for CP/M^{**} or Pascal. Comes with or without the Soft Video Switch, which lets you enable or disable the 80 columns from your keyboard. VideoTerm w/switch. \$234.88 VideoTerm w/switch.... \$234.88 VideoTerm w/out switch... \$204.88

UltraTerm

VIDEX

The UltraTerm 80-column card gives you up to 160 columns as well as an 80-column display on the Apple/Franklin, with upper/lower

case. It's great for spreadsheets. word processing, or any application where 80 columns isn't enough. New video enhancements make it an exceptional package. UltraTerm \$304.88

VIDEX

Enhancer II

Apple keyboard enhancer: typeahead buffer, repeat, shift/cap lock, programmable keys, full ASCII (upper/lower case). Enhancer II \$109.88

QUADRAM

eRAM eRAM Board \$119.88

RANA SYSTEMS

Elite-1

The Elite-1's are single-sided, with 163K storage, 84ms access time & 13 or 16 sectoring. You also get an Enhancer Disk free, which lets you access 5 extra tracks. The **Con-troller Card** can run four drives— Apples, Rana's or whatever—in any combination. The Elite-2's are double-sided drives, Elite-3's are 80 track drives. Elite-1 \$289.88 Elite-2 \$474.88 \$614.88 Elite-3



\$104.88

Controller

Call (603) 881-9857 for specifications and quotes on the Ace 1000 and the Ace 1200 OMS.



No Hidden Charges:

We pay UPS ground shipping on all our orders, and we never charge extra for credit cards. We accept CODs & add a \$10 fee per order. We have a \$50 minimum order. Personal checks are cleared in 3 weeks.

All our equipment is shipped with full manufacturer's warranty. We sell only what we're authorized to sell to insure full warranty support. We're authorized for warranty work on printers, and we offer extended warranty plans for most printers.

Sorry, we cannot accept open POs or extend credit/terms at these prices without prior approval. APO and foreign orders are not accepted. We prepared this ad in October & prices do change, so call to verify them

Our Computer Showroom located in Amherst, New Hampshire, is now open.



by Randy Hyde

Control Structures: Review and New

So far I've discussed five control structures in SPEED/ASM: the JMP instruction (unconditional goto), the JSR instruction (jump to subroutine), the SPEED/ASM IFx and IFx0 routines, the FOR/FOR0 loop and the 6502 branch instructions. SPEED/ ASM supports several additional control structures, many of them ex-

tremely powerful and easy to use. Included in this set of routines are ONX-GOTO, CASE, CASEI, INSET, and NOTINSET.

A Quick Review of SPEED/ASM Control Structures

Before describing the new control structures, a quick review of the con-

Listing. Demonstration SPEED/ASM program using routines ONXGOTO, CASE, CASEI, INSET and NOTINSET. These control structures will construct flexible menu programs.

0003 44 FORZPG epz FORYSAV+1	Listing continued.
0002 43 FORYSAV epz FORXSAV+1	
0001 42 FORXSAV epz FORASAV+1	
0000 41 FORASAV epz 0	
0800 40 ;	
0800 39 ;	
0800 38 ;	
0800 37 ;	
0800 36 ; programmer.	
0800 35 ; shouldn't be used by the SP	EED/ASM
0800 34 ; by the SPEED/ASM package an	
0800 33 ; The following variables are	
0800 32 ;	
0800 31 ; GENERAL PURPOSE EQUATES	
0800 30 ;	
0800 29 ;	
0800 28 ;	
0800 27 ;	
0800 26 ;	
0800 25 ;	
0800 24 ;	
0800 23 ;	
0800 22 **********************	****
0800 21 *	*
0800 20 * SPEED/ASM Equates	*
0800 19 *	*
0800 18 *****************************	****
0800 17 ;	
0800 16 ;	
0800 15 ;	
0800 14 ;	
0800 13 *****************************	****
0800 12 *	*
0800 11 * 7/22/83	*
0800 10 * Written on LISA v2.6	*
0800 9 * Written by Randall Hyde	*
0800 8 *	*
0800 7 * Speed/asm sample program #	
0800 6 *	*

0800 4 ;	
0800 2 ; 0800 3 ;	
	e pym #o
0800 1 ttl "Speed/asm Sampl	e rom #8"

trol routines I've presented thus far may help tie up any loose ends.

• The JMP instruction is actually a 6502 instruction. It is almost identical to the GOTO statement in Basic—it transfers control to a new statement which doesn't necessarily follow the JMP. The syntax for the JMP instruction is:

JMP <label>

where <|abel> is a valid statement label in your SPEED/ASM program. • The JSR instruction is used to call a 6502 or SPEED/ASM subroutine. The RTS instruction is used to return from a user subroutine. The JSR/RTS combination is used identically to the GOSUB/RETURN statements in Basic (except, of course, you specify a statement label instead of a line number). The syntax for the JSR statement is:

JSR <label>

where <label> is the name of the user subroutine you wish to call. All user subroutines should be terminated with the RTS instruction. The RTS instruction does not allow any operands; its syntax is:

RTS

The JSR instruction also is used to call routines in the SPEED/ASM package, since all SPEED/ASM routines are nothing more than 6502 subroutines.

• The SPEED/ASM IFx/IFx0 routines come in two flavors (actually three, but I've only discussed two versions so far): the IFI/IF10 routines and the IFS/IFS0 routines. The IFI/IF10 routines are used to compare two integer values. IFI compares two in-

Randy Hyde is proprietor of Lazerware, creators of SPEED/ASM and LISA. Address correspondence to him at 925 Lorna St., Corona, CA 91720.

UNLEASH THE POWER

Having been in the microcomputing industry for 10 years, V R Data Corporation has earned its reputation for microcomputing excellence. For over a year we have been making solid deliveries of the PANTHER establishing ourselves as THE SOURCE for proven, premium quality Winchester Disk Subsystems. The PANTHER satisfies the most demanding mass storage needs with capacities of up to 30 megabytes or more. Utilizing 5 ¼" Winchester disk drive technology, and microprocessor based error


Utilizing 5 ¼" Winchester disk drive technology, and microprocessor based error correcting controller boards, the PANTHER continues to be the #1 choice of discerning professionals. Available with one or two drives in one enclosure, the PANTHER can support many combinations of fixed and removable drives.

Now V R Data Corporation proudly introduces the newest member in the Panther family of Winchester Disk Drives, the "CUB". The CUB is a sub-mini Winchester Disk Subsystem, representing the latest in innovative technologies. With advances such as 100mm thin film plated media with embedded digital servo, and switch mode power, the CUB placed V R Data well out ahead of the pack. Available in single (master) and dual (master/slave) drive configurations, the CUB provides the user with capacities up to 10 megabytes of fixed or removable storage media.

The CUB's sleek low profile design totally eliminates that overcrowded work area problem and adds a professional appearance to your system. The CUB removable media drives are ideal for 5 megabyte on-line storage as well as 5 megabyte backup for your fixed media drives. Adapter modules are available for the most popular microcomputers. The PANTHER family of drives are available at quality Computer Stores everywhere. If your dealer does not yet carry PANTHER Drives from V R Data, tell them the future has arrived.

Listing continued.		teger variables and IFI0 compares ar integer variable to an integer con-
0005	45 DESTADR epz FORZPG+2	stant. The IFS/IFS0 routines compare
0007	46 PTRADR epz DESTADR+2	
0009	47 ISIMMED epz PTRADR+2	two SPEED/ASM strings. IFS com-
A000	48 OP epz ISIMMED+1	pares two string variables and IFS
000C	49 MAXLEN epz OP+2	compares a string variable to a string
000D	50 VALUE epz MAXLEN+1	
000F	51 DIGIT epz VALUE+2	constant. The syntax for the IFx rou
0010	52 LEADO epz DIGIT+1	tines is:
0011	53 JMPADR epz LEAD0+1	
0013	54 COUNT epz JMPADR+2	JSR IFI
0014	55 GOTIN epz COUNT+1	ADR <ivarl>,<op>,<ivar2></ivar2></op></ivarl>
0015	56 LINEINDX epz GOTIN+1	
0016	57 SIGN epz LINEINDX+1 58 ACL epz SIGN+1	and
0017 0018	58 ACL epz SIGN+1 59 ACH epz ACL+1	JSR IFS
0019	60 XINDL epz ACH+1	ADR <svar1>,<op>,<svar2></svar2></op></svar1>
OOLA	61 XINDH epz XINDL+1	
001B	62 AUXL epz XTNDH+1	where <ivarl> and <ivar2> are th</ivar2></ivarl>
001C	63 AUXH epz AUXL+1	names of properly defined SPEED
0800	64 ;	
0033	65 PROMPT epz \$33	ASM integer variables and <svarl< td=""></svarl<>
004E	66 RNDL epz \$4E	and <svar2> are the names o</svar2>
004F	67 RNDH epz \$4F	SPEED/ASM string variables. <op> i</op>
0100	68 STACK equ \$100	SI EED/ASIVI Suring Variabics. <op></op>
0200	69 INPUT equ \$200	
0800	70 ;	<u>e</u>
0800	71 ;	
0800	72 ;	"IFS compares two string
0800	73 ; 74 ;	"IFS compares two string
0800 0800		variables and IFS0
0800	75 ; 76 ;	variables and 11.50
0800	77 *******	compares a string variable
0800	78 * CONSTANTS *	compares a string variable
0800	79 ********	to a string constant."
0800	80 ;	to a string constant.
0800	81 ;	
0800	82 ;	
0800	83 ; The following symbols are constants	
0800	84 ; for the values "FALSE", "TRUE", and	any of the SPEED/ASM logica
0800	85 ; Carriage Return (respectively).	
0800	86 ;	operators:
0800	87 ; These symbols should only appear	EQ
0800	88 ; as immediate operands to a 6502 89 ; instruction or in the operand field	
0800	89 ; instruction or in the operand field 90 ; of a pseudo-opcode like BYT.	NE
0800	91 ;	LE
0800	92 ;	GE
0800	93 ;	LT
0800	94 ;	GT
0800	95 ;	
0000	96 FALSE equ 0	as defined in the SPEED/ASM
0001	97 TRUE equ l	equates file.
008D	98 CR equ \$8D	The IFx0 routines compare a vari
0087	99 BELL equ \$87	
0800	100 ;	able to a constant; the syntax fo
0800	101 ;	these two instructions is:
0800	102 ;	ICD IETO
0800	103 ;	JSR IFI0
0800	104 ;	ADR <ivar>,<op>,<iconst></iconst></op></ivar>
0800	105 ; 106 ; "IF" STATEMENT EQUATES	and
0800		JSR IFS0
0800	107 ; 108 : The following symbols should only	
0800 0800	108 ; The following symbols should only	
0800 0800 0800	108 ; The following symbols should only 109 ; be used in the ADR pseudo-opcode	ADR <svar>,<op></op></svar>
0800 0800 0800 0800	<pre>108 ; The following symbols should only 109 ; be used in the ADR pseudo-opcode 110 ; following a call to the SPEED/ASM</pre>	
0800 0800 0800 0800 0800 0800	<pre>108 ; The following symbols should only 109 ; be used in the ADR pseudo-opcode 110 ; following a call to the SPEED/ASM 111 ; IFx routines.</pre>	ADR <svar>,<op> BYT "string constant",0</op></svar>
0800 0800 0800 0800 0800 0800 0800	<pre>108 ; The following symbols should only 109 ; be used in the ADR pseudo-opcode 110 ; following a call to the SPEED/ASM 111 ; IFx routines. 112 ;</pre>	ADR <svar>,<op> BYT "string constant",0 where <iconst> is an integer constant</iconst></op></svar>
0800 0800 0800 0800 0800 0800	<pre>108 ; The following symbols should only 109 ; be used in the ADR pseudo-opcode 110 ; following a call to the SPEED/ASM 111 ; IFx routines. 112 ; 113 ; 114 ;</pre>	ADR <svar>,<op> BYT "string constant",0 where <iconst> is an integer constant and "string constant" is a zero terma</iconst></op></svar>
0800 0800 0800 0800 0800 0800 0800 080	<pre>108 ; The following symbols should only 109 ; be used in the ADR pseudo-opcode 110 ; following a call to the SPEED/ASM 111 ; IFx routines. 112 ; 113 ; 114 ; 115 EO equ "="</pre>	ADR <svar>,<op> BYT "string constant",0 where <iconst> is an integer constant</iconst></op></svar>
0800 0800 0800 0800 0800 0800 0800 080	<pre>108 ; The following symbols should only 109 ; be used in the ADR pseudo-opcode 110 ; following a call to the SPEED/ASM 111 ; IFx routines. 112 ; 113 ; 114 ; 115 EQ equ "=" 116 NE equ "#"</pre>	ADR <svar>,<op> BYT "string constant",0 where <iconst> is an integer constant and "string constant" is a zero termin nated character string.</iconst></op></svar>
0800 0800 0800 0800 0800 0800 0800 080	<pre>108 ; The following symbols should only 109 ; be used in the ADR pseudo-opcode 110 ; following a call to the SPEED/ASM 111 ; IFx routines. 112 ; 113 ; 114 ; 115 EQ equ "=" 116 NE equ "#" 117 GT equ ">"</pre>	ADR <svar>,<op> BYT "string constant",0 where <iconst> is an integer constant and "string constant" is a zero termin nated character string. Immediately after the call to one o</iconst></op></svar>
0800 0800 0800 0800 0800 0800 0800 080	<pre>108 ; The following symbols should only 109 ; be used in the ADR pseudo-opcode 110 ; following a call to the SPEED/ASM 111 ; IFx routines. 112 ; 113 ; 114 ; 115 EQ equ "=" 116 NE equ "#" 117 GT equ ">" 118 LT equ "<"</pre>	ADR <svar>,<op> BYT "string constant",0 where <iconst> is an integer constant and "string constant" is a zero termi nated character string. Immediately after the call to one of the IFx/IFx0 routines you should us</iconst></op></svar>
0800 0800 0800 0800 0800 0800 0800 080	<pre>108 ; The following symbols should only 109 ; be used in the ADR pseudo-opcode 110 ; following a call to the SPEED/ASM 111 ; IFx routines. 112 ; 113 ; 114 ; 115 EQ equ "=" 116 NE equ "#" 117 GT equ ">" 118 LT equ "<" 119 GE equ ">" "="*256</pre>	ADR <svar>,<op> BYT "string constant",0 where <iconst> is an integer constant and "string constant" is a zero termin nated character string. Immediately after the call to one of</iconst></op></svar>
0800 0800 0800 0800 0800 0800 0800 080	<pre>108 ; The following symbols should only 109 ; be used in the ADR pseudo-opcode 110 ; following a call to the SPEED/ASM 111 ; IFx routines. 112 ; 113 ; 114 ; 115 EQ equ "=" 116 NE equ "#" 117 GT equ ">" 118 LT equ "<"</pre>	ADR <svar>,<op> BYT "string constant",0 where <iconst> is an integer constant and "string constant" is a zero termin nated character string. Immediately after the call to one of the IFx/IFx0 routines you should us</iconst></op></svar>

ii



To err is human. To forgive is SAVVY.®

With SAVVY you can misspell, mistype or rephrase and still command your computer.

If you're tired of inflexible personal software, it's time to get SAVVY.

SAVVY teaches your computer to adapt to you. It's part hardware, part software and part remarkable. It lets your computer see things as you see them. Do things the way you like to do them. It even allows for those unavoidable entry errors that we all sometimes make.

What's the secret? SAVVY can recognize patterns (other software products can only recognize exact duplicates) and you can teach it to recognize your language. That means it will carry out your commands instead of flashing "error" messages.

Whether you want SAVVY to teach yourself programming, to run your business applications or to

develop drills for students, there's a version of SAVVY to suit your needs and your budget. It's a database system, file manager, natural language programmer and an operating system, all in one. SAVVY operates on Apple II Plus[®] and IIe[®] computers as well as Apple-compatibles.

Call 800-551-5199 to arrange for a demonstration at your local dealer.

A product of

TECHNOLOGIES CORPORATION

SAVVY is a product of Excalibur Technologies Corporation, 800 Rio Grande Boulevard N.W., Mercado 21, Albuquerque, New Mexico 87104.



SAVVY is a registered trademark of Excalibur Technologies Corp. Apple II Plus & IIe are registered trademarks of Apple Computer Inc.

Circle 126 on Reader Service card.

-The	Assembl	u Advan	tage-
	1 ROGOLLEUR	y z zez v ezzz	Luge

Listing continued.				
0800	121	;		
0800	122	;		
0800	123	;		
0800	124	;		
0800	125	;		
0800	126	;		
0800	127	;		
0800	128	******	**********	** .
0800	129	* SPEED/	ASM ENTRY POINTS	*
0800	130	******	*****	**
0800	131	;		
0800	132	;		
0800	133	;		
0800	134	;		
0800	135	; NOTE:	THE EQUATE OF PUT	IC MUST
0800	136	; BE CHA	NGED IF YOU RELOO	CATE
0800	137	; SPEED/	ASM TO SOME LOCA	TION
0800	138	; OTHER	THAN \$7800	
0800	139	;		
0800	140	;		
0800	141	;		
7800	142	FUTC	equ \$7800	
7803	143	GETC	equ PUTC+3	
7806	144	SAGL	equ GETC+3	FOR USE BY S/A ONLY- SEE DOC.
7809	145	SAPC	equ SAGL+3	
780C	146	HOME	equ SAPC+3	HOME AND CLEAR
780F	147	READLN	equ HOME+3	
7812	148	INIT	equ READLN+3	
7815	149	FOR	equ INIT+3	
7818	150	FORO	equ FOR+3	
781B	151	NEXT	equ FOR0+3	
781E	152	IFI	equ NEXT+3	
7821	153	IFI0	equ IFI+3	
7824	154	IFS	equ IFI0+3	
7827	155	IFS0	equ IFS+3	
782A	156	MOVE	equ IFS0+3	
782D	157	LOAD	equ MOVE+3	Tistingtimed
			1999 - 1997 1998 199	Listing continued.

The SPEED/ASM FOR/FOR0 instructions emulate the Basic loops of the same name. The syntax for the FOR0 loop is:

JSR FOR0 ADR <Ivar>,<start>,<end>

•


JSR NEXT

where <Ivar> is the name of a SPEED/ASM integer variable and <start> and <end> are integer constants. This emulates Basic statements of the form:

FOR I = 1 TO 10

The SPEED/ASM FOR loop handles the case where integer variables are required for the starting, ending or stepsize variables. The syntax for the FOR loop is:

JSR FOR



	7830	158	MOVS	equ LOAD+3	
	7833	159	LDSTR	equ MOVS+3	
	7836	160	PRINT	equ LDSIR+3	
	7839	161	PRISTR	equ PRINT+3	
	783C	162		equ PRISTR+3	<i></i>
ADR <ivar>,<vstrt>,<vend>,<vstep></vstep></vend></vstrt></ivar>	783F	163	RDSTR	equ PRTINT+3	
Then (Ival), (val), (val), (val)	7842	164	RDINT	equ RDSIR+3	
	7845	165	ONXGOTO	equ RDINI43	
•	7848	166	CASE	equ ONXGOTO+3	
	784B	167	CASEI	equ CASE+3	
ISR NEXT	784E	168		equ CASEI+3	
	7851	169	NOTINSET		
where <ivar>, <vstrt>, <vend>, and</vend></vstrt></ivar>	7854	170	ABS	equ NOTINSET+3	
<vstep> all are SPEED/ASM integer</vstep>	7857	171	NEG	equ ABS+3	
variable names.	785A 785D	172 173	MUL DIV	equ NEG+3	
	7860	173	MOD	equ MUL+3	
To compare two single byte values	7863	175	RND	equ DIV+3 equ MOD+3	
pure 6502 code is used. The 6502 CMP	7866	176	SUBSTR	equ RND+3	
instruction, along with the various	7869	177	INDEX	equ SUBSIR+3	
	786C	178	LENGTH	equ INDEX+3	
branch instructions, lets you compare	786F	179	CONCAT	equ LENGIH+3	
a value in memory to the value in	7872	180	GEIWZPG	equ CONCAT+3	USED BY SPEED/ASM
the accumulator. After the instruc-	7875	181	RDFP	equ GEIWZPG+3	
	7878	182	PRTE	equ RDFP+3	
tion CMP <operand> where <operand> is</operand></operand>	787B	183	PRTF	equ PRTE+3	
any of:	787E	184	FADD	equ PRTF+3	
	7881	185	FSUB	equ FADD+3	
<ivar></ivar>	7884 7887	186	FMUL	equ FSUB+3	
# <ivar></ivar>	7887 788A	187 188	FDIV FLT	equ FMUL+3	
/ <ivar></ivar>	788D	188	FLT	equ FDIV+3	
<ivar>,X</ivar>	7890	190	FNEG	equ FLT+3 equ FIX+3	
<ivar>,Y</ivar>	7893		FADDIN	equ FNEG+3	
	7896		FSUBIN	equ FADDIN+3	
(ZPG,X)	7899	193	FTIMES	equ FSUBTN+3	
(ZPG),Y	789C	194	FINIO	equ FTIMES+3	constant of the sec
the 6502 branch instructions can be				-1	Listing continued

CRAM MORE RAM WITH THE BUFFER BOX II AND III.

Microtek, the world's first and largest supplier of SLOTWARETM products can now help you cram more data into your RAM. Introducing the new BUFFER BOX seriesthe first and only Printer Storage device which gives you the features you need ... not the features a manufacturer thinks you need. The BUFFER BOX II is a universal parallel L'0 device, and the BUFFER BOX III is a universal serial I/O device capable of interfacing to all major computers, printers and modems. Many BUFFER BOXES look the same, but at Microtek we've put our engineers to work overtime developing techniques to increase your data storage capacity without paying for extra, costly RAM.

And here's what else they came up with:

- Up to 1 Megabyte virtual storage capacity! • Optional parallel to serial/serial to parallel
- conversion! Thermometer-style "In Use" storage display!
- Count n' Copy function up to 255 copies!
- Locates a RAM failure location EXACTLY!
- Bypass or FIFO operation!
- Manual, Remote, and Auto Pause!
- Reset/Erase/Auto RAM Test!
- Continuous/single sheet paper feed modes!
 Data, Text, and Graphics Compression!

Now we could go through a mountain of other goodies that make the BUFFER BOX series the best on the market. There are visual displays showing useful information like RAM Test, Failed RAM, location I.D., Pause LED, Data Storage "In Use" and more, more, but this would literally go on for hours.

To be fair to yourself, investigate the Microtek BUFFER BOX series at your nearest dealer before you make a decision on your purchase.

After all, we don't want you to put your foot in it!

Ask for the Microtek Menu at your local computer dealer. It's FREE!



Circle 329 on Reader Service card.



IT'S A PLOT!

CALCU-PLOT™ is an equation solver, a data plotter, an important new mathematical tool.

CALCU-PLOT™ is a package of powerful mathematical utilities. The program solves equations exactly, and plots your graph on the screen.

CALCU-PLOT™ can plot empirical data, an equation, its integral or its derivative.

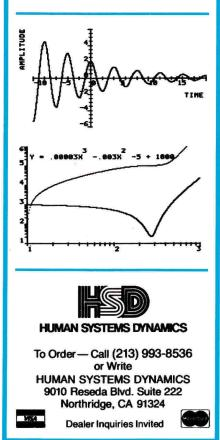
Use **CALCU-PLOT** as a problem solver in business, finance, engineering or science.

Use **CALCU-PLOT** as a teaching aid in trigonometry, calculus, engineering, or statistics. Just enter the equation, choose the coordinates, set the coordinate limits, enter constants and graph titles.

CALCU-PLOT™ is the professional equation solver from Human Systems Dynamics, publishers of The Statistics Series. Like the other programs in The Series, CALCU-PLOT easily performs sophisticated work for professionals at an affordable price.

\$150.00

Apple II or IIe, 48K, 1 or 2 Disk Drives, 3.3 DOS, ROM Applesoft.



Denne, Noto Villi Vici						
Listing continued.						
789F	1 9 5	IFF	equ I	TINIO+3		
78A2	196		equ]			
0800	197	;				
0800 0800		1				-
0800	199 200	;				
0800	201	;				
0080	202			*******		
0800	203	******	*****	**********	****	
0800	204	; . Comple	-			
0800 0800	205 206	; Sample	progr	am #8 begins he	Le.	
0800	200	;				
0800 20 12 78	208	START	jsr 1	NIT	Always;	do first
0803	209	;		~~~~	0.000	
0803 20 0C 78 0806 20 36 78	210 211	MENULOOP				
0809 D3 F0 E5	212		jsr I	'Speed/asm Sampl	Progra	m #8"-CR
080C E5 E4 AF			270	opecco dan compr	c rrogra	
080F E1 F3 ED						
0812 A0 D3 E1						
0815 ED FO EC 0818 E5 A0 DO						
0818 F2 EF E7						
081E F2 E1 ED						
0821 AD A3 B8						
0824 8D	010					r
0825 8D C5 F8 0828 E1 ED F0	213		byt (R, "Examples of	various"	
0828 EC E5 F3						
082E A0 EF E6						
0831 A0 F6 E1						
0834 F2 E9 EF						
0837 F5 F3 0839 A0 ED E5	214		but !	monu programi		
083C EE F5 A0	614		DYC .	menu programmi	ing fulk	3I
083F F0 F2 EF						
0842 E7 F2 E1						
0845 ED ED E9 0848 8D						
084B F3 F4 F9	215		byt '	styles.",CR		
084E EC E5 F3	(1998) - C			• · · ·		
0851 AE 8D				-		
0853 8D 0854 D3 E5 EC	216 217		byt C		- C R	
0857 E5 E3 F4	611		Dyc .	Select one:",CR		
085A AO EF EE						
085D E5 BA 8D						
0860 8D	21.0		hart "	A) Charaisht -		ortion" (P
0861 A0 A0 C1 0864 A9 A0 D3	218		byt .	' A) Straight m	enu sete	
0867 F4 F2 E1						
086A E9 E7 E8						
086D F4 A0 ED 0870 E5 EE F5						
0870 ES EE FS 0873 AO F3 ES						
0876 EC E5 E3						
0879 F4 E9 EF						
087C EE 8D	0.7.5				· · ·	
087E A0 A0 C2	219		byt '	' B) Select val	ues in a	set",CR
0881 A9 A0 D3 0884 E5 EC E5						<i>t</i> :
0887 E3 F4 A0						
088A F6 E1 EC						-
088D F5 E5 F3						
0890 AO E9 EE 0893 AO E1 AO						
0896 F3 E5 F4						
0899 8D					2	
089A A0 A0 C3	220		byt '	C) Checking f	or value	s"
089D A9 A0 C3 08A0 E8 E5 E3						
08A3 EB E9 EE						
,08A6 E7 A0 E6						2
0849 EF F2 A0						
08AC F6 E1 EC						
08AF F5 E5 F3 08B2 A0 EE EF	221		byt '	" not in a set",	CR	
0885 F4 A0 E9	and all		JU	not in a set y	~~,	
08B8 EE A0 EL						
OSBB AO F3 E5						
08BE F4 8D 08C0 8D	222		byt (CIR.		
08C1 C3 E8 EF	223			Choice? :",0		
08C4 E9 E3 E5				(A. 1997)		Listing continued.

used to determine how the variables compare. The applicable instructions are:

• BEQ—Branch if the accumulator equals the operand of CMP.

• BNE—Branch if the acc does not equal the operand of CMP.

• BLT—Branch if the acc is less than the operand of CMP.

• BGE—Branch if the acc is greater than or equal to the operand of the CMP instruction.

The CSP Instruction

The CSP instruction (Call SPEED/ ASM Procedure) is a new pseudoopcode/6502 instruction added to LISA's repertoire specifically for use by SPEED/ASM programmers. CSP combines LISA's JSR and .DA statements. This instruction may help make writing SPEED/ASM programs much easier.

The syntax for the CSP instruction is:

CSP <adrs> {<.da expressions>}

which is identical to the statements:


JRS <adrs>

.DA <.da expressions>

There are four different types of <.da expressions>: a full address, a string expression, a high order byte value, and a low order byte value.

Any time an address expression appears in the operand field of a .DA statement (or in the <.da expression> portion of the CSP statement) two bytes of object code are generated. If a string appears in the operand field of a .DA or CSP instruction, then a single byte of object code is emitted for each character in the string. For our purposes you should enclose the string with quotation marks. If an address expression is immediately preceded by a pound sign (#), then only one byte of object code is output; its value will be the low order byte of the specified address expression. If an address expression is prefaced with a slash (/), then the high order byte of the address expression's value is output.

With the CSP instruction you can type many SPEED/ASM statements on a single line. Some examples of the CSP statement in operation include: hard ware



he sky's the limit with Franklin hardware. Because as our product line continues to grow, so can your ACE 1000 personal computer.

We still feature exceptional Franklin standards. Like true upper and lowercase characters, typewriter-style keyboard, 12key numeric pad, and VisiCalc[®] keys. There's also color graphics capabilities. And 64K of RAM. Above all, Franklin ACE[™] computers are hardware and software compatible with Apple[®]II the largest microcomputer peripherals and software market in the world.

Now Franklin's peripheral boards can expand the capabilities of the ACE 1000 even more. By providing serial and parallel

interfaces and a full 80-column display. There's even a card that allows you to run CP/M programs as well. So, experience another realm of computing. With ACE computers and accessories.

Franklin ACE is a trademark of Franklin Computer Corp. VisiCalc is a registered trademark of Visi Corp. Apple is a registered trademark of Apple Computer Inc.



2128 Route 38 Cherry Hill, NJ 08002 Telephone: 609-482-5900 Telex: 837-385

Circle 278 on Reader Service card.



Only Titan's Neptune[™] provides Apple IIe users with an 80-column video display and up to 192K memory all in just one slot.

Now, Titan's exclusive Neptune extended 80-column card gives you increased video display and up to 192K memory using just one slot in your Apple IIe. Designed expressly for the auxiliary slot of the IIe, the Neptune is available with 64K, 128K or 192K of RAM memory. The RAM memory can be

utilized as a solid state RAM disk. Additionally, Titan's VC-EXPAND/ 80[™] software supplied with each Neptune expands VisiCalc[®] up to 220K of workspace memory and provides many other VisiCalc enhancements. DOS, PASCAL and CP/M[®] PSEUDO-DISK[™] patches and a DOS relocation program are also included with each Neptune card.

Let us help you expand your Apple's productivity. For information on the Neptune and other Titan microcomputer products, see your computer dealer or contact: Titan Technologies, Inc., P.O. Box 8050, Ann Arbor, MI 48107; Telephone (313) 973-8422.

Sales and Marketing by The MARKETING RESOURCE GROUP, Costa Mesa, CA.



Apple is a registered trademark of Apple Computer, Inc. VisiCalc is a registered trademark of VisiCorp, Inc. CP/M is a registered trademark of Digital Research, Inc. VC-EXPAND software is written by Micro Solutions, Inc. Neptune and PSEUDO-DISK are trademarks of Titan Technologies, Inc.

Listing continued.		
08C7 BF A0 BA		
08CA 00 08CB	224	;
0803	225	;
08CB	226	; Read a character, if it is lower
08CB	227	; case convert it to upper case,
08CB 08CB	228 229	; then jump to the appropriate routine.
08CB 20 03 78	230	, jsr GETC
08CE C9 E1	231	cmp #"a" ;See if lower case
08D0 90 02	232	blt >0 and #\$DF ;Converts it to upper
08D2 29 DF 08D4	233 234	and #\$DF ;Converts it to upper
08D4 20 48 78	235	0 csp CASE, #NUMCASO/3
08D7 03	00.0	
08D8 C1 0B 09 08DB C2 54 0A	236 237	CASESO .da "A", STDMENU .da "B", SETSELCT
08DE C3 5E 0B	238	.da "C", NOTSTEXP
08E1	239	;
0009	240 241	NUMCASO = *-CASESO
08E1 08E1	241	;
08E1	243	,
08E1	244	; An invalid value was entered at
08E1 08E1	245 246	; this point.
08E1 20 36 78	247	csp PRINT
08E4 8D 8D 87	248	byt CR, CR, BELL, BELL
08E7 87	240	byt "Invalid entry, press return",CR,0
08E8 C9 EE F6 08EB E1 EC E9	249	byt invaria energy press recard parts
08EE E4 A0 E5		
08F1 EE F4 F2		
08F4 F9 AC A0		
08F7 F0 F2 E5 08FA F3 F3 A0		
08FD F2 E5 F4		
0900 F5 F2 EE		
0903 8D 00	250	
0905 0905 20 0F 78	250 251	jsr READLN
0908 4C 03 08	252	jmp MENULOOP
0 9 0B	253	
090B	254 255	
090B 090B	255	; ******
090B	257	;
090B	258	;
090B 090B	259 260	; A standard menu selection is ; demonstrated here. Actually,
090B	261	; the main menu is identical to
090B	262	; this type of code.
090B	263	; STDMENU jsr HOME
090B 20 0C 78 090E 20 36 78	264 265	CSP PRINT
0911 8D 8D	266	byt CR,CR
0913 D3 F4 E1	267	byt "Standard Menu Selection",CR,CR
0916 EE E4 E1 0919 F2 E4 A0		
091C 8D		
092C A0 A0 B0	268	byt " 0: print 0",CR
092F BA A0 F0		
0932 F2 E9 EE 0935 F4 A0 B0		
0938 8D		
0939 AO AO BL	269	byt " 1: print 1",CR
093C BA A0 F0		
093F F2 E9 EE 0942 F4 A0 B1		
0945 8D		
0946 A0 A0 B2	270	byt " 2: print 2",CR
0949 BA AO FO		
094C F2 E9 EE 094F F4 A0 B2		
0952 8D		
0953 A0 B5 B5	271	byt " 55: print 55",CR,CR
0956 BA AO FO 0959 F2 E9 EE		
095C F4 A0 B5		
095F B5 8D 8D		
0962 C3 E8 EF	272	byt "Choice? :",0
0965 E9 E3 E5 0968 BF A0 BA		
096B 00		
096C	273	; Listing continued.

CSP PRINT, "Printing strings with CSP", #0 CSP IFI,I,LE,J CSP IFS0,STRNG,EQ, "STRING COM-PARE", #0 CSP FOR0,I,1,100 CSP FOR,I,STRT,END,STEP CSP PRTINT,I

Due to its convenience I will use CSP in many of the examples that follow.

The ONXGOTO Subroutine

The first new SPEED/ASM control routine I will discuss is the ONXGOTO routine. The ONXGOTO routine transfers control to a new statement depending upon the value in the X registers. The syntax for the ONXGOTO instruction is:

JSR ONXGOTO

ADR <numentries>

ADR <label0>,<label1>,...,<labeln>


where <numentries> is the number of labels that follow the <numentries> value and <label1>..<labeln> are labels within your SPEED/ASM program. If the X register contains zero, control is transferred to <label0>. If the X register contains one, ONXGOTO will jump to location <label1>, etc. If the X register contains a value greater than <numentries>, then program execution continues with the 6502 statement immediately following the <labeln> entry. Warning! It is critical that the <numentries> value exactly represents the number of addresses that follow. If <numentries> is too small and the ONXGOTO routine falls through, the 6502 will attempt to execute one of the trailing addresses as valid 6502 code. This usually will cause the program to bomb. One way to guarantee that the <numentries> value is always correct is to use a call to ONXGOTO of the form:

JSR ONXGOTO ADR ENTRY0/2 TABLE0 ADR ADRS1,ADRS2,...,ADRSn

ENTRYO EQU +-TABLEO

The "*" operator in the operand field says "give me the current program address." By subtracting the address of the jump table's first entry from the address of the first byte after the address table, this equate calculates the number of bytes in the table.





here's just no end to the software available for Franklin ACE[™] computers. Start with Franklin's own word processing and spreadsheet analysis programs. ACEWriter II and ACECalc. Sophisticated, yet easy to learn and use.

ACEWriter II was designed to take advantage of the typewriter-style keyboard of the Franklin ACE computers. And ACE-Calc, with a full 80-column display of variable column widths, lets you arrange data in a format that's manageable and easy to read, without squeezing or wasting space. ACECalc also allows you to create "invisible" fields. And to protect other fields from being accidentally changed.

And when you need more than word processing and

spreadsheet analysis, you can choose from 16,000 more software programs, including accounting, payroll, inventory and purchasing. Even games. Because Franklin ACE computers are compatible with software written for the Apple[®] II.

Franklin ACE is a trademark of Franklin Computer Corp. VisiCalc is a registered trademark of Visi Corp. Apple is a registered trademark of Apple Computer Inc. FRANKLIN Better than ever.

2128 Route 38 Cherry Hill, NJ 08002 Telephone: 609-482-5900 Telex: 837-385



con	tinu	ed.					
96F	20 DC		78	274		csp	RDINT, SELCTVAR
974	20 04	00		275 276	;	csp	CASEI, NUMCS1/4, SELCTVAR
978	0B 00 09		Æ	277	CASES1	adr	0,ZERO
97C	01 09	00	C7	278		adr	1,ONE
980	02	00	DD	279		adr	2,100
984	37 09	00	F3	280		adr	55,FIFTYFIV
988 910 988 988 988 988				281 282 283 284 285 286	; ; ; If the ; then th		*-CASES1 gram gets to this point we entered an invalid
98B 98E 991 994 997		87 EE EC A0 F4	8D F6 E9 E5 F2	287 288 289 290 291	; value. ;	byt	PRINT BELL,BELL,CR "Invalid entry, press return",CR,0
990 9A0 9A3 9A6 9A9 9A8 9A8 9A8 9A8	F0 F3 F2 F5 8D 4C	F2 F3 E5 F2 00	E5 A0 F4 EE	292 294 295 296	; ******** ;		STOMENU
9B1 9B4 9B7	20 8D F5 F2 F3	D9 A0 E5	EF FO F3	297 298 299 300	; the use	er pr	transferred here if ressed 0. PRINT,#CR,"You pressed zero",#CR,#O
BD CO CO CO CO CO CO CO CO CO CO	A0 F2	FA EF	E5 8D	307	; ; ; ; Control ; the use	. is	QUITSID transferred here if essed 1.
	20			308 309	; ONE	csp	PRINT, #CR, "You entered 1", #CR, #0
) (D) (D) (D) (D) (D) (D) (D) (D) (D) (D	8D F5 EE F2 A0 00	A0 F4 E5	E5 E5 E4				
	4C	OF	0A	310 311 312 313 314 315 316	; ; ; ******** ; Control ; the use	is	QUITSTD transferred here if essed 2.
	20 8D			317 318	;		PRINT, #CR, "You entered 2", #CR, #0
)E3				319 320 321 322 323 324 325		is	QUITSTD transferred here if essed 55.
)F3	20 8D	36	78	326 327	;	_	PRINT, #CR Listing continued.

Since we're interested in the number of entries, not the number of bytes in the table, you must divide the ENTRYO label by two (since there are two bytes per table entry) to compute the proper value.

Using this method for specifying the number of entries in the ONX-GOTO routine lets you modify the number of entries in the address table and automatically update the <numentries> value. If you don't use this method, adding or deleting an entry from the address table forces you to increment or decrement the <numentries> to make up for the change. If you don't, disaster may strike the next time you run the program. Since it is so easy to forget to update the <numentries> value when modifying the address table, using the equate to automatically calculate the number of entries in the table is a smart thing to do.

The CASE Statement

SPEED/ASM supports a control structure very similar to the CASE statement found in high level languages like Pascal and "C". Two versions of the SPEED/ASM CASE statement are provided: CASE and CASE1. CASE is a single byte CASE statement; it compares the value in the 6502 accumulator against several values and branches if the accumulator equals one of those values. CASEI compares the contents of a SPEED/ASM integer variable to one of several integer values and branches if a match is made.

The format for the CASE statement is:

- CSP CASE,#<numentries>
- .DA #<valuel>,<adrsl> .DA #<value2>,<adrs2>
- .DA #<value3>,<adrs3>
 - ···· // ······
 - . .
- .DA #<valuen>,<adrsn>

where <numentries> is the number of cases present, <valuei> (i = 0..n), are the single byte values you want to compare the 6502 accumulator against, and <adrsi> (i = 0..n) are labels where SPEED/ASM will jump to

ED		W					
		(LIN			;		
Alabama More Seaters to Sector Seaters to Byte Seaters	Сапраля Сладня Риннат, Колдон и по С. К. А. К. Сапраля Сапраляние об Аллаби Сапраляние об Аллаби Сапраляние С	More Dad Jupters Anatober funder Core Store Cores. Status Status Status Status Status Status Mer Status Mer Status Mer Status Mer Status Mer Status S	Agritore Consulting Office Automation Ser- Air & Office Systems IOW8	New Computers Cal Computer Center Angest Computer Center Part Mit Faculture Late More Chap Canton and Computer Computer Computer Computer Computer Computer Computer Constant Computer Descard Computer Descard Computer Descard Computer	Workpung Comparer Masser Man Cara Lynean San Cara Da Mar Marker Mar Marker Mar Marker	Oklahoma Interest Consultant Active Consultant Syn Int	Notional Scheet Products Conductor Contury Grad. N. Educational Servic Conturned and Electronics. Microsogie of Nacional Serbicate To Co
More sources to Comparative Synthias Comparative Synthias Compare Control Synthias Ampointed Control Synthias Ampointed Control Synthias The Compare Control The Compare Control Power (Control Synthias Power (Control Synthi	Palamar Computer Age Lamity Completers Kits Vic	Computerson Mill Computers of Sacistata Votes Specialists Inc Computer World	All A Unice Systems Exercise All Dick Polace Co- BackNawk Compare Systems Compare An Inc Weight Compare Systems Compare An Inc Weight Compare Systems C	Union Compating Byte To Byte Command Compater Systems Ometan Electronics	Video Rama Lixed Comparies Inc. Micro Mechanis Tran Distributors Inc.	System, Pus Conguter Decisions Conguter Instruction Int Conguter Reserv	Texas Context Configurations
The Computer Store Inc. Powel Electronics. Advancet Business Machines	Histo Computer Systems Hist Flectronics Trangle Systems Southern California Capita	McKneet Enterprises Inc. Computer Industries Attentative Microcomputing en Sound Trader & Contoutin Comm	Indeparted Crical Countrysale Computers Weband & Hanes Int Executive Computer Systems	Minnesota	Arch Associates Brench Computers Software Coly Computer Form	High Technology Regain Microsopi Computer Story On Live Micro Carries AMCOMP Inc.	Computers to se Computers Etc. Of Austin Vales Probler Computere
Alaska Acum Itam Fecturics Byte Shap	III. California: Sector 2018 California California Statutione California California Sector 2018 California Califori California Californi Cal	Read Data arc Suricidat Consulter Systems inc. Computer Works Advantage With Computers	Kansas Kansas	He was been a the second of th	Computer Patients Computer Disputer of American Salah, Januar Officer Gare Computer Patient	CHERTOTTE Interact Consult* Sn tes Statuster Consult* Sn tes Statuster Consult* Sn tes Consult* Extensions tes Consult* Extensions tes Consult* Extensions tes Consult* Extensions tes Consult* Extensions Consult* Statuster Michael Consult* Michael Sn test Michael Sn test Michael Sn test Consult* Consult* Michael Sn test Consult*	Tensor (manual for the second
Adcart Trans Fecturines Byte Store Dings Diggia Sector: One Comparison Sector: One Comparison Comparison Comparison Children: Servers, of Appus	Sound Advertise Sound Computers Standard Drevensky Rockstory Computer Ltd Mace Computer	Georgia Aten Metzarpate	Kenses Compare (Information Compare for Compare for Compare for Compare Assess Of Motifie Compare Science Assess Method Council Assess Method Council Method Council	Numper TV & Radio Inc. Rocatchan Computer Center Computer Center Computer Center	New Mexico	And the second s	Cherry Carego Office Automation Syst When Equipment of System Carego Carego Carego Carego
	CEAC Refease Computer Speciaties Such Byte Michignant Frecholsco	Centralia Ama Macamatin Manager Saman Calabata Manager	Medical Data Micro Systems Inc. Dans Data Corp Magistry Lincz Reinfriducii Michael - Raiker Col Inc.	ACS Computer State APS Computer System Calculations into Departy sessing into	New Mexico Cargade Suit In: Instrume Hand & Anan Cargade Sant Sant Anancas fash Rade Sant Anancas fash Rade Sant Anancas Cargade Sant	Coopers Databae Computer Personal Computer Sys Sargent 1 Steres & Computers B. Tech Loamang Sarbers	Aburget Computer CDI Computer Cay Inc. Computer Pro Inc.
Artzora Intervite Care Convertingen Convertingen Convertingen Mors Murch Compare Services Compare Services Compa	Paul Song Ltd Computer Line Dainy Enterprise Computation	Mont Management Systems in: Frendly Contractory 200 Company ACM Company Mart	Kentucky Computer Want Protect & Comm	Automate Computer Set Automate Accounting & Report Ren/Contra Computers Ren/Contra Computers	New York	OSD Read States Inc. Emerged Resonant Easing Office Egypotent Company Raster Costnuters Elect Costan Costnuters Elect	Michi Tata Computing Inc. Max Age Computers Softet Tric Softet Tric Softeterstat
1 Seguration Concerning Settingens Inc. 84. Computer Systems Metric Computer Soor Food For Decema	High Desert Compationsation Fight Compation Fight Compation MCCC Basedy Springers	Dawson i Dept. Sitzee Algha Internation Systems Rey Data Systems Coolar Software Inc.	Comparement Person Fectorescu & Comm Autor Compensato CMM Incorporation CMM Incorporation Comparement Design of Comparement Design State Comparement C	Mississippi Process Owned 84 Compare Setting	The Micro Center Inc. Price Office Products Server LOttice Egen Sprus Billioch Engerprocessing	Conquer Line Inc. The Conquer Inc. Internation Sectors Conquers Plus	Generators inc. Generators inc. Generatorshare Call Inc. Generationshare Salt Inc. Morio-matics inc.
Arkansas	Computers West Mapon Computers 5.C.X.Computer Company On Line Maps	Jerriga School Supply Antonis Computer Systems Restored California		Missouri	Rectingent Redel Paray Inc. Technologie Computer System Resources Fraders Loop Schwarz Condension	Computers For Business Marrie Computer Ready Mexicon Tappenhering Compution Business Ses	More Campular Cancego More Brit Consider Saler Hill Country Camputers Campulation
Arkansas Arbaixa Create Surent of Weas Create Sare Ann Bornal Sustem Dan Compare Sare Ann Bornal Sustem Dan Compare Sare Compare Into Compare Into California	Conception Versit Match Competent CC Longebour Compare Competent Match Competent Match Competent Compare Competent Match Bourses Non Cole 3 Mar Match Bourses Manny Inc. Transchart Cole & Super Co Conceptor Softwin Match Bourses Manny Inc. Transchart Cole Softwin Match Boursester Match Boursester Match Boursester	Soft Canada A & M Data Services Rome Loops Systems Micro Age Computer Services	LOUIDHAITA Sar Sarbag Kalan Sarbanda Hashag Kalan Mon Cinggan Carlon Mon Sangar Carlon Mon Sangar Carlon Gargade Carlon Cargade Carlon No Cargade Carlon Mon Induced Carlon Cargade Hasha Cargade Sarbag Cargade Sarbag	Control Suthing Campuy Micro Jain Run Campue Anno Campue Part Anter Bothers Campue A Tengo Campue A Tengo Campue A Tengo Campue A Tengo Campue A Tengo Med Ranks Compute		Holevasi Cargule Ch Suburge Cargule Ch Suburge Cargules CIRS Cog Industres Rec	Computer Support Group Computer Support Group WebLat Computing Computer Following
Reinigiant Lamer Reinigians Eco mo Data Concepto inc. Computer Inc.	Micro Business Wood in: Transaction I give A Supply Co Computer Systems Hinks Computer	Anternational Continuency of Software for front Inc. Music Mart Inc. The Music State Inc.	Germann Geetre Drigate Geite The Computer Center Micro Instructional Systems	Computer Avea Computer & Things Personanyet Computers Inc Software Proj. Inc.	Parte Bros Office 1 supported Harmoni Computer Onter PEI Computer Marc Inc Computer Ware	Ruiney Literprises Computer King Inc Micro Stand Faeculare	Computer Day Texas R L Callery Electronics Wagner Brothers D & R Computers
Gilliomta Aday Jewan Company Co Aday Jewan Company Co Aday Service Company Co Service Company Co Mark Company Co Mark Company Co Mark Company Co Company Co Co Company Co Co Co Co Co Co Co Co Co Co Co Co Co C	The second secon	Hawaii Anarog Company Company Company Company Company Company Company Company Company	Maine		Australia Constant III. Australia Prisecto House Data Conto San Constante II. Suffmann	Pennsylvania	Utah
Rom Computer Int Adapts Computer Line Home Computer Line Home Computer L	The Computer Place Biologie Computer Resource Co Over Office Subterns Perses Computer Comp	Computer Ceneration Store Computer Market of Howar Idaho	Maine The Software Chills Educations Consultation Instance VIS 1 Office Products Metanas Computer Caro Metana	Dec top Polesional factorico (n. The Source Notweet Bounces Eguip Inc Gengular House PE Bangeog	CLS industries inc. Generations Garde Centrical Supply Inc. Rev Supply Inc.	Deci Computer Supply Ch More Supplement H & L Electromes Supplement Computer History	Southern Utan Office Ontoise Safet Company Company College Odd Carrier
The Elementer Connection American Medical Resources Computer Prof. D & IL Computery Sectors	Availa Emphanical de Lake Sprivitys Availa Emphanics Computer Recon Webs World Accelerated Computed Ed	Exclusion Specialists Basic Computer Center Lamars Typewater & Statisticity Valley Current Gase		Nebraska	Advertigister Egugnieret Advertigissens Sacheres Ganguage Sacheres Faktor Computer Sales	Ace Sectors Computer Concepts Particia Applied Tech	Computer Source High T- Step Nall - Computer und Instit Computers Made Case
Computer Access Walkam & Roberts Computer Walkam & Roberts Company	Vergaled Uffice Cancelor Wakman S Computerland of Ourange Computers Fig. Inc.	Acons Electronics Data Renearch Phase Four Sterrey & Computer Alti Home Video Comp On	Votro Spectrum Memory Bank Computer Basik Computers Inc. International Researchers	2021 Int 2021 Int Receives Computers & Products Interest Receives 1.11	D1 & C Audo Inc. 1ch H F. Horp and Dressand Control Dressand	Ramon Systems Liguun Ansaktietes Apha Dreess Computer St Marter Isnelg Co	Utable State Consume Two Conside State Consume Conside Consume Consider State Dargets State Dargets State State Consumers in the Consumer Work State Consumers Work State Consumers Work State Consumers State State Consumers in the Consumer State State State Consumers in the Consumer State State State Consumers in the Consumer State State State State Consumers in the Consumer State State State State Consumers in the Consumer State
Schware Station M2D Universities Die Computer Ers Die Anza College Bookstere	Play Anti-Antiputer Systems Play Rechard L Computer Computer land of I Collins Augen Micro Software	Conduct Marker (2 Have Idahor) Lathers, Setautor, Lathers, Setautor, Lathers, Setautor, Lathers, Setautor, Lathers, Setautor, Alan Meass Alan Meass Alan Meass Alan Meass Alan Meass Alan Meass Alan Meass Janner (Langennie Marken Vehicular) Lathers Marken Vehicular Marken Meass Marken Meass	Harry Lond Server Lower Laws The Lower Laws West Server Harry Laws Harry Harry H	PR Bakeng Neber Jacks Ameri Hottans Lisuberer Gaz Lisubam Jervo 2010 Barres Conguers A Notach Second American Ji Dagatorine Congueroantin Na Lan Server Desen Dingker Congention Canget Systems & Despire Canget Syste	Comp Unique Long Intanti Computer Video Vitage Byte Shap	The Lawring Source Sector Support Computer Support Computer and of Descher	Vermont Montary Date Room Universit Room Systems Roombole 4 and The
Computer Works Computer Connection Computers & Music The Forga Chia no	Connecting Paint New Contary Gabon J & M Computers		Computer Forum Innoceptive Comp Set & Software HML 1 Interprises Apha Resources Comp		PEL Computer Monitoria Roberts Linctronics Alternative Database Con Devel Photos	Ene Computer Contigany Video Vidage Myrocan riscrumentation Ca. SMJ Data System	Virginia
Computer Sectors Computer Memory Inc. Sets Computer Accuracy Profile Server	Bis Valles Computer Gelaz Western Factories Schaue Perstances Weiger Products	Computer Specializz Billions Computer Main Inc. Micros Computer Main Inc. Micros Computer Fibric Roberts	Apper & Cask Difes Mactives Memory Systems inc Bescally Camputers Inc	Cantayler Center Again Tree Factoriano Disregular Insua Cantayler Insua More Cantayler Distribute	CM Complete Batimens Sys. Inc. Complete Mestern Digitate	Professional investment Computer Time Computer Accept Terror: Set Laticater Data Products	Virginia In Collader Raz Consult Learning Tee Case 1 4 - 5 Margod Mars Bas See Additions Bee Postoch - Class Bas Part Postoch - Class Bas P 4 8 1 meganas Head Postoch - Class Bas
Family Companies inc interactivent Company Centra Frigentas Companys	Configurer Shares Tra Star Configurer Sinopi Concenter Officer Privatures Baconess Configurer Services Inc.	Barten & Accascutes 1 Vacation Inc. 644 Computers Cantordop Business Swstern.	Massachusetts Hanes Cangaters Carlos Frage	New Hampshire	Carson Cara Leigh Computer Center Loans Music & Water Hain Music Computer	Acatemy of Compare 1 Bucker Education Services inc. Macro Computer Center TTRE Computer Center	
	Connecticut Greecticul Internation Ser		Here see and s	World Simpler Distribute New Hampshire Simpler Durits and a Life Inter- Compare Listing Compare Listing			With the second
Room Camera Computer Alexed Computer State Computer Palace	Applie Computer System Audel Specialists Inc. (1811 Specialists Inc. Mart Buschess Computer	Nameor Basnets Marhows Life Serving OCC Comparison In: Auto Techniphopen	CPU Computers Gamma Healthy Fet Lint Software Pro- Computer Health	Les Conguting & Manwi Corp Moni Con Sol Co Off Conguters Bottom Line	Centra National Bask of NY strage Ecupation The Conductor Revendent Underward Biomeric Epupinient	Cathe Computers Agence Data Systems Wath Audre Vinigts	Hast Darter Calls On Line Computer Car Secold Parame San
Pelagon (Jesup) Selfinare Lund Webrightung Credit Bett Congular Stores w	Controlled Decision denerolical Internation Sys- ation Associates Model Security System And Execution System Model Security System Model Security System Security Computers Compare Network Model Network Mode	Computer Grove Software Land Inc Montengen Letancia Systems Alidoneeda	Underground Camera Natural Sound Prohi Button Sestem Software Septont Inc.	Perfum TV & Apprunces Becarress Computer of Perentano Mercel Robe Enterprises	Section of Contractor SVCS Section of Systems Section Section Systems Services	Macro Age Design Marrine UB Inc.	With R Carlie Investments Apply Safey Computers Mysee Estimption Paracom
Softwall Inc. Computer Conten Computer Pit Young Software Pitter Forthware	Constantient Beninets Sut CMD Performance Karty Linespises	Software Solution; Software Solution; Software Solution; Rathaum Computer Server Computer Marks	Cape Cid Computer Senter Computer Business Senters Inc. Ner Associates Micro Cleret MCSI	I Row Lat Read One Tytem	Pair Tree Computer Sec. Computer Sec. Monthly Companies D'S Societte	Histopheritation Accas Settemen & South Massing Computer Center PA Computer Center	Software Ground de Creative Computers Devetore & Association
Perfeit Computer Cons On Line Computer Comon Micro Business Computer Ch Testa Business Computer Ch	Guarte Office Products	Proving Sales & Service Late Shore Computers inc. Mole Sides Services. Mole Sides Services.	Certain Computer Knis Collouder New Trends Day Volencins	LA Prior Service Calline Agent Care Consulter Michael Town Careporation	Comp to Keys Inc. Cantor Lists Systems Listor Teamwhen & Seato Co. Inc. Cancersations:	Puerto Rico	Hands On Computer Serv Hands On Computer Dir Statum Tupervicter Studiert Rose Corp
Decover Suggert Overga: Sales Company Computer Hance Srists Water Computer	District of Columbia	Hiteputet Computer Service Scale: Systems Computers: N Stuff Porter Office: Sugars Computy	System Software Suggert Horn Wicht Computers Ramm (Haman Avalues Services Inti	Warm Computer Systems Perapin Computer Systems Frida Services Int. Micco Services Int.	Califerton Computer III. Travis Computer Salve III. Rome Electronico Software Emponium	Dhodo inland	Data Norme Computer Universite Book Salore Anter Strough Discharks Automated Sciations
Survive Conguter Products Conguter Time Marketer Conguter OR Vine Conguter Center	Florida Computer Select of 5 Fonds	Software Workship in: Mark s Office Suppry-In: Computertant of Neis Metricols Video Carlier Inc	Salahar Computer Service Computers For You Small Besiness Systems inc. Water Connection	Controller Access Mr. Weige Computers Micro Age Off Sudems	Conjuster Headquarters The Congular Date: Knill Sathware Congularities	Principle control of the couper Aparts addiaur tenners Sagan Reco Centrol Activities Reco Centrol Activities Reco Centrol Control of Recon Control Control of Reconstruction	A & C Assessments for AC Communications Follet Masic Call Inc. Northwest Encounter, Inc.
McNenny Computers Advances Computer Service Byte Shop	Principaness and a second seco	Prechuptigenes Circo Computer Dynamics 150 Merro Cirgon He	Computer Sectors Acce Consumer Automics of Springhe Computer Stock Computer Stock	Computervand of Chairy Her Computers For Computer Land Ratio Masters	SATechnics Repaid Computer Center April Computers Programs Plus	Section of Reads many Listence Supply Co.	Antiger Security & Lighting Sufflay Publishing Central Restriction Micro Mountain
MR Electronics Generati Computers Persona Computer Laurwig Dr. Missiat Computer Tacteurs	Computers Computers Inc. Buildon Computer Systems Mantes Creares Mantes Creares	Coopstics Orstinduesen Systems Activitizati Indinuction Syn Antopis Resources Martin Assoc Generater Duboon	More Can Suffware Chrine Software Center or: Western VV & Apprance Rectors VV & Apprance	Network of the second s	Vide Time Corporation Computer Solutions Sectory Computers Sugness International	Lintere Sage C South Carolina Cargan States mage Valo Carlos Kor Saters Center to Carpare Carens Cargan Valo Cargan	West Virginia
Autor In 7 The Computer Pace Penetropia Officer Suppo Desert Data Lectromics	Windts Cay mc Was Compager i From Scientific Sound Mass Comparing Sound Mass Comparing Sound Mass Comparing Southern Contractor	ABC Computers Respirat Abacus Contiguese Computer Recies Ins. Computer Convertion	Conquer Corner Lectonere Aero Computer	Computer Systems, Inter Comman Brothers Micro Dynamics or Micro Fall	Capital International Control of	Center für Cumputer Literning Computer Solarize House of Computers	18 First strategy in the
House of Computers See Computer Sitney Der, vie Moon Ser Catage & Assoc inc. Mont Maynan Catage Offer Suppry 40	Hast Statistics Source that Company Company Company Company Company Frank Statistics Company C	Indiana	Arris Consulta Mich Ingan With Consultan In Consultan Mich Anny Consultan Mich Anny Consultan Mich Anny Consultan Statione Data ine	Apartos inc. Mors 3 Transis Computer ceaming Mors Merchans	Scal Russiers, Machies Co (Ign Dhee (gap Barres & Nable Inc. More: Age Of Counting	Southern Calla Sen Inc. Micro Campater Universited Compatiennesser Campatern & Micro	WISCELEDITIT WROTELEARDAN Adventisetaria Servara Distritutor Machine Appel Control Owners Tere Samp System Patrone Compare Division Dark Compare Division Directory Service Owner Andrews Compare Not Web Compares Not Web Compares Not Web Compares Not
Verf. Garan E. Raser in: Merst Maurenan Castau, Other Sappy AS 1 Cartinguet State in: Seathand Computer Section Computer & More Seathand Computer Section Computer Distance Computer Section	Computer Cuty Hothman Computer System Computer Sout Advanced Data Physiocts	Inclinent Congaer Connection Marent's Sources Markens Compater Place Compater Place Compater Sources (Sources) Methodocompaters (Sources) Compater Sources Compater Sources Comp	Moto Prince provided Conference - Company (AL Inc., I. Allow: Moto Bane, I. Allow: Moto Bane, Company - Company Company - Company - Company Company - Company - Company Company - Company - Company - Company Company - Company - Company - Company - Company Company - Company - Co	Computer Plus: Jefferson Computer Micco Con Software Dr. Biosof Software Dr.	Stature Computer Co Computer Resources Inc. Computer Solutions		Parteringt Computer Service Dater Computer Chill Digitar Leasing Inc.
Computer Story m.						R 2 Hadman Contains Room Byuness Machines In: Factory Branch	

he list goes on and on. Because Franklin now has more than 1,000 dealers throughout the country. From Savannah to Sun Valley.

What does that mean to you? It means that your Franklin computer system is backed by a growing company with an incredible dealer network from coast to coast. For stability. And service when and where you need it.

Our dealers are ready to show you Franklin's total solution. No more confusion over which software to purchase, what runs on which computer—and whether it'll really work. With Franklin, you have everything you need. Hardware. Software. Everywhere.

Where else, but at Franklin?

Franklin ACE is a trademark of Franklin Computer Corp. VisiCalc is a registered trademark of Visi Corp. Apple is a registered trademark of Apple Computer Inc. FRANKLIN Better than ever

2128 Route 38 Cherry Hill, NJ 08002 Telephone: 609-482-5900 Telex: 837-385

Listing continued.			
09F7 D9 EF F5	328		byt "You entered fifty-five",CR,0
09FA AO ES EE			
09FD F4 E5 F2			
0A00 E5 E4 A0			
0A03 E6 E9 E6			
0A06 F4 F9 AD			
0A09 E6 E9 F6			
0A0C E5 8D 00			
OAOF		;	
OAOF	330	;	
0A0F 20 36 78	331	QUITSTD	csp PRINT, #CR
0A12 8D			
0A13 D0 F2 E5	332	1	byt "Press return to continue:"
0A16 F3 F3 A0			
0A19 F2 E5 F4			
OA1C F5 F2 EE			
OALF AO F4 EF			
0A22 A0 E3 EF			
0A25 EE F4 E9			
0A28 EE F5 E5			
0A2B BA			
0A2C 00	333		byt 0
0A2D 20 OF 78			jsr READLN
0A30 4C 03 08	335		jmp MENULOOP
0A33		;	
0A33	337	,	
0A33	338	;	
0A33	339	;	
0A33	340	1	*****
0A33	341	********	********************
0A33	342	i Demonst	ushs and anlastics with
0A33	343		rate set selection with
0A33	344		ET routine.
0A33	345	1	
0A33	346	CENT OOD	TOT NOTINE
0A33 20 36 78 0A36 8D D0 F2	347 348	SETLOOP	
UASO BD DU F2	340		byt CR, "Press return to continue:",0 Listing continued.

if a match is found.

During execution the CASE statement compares the value in the 6502 accumulator to <value0>. If the accumulator is equal to <value0>, control is transferred to location <adrs0>. If the accumulator does not equal <value0>, the accumulator is compared against <value1> and control is transferred to location <adrs1> if a match is made. If the accumulator doesn't equal <value1> it's compared to <value2>, etc. If the accumulator isn't equal to any of the values present in the CASE statement, control is resumed at the first statement after the <valuen> entry.

SPEED/ASM will bomb horribly if <numentries> doesn't properly reflect the number of cases in the CASE statement. The safest way to specify this value is to have LISA v2.6 calculate it for you. This can be accomplished using code of the form:

Circle 396 on Reader Service card.

AZTEC C65

A POWERFUL, PROFESSIONAL, AND PORTABLE "C" LANGUAGE DEVELOPMENT SYSTEM FOR APPLE COMPUTERS

AZTEC C65 brings all the power of "C" to the APPLE // and APPLE //e. The AZTEC C65 "C" compiler generates fast 6502 assembler code. Run time support includes full UNIX IO, general utility functions, scientific math functions, overlay support, and device driver interfaces.

AZTEC C65 is a professional development system. It includes APPLE SHELL — a UNIX like development environment, VED a full screen editor, AS65 — a relocating 6502 assembler. LN65 — a full feature linkage editor, MKLIB — a library utility, and a number of other development utilities.

AZTEC C65 is portable. Source compatible AZTEC C compilers are available for CP/M-80, MP/M---80, PC-DOS, MS-DOS, CP/M-86,

software systems

and MP/M-86. "C" code can be freely transferred between UNIX v7 and DOS, CP/M-86, MP/M-86, CP/M, MP/M-80.

PRICES

AZTEC C65 - APPLE DOS 3.3	\$199
PC-DOS, MS-DOS, CP/M-86, CP/M-80 TO 6502 CROSS	\$500
UNIX TO 6502 CROSS (PDP-11)	\$2000
"C" TUTORIAL SYSTEM (upgradable to full AZTEC C65)	\$95
AZTEC C65 MANUAL	\$35
AZTEC C65 without manual	\$169
AZTEC C// for CP/M-80 (MP/M-80)	\$199
AZTEC C86 for PC-DOS, MS-DOS, or CP/M-86	\$249

Call or write for availability of Aztec C65 for PRO-DOS, Commodore 64, Atari, Apple ///, and other 6502 systems.

ORDER BY PHONE OR MAIL — DEALER INQUIRIES INVITED

Order Phone: 201-780-4004

MANX SOFTWARE SYSTEMS BOX 55, SHREWSBURY, NJ 07701 Technical Information: 201-530-7997 Circle 85 on Reader Service card

Ø-FORCE TWIN PORT

INTRODUCING

THE

TER

Saves wear and tear on Apple* I/O game ports and accessories with TWO high grade zero-force insertion sockets.

Now, plugging into any Apple* I/O game port is faster, safer and more convenient than ever. With SCOOTER's Ø-FORCE TWIN PORT you can alternate access between port A and port B at the flick of a switch.

Fragile plug pins are easily and safely inserted with SCOOTER's zero-force sockets; just place the plug in position, then flip the levers for secure connection.

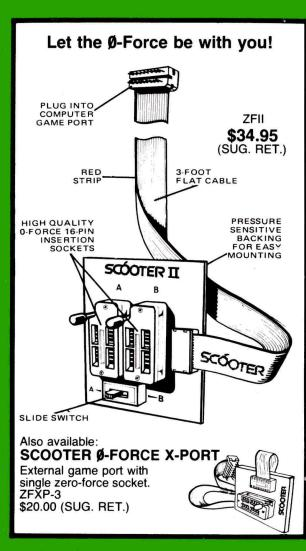
A pressure sensitive backing and 3-foot cable allow quick mounting of the Ø-FORCE TWIN PORT in almost any convenient external location.

Simple-to-follow instructions are included. In addition, the SCOOTER cable is color coded (red stripe) for quick identification of correct pin alignment.

Like all SCOOTER cable/connector products, Ø-FORCE TWIN PORTS are 100% tested before packaging.

So, let the Ø-Force be with you! See your favorite computer store today for SCOOTER's new Ø-FORCE TWIN PORT and the full line of SCOOTER High Grade Electronic Components.





Other SCOOTER products include: cable assemblies -- connectors -- flat cable semiconductors —switches —surge protected outlet strips —integrated circuits & sockets electronic components & hardware



Listing continued.			
0A39 E5 F3 F3			
OA3C AO F2 E5			4
0A3F F4 F5 F2			
OA42 EE AO F4		9.	
OMAS EF AO ES			
0A48 8D			CSP CASE, #NUMCASES/3
0A51 20 OF 78	349	jsr READLN	Cor CASE, #NUMCASES/S
0A54	350	,	CASETBL .DA <value0>,<adrs0></adrs0></value0>
QA54 20 OC 78	351	SETSELCT jsr HOME	.DA <valuel>,<adrsl></adrsl></valuel>
0A57 20 36 78	352	jsr PRINT	
OASA CS EE F4	353	byt "Enter an alphabetic or numeric",CR	1
OASD ES F2 AO			
OA60 EL EE AO			· · · ·
OA63 EL EC FO			.DA <valuen>,<adrsn></adrsn></valuen>
0A66 E8 E1 E2			
0A69 E5 F4 E9			
OAGC E3 AO EF OAGF F2 AO EE			NUMCASES = $* - CASETBL$
OA72 F5 ED E5		×	This code automatically computes
0A75 F2 E9 E3			
0A78 8D			the number of cases present in the
0A79 E3 E8 E1	354	byt "character (return guits):",0	case list. Furthermore, you don't
0A7C F2 E1 E3			have to change anything if you add or
0A7F F4 E5 F2			
OA82 AO A8 F2			delete cases later on.
0A85 E5 F4 F5			The CASEI statement is similar to
OA88 F2 EE AO			the CASE statement; the only dif-
0A8B F1 F5 E9			
0A8E F4 F3 A9			ference is the CASEI routine lets you
0A91 BA 00			compare a SPEED/ASM integer vari-
0A93	355	1	able to a series of integer values (CASE
QA93 20 03 78	356	jsr GETC	
0A96 C9 8D	357	cmp #CR	only performs byte comparisons).
0A98 D0 03	358	bne >1	The syntax for the CASEI statement is:
0A9A 4C 03 08	359	jmp MENULCOP	
0A9D	360	1	CSP CASE, < numentries>, < SAvariable>
0A9D		; Convert lower case to upper case	The second
0A9D	362	; Listing continued.	ADR <value0>,<adrs0></adrs0></value0>
		1.000 5 CONTRACCO.	ADR <valuel>,<adrsl></adrsl></valuel>



The Assembly Advantage-

ADR <value2>,<adrs2>

.

The variable <numentries> is the number of cases (a two-byte value for CASEI and a single byte value for CASE); <SAvariable> is the name of a SPEED/ASM integer variable; <valuei> (i=0..n) are 16-bit integer values, and <adrsi> (i=0..n) are the names of statement labels in your SPEED/ASM program where a branch will be made to if <SAvariable> equals <valuei>.

Like the CASE and ONXGOTO statements, <numentries> must accurately describe the number of entries in the case table or SPEED/ASM may hang. To make sure you enter the proper value you should let LISA v2.6 compute the number of entries for you using code of the form:

CASES	ADR	CASEI,NU <value0>,· <value1>,· <value2>,·</value2></value1></value0>	<adrs1></adrs1>
	ě		201
		•	
	ADR	<valuen>,</valuen>	<adrsn></adrsn>
; NUMCA	SES =	* - CASES	

NUMCASES must be divided by four, since there are four bytes in each case entry.

The INSET and NOTINSET Routines

The INSET and NOTINSET routines compare the accumulator against a set of values and branch to a single location if the accumulator is in the specified set (INSET), or is not in the specified set (NOTINSET). The syntax for these two routines is identical:

CSP	INSET, < numentries>
BYT	<value0>,<value1>,,<valuen></valuen></value1></value0>
ADR	<adrs></adrs>
or	
CSP	NOTINSET, < numentries>
BYT	<value0>,<value1>,,<valuen></valuen></value1></value0>
ADR	<adrs></adrs>

Listing continued.		
0A9D C9 E1	363	^1 cmp ≱"a"
0A9F 90 02	364	blt >0
OAAL 29 DF	365	and #SDF
OAA3 OAA3	366 367	· •
QAA3	368	3 2
OAA3	369	j
0AA3	370	
OAA3	371	;
0AA3 0AA3	372 373	; Note the sneaky way of specifying
OAAS	374	; the number of elements in the sets. ; LISA's SIR pseudo-opcode emits the
OAA3	375	
0AA3	376	; This just happens to be the number
OAA3	377	; of characters in the set. This only
OAA3 OAA3	378 379	
0AA3	380	; of printable characters.
0AA3 20 4E 78	381	jsr INSET
0AA6 1A C1 C2	382	str "ABCDEFGHLJKLMNOPORSTUWXXYZ"
0AA9 C3 C4 C5		
OAAC C5 C7 C8 OAAF F2		
OAC1 06 OB	383	adr ISALPHA
0AC3	384	i
OAC3 20 4E 78	385	jsr INSET
OAC6 OA BO BI	386	str "0123456789"
0AC9 B2 B3 B4 0ACC B5 B6 B7		
OACF B8 B9		
0AD1 34 0B	387	adr ISNUMRIC
0AD3	388	;
0AD3 0AD3	389 390	; • Non-alphanimenta chauseter et this mint
0AD3	391	; Non-alphanumeric character at this point.
OAD3 20 36 78	392	csp PRINT, #BELL, #CR
0AD6 87 8D		
OAD8 D9 EF F5 OADB A0 F0 F2	393	byt "You pressed a non-alphanumeric"
OADE ES F3 F3		
OAEL ES E4 AO		
OAE4 EL AO EE		,
OAE7 EF EE AD		
OAEA EL EC FO OAED E8 EL EE		
OAFO F5 ED E5		
0AF3 F2 E9 E3		
OAF6 AO E3 E8	394	byt " character"
0AF9 E1 F2 E1 0AFC E3 F4 E5		
OAFF F2		
0B00 8D 8D 00	395	byt CR,CR,0
0B03 4C 33 0A	396	jmp SETLOOP
0B06 0B06	397 398	7 5
0806 20 36 78	399	ISALPHA csp PRINT, #CR, #CR
0B09 8D 8D		
OBOB D9 EF F5 OBOE AO ES EE	400	byt "You entered an alphabetic character"
OBL1 F4 E5 F2		
OB14 E5 E4 A0		
OB17 EL EE AO		
OBLA EL EC FO		
0B1D E8 E1 E2 0B20 E5 F4 E9		
0B23 E3 A0 E3		
0B26 E8 E1 F2		
0B29 E1 E3 F4		
0B2C E5 F2 0B2E 8D 8D 00	401	byt CR, CR, 0
0B31 4C 33 0A	402	jmp SETLOOP
0B34	403	1
0E34 20 36 78	404	ISNUMRIC csp PRINT, #CR, #CR
0B37 E8 0B39 D9 EF F5	405	byt "You entered a numeric character"
OB3C AO ES EE		"To "no process a registra distribute
0E3F F4 E5 F2		
0B42 E5 E4 A0		Listing continued.

ing continued.		
OB45 EL AO EE		
0B48 F5 ED E5		
0B4B F2 E9 E3		7
OB4E AO E3 E8		
0B51 E1 F2 E1		
0854 E3 F4 E5		
0B57 F2		
0E58 8D 8D 00	406	
		byt CR, CR, 0
0B5B 4C 33 0A	407	jmp SETLOOP
OBSE	408	1
OBSE	409	;
0 B 5E	410	1
0B5E	411	;
0B5E	412	j.
0B5E	413	i i
OBSE	414	;
OBSE	415	******
0B5E	416	;
OBSE	417	
		j Demonstration the NORTHOUSE southing
OBSE	418	; Demonstrate the NOTINSET routine
OBSE	419	; here.
0B5E	420	7
0B5E 20 0C 78	421	NOTSTEAP jsr HOME
0B61 20 36 78	422	NOISTLP CSP PRINT
0B64 C2 F9 A0	423	byt "By typing a non-alphanumeric",CR
0B67 F4 F9 F0		
OB6A E9 EE E7		
OB6D A0 E1 A0		
OB70 EE EF EE		
OB73 AD E1 EC		
0B76 F0 E8 E1		
0B79 EE F5 ED		
0B7C E5 F2 E9		
0B7F E3 8D		
0B81 E3 E8 E1	424	but "character you can exit this routine"
	74.9	byt "character you can exit this routine"
0B84 F2 E1 E3		
0B87 F4 E5 F2		
OB8A AO F9 EF		
0B8D F5 A0 E3		
0B90 E1 EE A0		
0B93 E5 F8 E9		
0896 F4 A0 F4		
0B99 E8 E9 F3		
OB9C AO F2 EF		
0B9F F5 F4 E9		
OBA2 EE ES		×
	125	but CP 0
0BA4 8D 00	425	byt CR,0
OBA6 20 03 78	426	jsr GERC
OBA9 C9 EL	427	cmp #"a"
0BAB 90 02	428	blt >0
OBAD 29 DF	429	and #SDF
OBAF	430	1
OBAF 20 51 78	431	0 CSP NOTINSET
0BB2 24 B0 B1	432	str *0123456789ABCDEFGHIJKLMNOPQRSTUVWXY
0BB5 B2 B3 B4		
0BB8 B5 B6 B7		
0BBB B8 B9 C1		
OBBE C2 C3 C4		
0BC1 C5 C6 C7		
0BC4 C8 C9 CA		
0BC7 CB CC CD		
OBCA CE CF DO		
0BCD D1 D2 D3		
0BD0 D4 D5 D6		
0HD3 D7 D8 D9		
OED6 DA	433	adr MENULCOP
	434	imp NOTSTLP
0ED6 DA 0ED7 03 08		3
0ED6 DA 0ED7 03 08 0ED9 4C 61 0B	435	
0ED6 DA 0ED7 03 08 0ED9 4C 61 0B 0EDC	435	7
0ED6 DA 0ED7 03 08 0ED9 4C 61 0B 0EDC 0EDC	436	· · · · · · · · · · · · · · · · · · ·
0HD6 DA 0HD7 03 08 0HD9 4C 61 0B 0HDC 0HDC 0HDC 0HDC	436 437	· · · · · · · · · · · · · · · · · · ·
0ED6 DA 0ED7 03 08 0ED9 4C 61 0B 0EDC 0EDC 0EDC 0EDC	436 437 438) *********
0ED6 DA 0ED7 03 08 0ED9 4C 61 0B 0EDC 0EDC 0EDC 0EDC 0EDC 0EDC	436 437	·
0ED6 DA 0ED7 03 08 0ED9 4C 61 0B 0EDC 0EDC 0EDC 0EDC 0EDC	436 437 438) ********
0BD6 DA 0BD7 03 08 0BD9 4C 61 0B 0BDC 0BDC 0BDC 0BDC 0BDC 0BDC 0BDC	436 437 438 439	; ; ; ; Variable declaration
0ED6 DA 0ED7 03 08 0ED2 4C 61 0B 0EDC 0EDC 0EDC 0EDC 0EDC 0EDC 0EDC 0EDC 0EDC 0EDC	436 437 438 439 440	; variable declaration
0BD6 DA 0BD7 03 08 0BD9 4C 61 0B 0BDC 0BDC 0BDC 0BDC 0BDC 0BDC 0BDC	436 437 438 439 440 441	; ; ; ; Variable declaration

In the case of INSET the 6502 accumulator is compared to the values <value0>..<valuen>. If the accumulator is equal to any value in this list, control is transferred to location <adrs>. If the accumulator doesn't equal any of the values in the set, program execution continues with the first statement after the INSET statement.

The NOTINSET routine is used to ensure that the accumulator doesn't contain a value in a given set. Control is transferred to the branch address if and only if the value in the accumulator does not match any of the values in the set. If the accumulator matches one of the values in the set that follows the call to NOTINSET, control is transferred to the first statement after the NOTINSET jump address.


Conclusions

The program control transfer routines provided in the SPEED/ASM package are very powerful. This month's demonstration program

"The program control transfer routines provided in the SPEED/ASM package are very powerful. Along with the power, however, comes responsibility."

shows how these control structures can be used to set up some very flexible menu programs.

Along with the power, however, comes responsibility. It is very important that you make sure all <numentries> values properly reflect the number of entries in the table following the SPEED/ASM routine call. SPEED/ASM uses this information to determine how many cases to check, where the first instruction following the case table can be found, etc. Failure to provide proper data in this parameter slot probably will cause your program to hang.



WE ACCEPT VISA/MASTERCARD, PERSONAL CHECKS (ALLOW 10 DAYS TO CLEAR) OR COD (\$2.00 CHARGE). PLEASE INCLUDE 3% FOR SHIPPING (\$2.00 MIN.) OR 5% FOR BLUE LABEL (\$3.00 MIN.): FOREIGN SHIPPING 10% (\$5.00 MIN.). CALIFORNIA RESIDENTS ADD 6% SALES TAX. ALL ITEMS ARE NEW AND CARRY MANUFACTURERS WARRANTY. PRICES AND AVAILABILITY ARE SUBJECT TO CHANGE WITHOUT NOTICE.

///'s Company

by Bill O'Brien

The Print's the Thing

t's not often that one finds much to rave about when it comes to printer cards. Apple has had the UPIC (Universal Parallel Interface Card) for some time now, and although it's a tricky devil that seems to have intramachine communications in mind as well as simple parallel printer output, it's been two years since Mr. Jobs uttered those fateful words to me: "We are exploring the possibilities of distributive processing." Still, nothing seems to have come of it. If you have a parallel printer, it's as good a choice as any, since there is no other choice. Right? Wrong.

For some time I had known of boards from a company in a place in Pennsylvania that I could never pronounce correctly. Do the words Bala

Cynwyd (KINWID) mean anything to you? The company, of course, is Interactive Structures. I knew they made some rather interesting and reliable data acquisition and printer interface cards for the Apple II, but I was ignorant (caught again!) of anything they were doing with the III. Then one day I was browsing through a pile of ads and came across one for I.S. announcing a printer card called PKASO. It looked good. It was capable of handling a variety of printers (see Table 1), by means of a PROM change, plus graphics and even color. It looked very good.

The biggest surprise of all came when, looking down the list of compatible computers, I saw the triple slashes that meant "me" compatibility. I was even more excited when I received it. The concept behind the Apple III has always been one of transparent peripherals—a file was screen, disk or printer bound simply by directing the output there, without the need for special programming. Everything is handled by an intervening driver file.

It's the same with the PKASO card. No matter which printer you have attached to your III, the same commands are issued to the card. This is the important concept. It is the interface card that intercepts all commands and translates them (via the currently installed PROM) for the individual printer. No matter which

You can write to Bill O'Brien at WABASA Consulting & Management, 111 Brook St., Scarsdale, NY 10583.

	*	
	∼Dn,	(Where n is a number between 0 and 255 used to set the physical width of the printed line.)
ressable	∼CL,R,W,	(Where C is the defining character, L is the left margin, R is the right margin and W is the wrap margin, where printing continues for lines that exceed the preset width.)
accouore		2 8
ressable	~Fn,(T1),,(Tn)	(Where n is the number of tabs to set and (T1) through (Tn) are the Tab positions.)
printers.	~F0,	(Clears all Tabs.)
	~I,	(Advances to next Tab position.)
ommand E8, E9,	∼Tn	(n = 0 for standard 6 LPI n = 1 for Hires print spacing n = 2 gray scale or 6 dot spacing n = 3 Bit graphics 7 dot spacing)
E10, E0,	~L,	(Send form feed.)
E1, E2,	~J,	(Send line feed.)
aracter sizes.		Table 2b. Print format commands.
	North Contraction of the State	

Centronics 122 Centronics 739 Epson MX-70 Epson MX-100 Epson Type II Epson 82 IDS Prism NEC 8023 C. Itoh 8015 Okidata 82A (with dot addressable graphics) Okidata 83A (with dot addressable graphics) Table 1. PKASO addressable printers

5	CPI	8	~E8.
6		9	~E9,
8.25		10	~E10,
10		0	~E0,
12		1	~El,
16.5		2	~E2,

THE LAST ONE

The first program you should buy.

The more you use your computer, the more you want it to work for you.

But where do you begin? There are literally thousands of programs. It's time consuming, confusing and frustrating! The answer is to begin with THE LAST ONE[™].

THE LAST ONE....The program that writes programs!

Now, for the first time, your computer is truly 'personal'. Now, simply and easily, you can create software the way you want it.

From Accounting to the Zodiac, THE LAST ONE puts you keystrokes away from whatever you need from your computer.

THE LAST ONE....See it at your dealer and buy it first!

Available for Commodore 64[™], Commodore 8032[™], IBM PC[™], Victor 9000[™], Apple II[™] and IIe[™], Radio Shack Model II[™] and most CP/M[™] systems.



Circle 149 on Reader Service card.

300 W. Mariton Pike, Cherry Hill, NJ 08002 (609) 795-9480 Product of BLUE SKY SOFTWARE

*THE LAST ONE is a registered trademark of D. J. "Al" Systems, Ltd. The Commodore 64 & CBM 8032, IBM PC, Victor 9000, Apple II & Ile, Radio Shack Model II, and CP/M are registered trademarks of Commodore Business Machines, Inc, International Business Machines Corp, Victor Technologies, Inc, Apple Computers, Inc, The Tandy Corporation, and Digital Research Corp, respectively.

∿Rn,	(n = 0 -> Standard Printer Typeface n = 1 -> Apple III Screen Typeface n = 3 -> Compressed Screen Typeface n = 5 -> Inverse Screen Typeface n = 7 -> Inverse & Compressed)
∼Pn,	$(n=0 \rightarrow 40 \text{ col standard screen } 1$
-11,	n=1 -> 40 col scandard screen 1 n=2 -> 80 col standard screen n=3 -> 80 col reversed interlace *)

features your particular printer supports (if it's listed in Table 1), you can use those features by sending an attention character, the \sim (called a tilde), to the card, to let it know there

is a special command about to be issued; follow this with an uppercase character to inform it of the type of a command it is, and finally the command parameters.

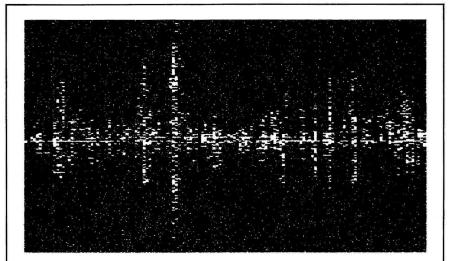



Figure 1. Computer generated picture, "Shoreline," using random function.



T**able 3a.** Soft font command parameters.

To programmers, it should be obvious that, finally, one set of commands (Tables 2 and 3) can be incorporated into a program to handle a variety of functions for a variety of output devices, including some basic text formatting procedures. Again, all of the commands listed will produce the stated results no matter which of the printers in Table 1 you are using, despite the fact that the instructions understood by the individual printers vary from machine to machine.

Included also are commands for dumping the standard text screen, any of the graphic screens (saved with the GSAVE option and using an I.S. supplied basic program and invokable module) and a Superhi-res mode where the printer can be directly programmed without worrying about what condition or mode the screen is in.

Hi-res screen dumps (or actually file prints) can be done in either randomized grey pattern or standard dot to dot correspondence. The differences should be apparent from Figures 1 and 2, but briefly, the actual content of an Apple III pic file is a series of values that were contained in memory. Although Apple does a fine job of presenting a homogenous visual image, they are, after all, individual values.

The randomizing feature presumes that between any two of the same values the same "shade" (for lack of better term) would appear, and puts it there. Essentially, this smoothes out the overall picture. The feature is quite valuable in many applications and just plain fun in a lot more. Now my poor UPIC is being kept in reserve for that letter-quality printer I keep dropping hints about to everyone I know. Who can tell, with Christmas coming, I may just find a little Diablo 620 or even an F10 in my sock.

Vacation

I took a brief respite from work and writing and reading reference materials just long enough to sneak out to the movies this year. They've come a long way what with sound and color and everything. I saw two

e Me ms

Sams introduces two new books on the new Apple IIe® computer. So if you're new to Apple IIe programming, Sams has the answers you've been looking for.

For a detailed understanding of Applesoft programming, start with APPLESOFT FOR THE APPLE IIe. Brian and George Blackwood, authors of Sams APPLESOFT LANGUAGE, wrote this book especially for new Apple IIe owners. Read it and you'll quickly learn Applesoft syntax, programming techniques, commands, functions, and more. You get all this for only \$19.95. And that's a value you won't find in any other IIe Applesoft book around.

Sams APPLE IIe PROGRAMMER'S

REFERENCE GUIDE is a must for lle owners of all experience levels. It provides quick answers to your day-to-day programming questions. And includes short applications and demonstration programs written in Apple BASIC and 6502 assembly language. Written by David L. Heiserman.

So when it comes to your Apple IIe questions, Sams answers with APPLESOFT FOR THE IIe, No. 22259, \$19.95, and APPLE IIe PROGRAMMER'S REFERENCE GUIDE, No. 22299, \$19.95.

Buy yours today! Or call Operator 473 at 317-298-5566 or 800-428-SAMS

SAMS Howard W. Sams & Co., Inc.

4300 West 62nd Street • P.O. Box 7092 • Indianapolis, IN 46206

Offer good in U.S.A. only. Prices subject to change without notice. In Canada, contact Lenbrook Electronics, Markham, Ontario L3R 1H2. Apple IIe is a registered trademark of Apple Computer, Inc.

The perfect present for your computer. The STX-80 printer for Christmas '83!

What a great gift idea!

It's the STX-80 printer from Star. Sleek, compact and priced under \$200, it's sure to put you in a very giving mood.

The STX-80 prints whisper-quiet printouts. It features true descenders, foreign language characters and special symbols. It offers both finely detailed dot addressable and block graphics.

And you can give it with confidence knowing that it can run with virtually every type of personal and business computer.

The STX-80 printer from Star. It's the perfect gift for every computer user in your life. Especially if one of them happens to be you!

Enjoy your presents and have a happy and healthy holiday.



Computer Peripherals Division, P.O. Box 612186, Dalias/Ft. Worth Airport, TX 75261 (214) 456-0052

stx-80



Figure 3.

///'s Company

Z-80 memory map for the Votrax personal speech system.

features that stand out above the others. One was called Return of the Jenny or something like that. I had originally thought it was a documentary about a World War I fighter plane, but apparently not. Even so it was utterly enjoyable from a fantasy point of view.

The other, called War Games, opened my eyes a little to the ever expanding world of computer capabilities. I was totally unaware that an auto dial acoustic modem existed and I also discovered that people still use old computers. They really don't die, they just wind up in Hollywood.

Actually, it was the speech synthesis that caught me most, and I was on the verge of dragging out my old Votrax Type 'N' Talk when I stumbled on their ad for something called a Personal Speech System. To fill in any non-TNT aficionados, it was (is) an output device that took serial data typed at a computer or terminal in plain English and transformed it into spoken words. You needed a speaker and there were volume and rate controls on the front panel (you could vary the speed of the device from a slow monologue to a rapid collision of words). The unit itself was very small (its power supply was half its own size again) and although you couldn't get a "real" inflection out of it, it performed beautifully. For the time and the price, it was a marvel.

Enter now the Personal System and a few things have been changed. There is a built-in speaker, the rate control is gone, and the unit itself is about 12 inches long. Also, both parallel and serial ports protrude from the back. However, before I go on about how great it is, we'll get minor sore points out of the way.

First of all, there is still an inflection problem—the sounds emanating from the speaker seem not even remotely human.

Second, I waited expectantly, knowing that its parallel port would allow me to plug my UPIC into it and get talking. I was sadly mistaken. Votrax has taken it into their head to bring the parallel signals out in a DB-25 type connector, typically used

VOTRAX PROPRIETARY MODULE	000–7FFF
SYSTEM RAM	8000-8FFF
RESERVED FOR EXPANSION	9000-BFFF
PERSONALITY ROM	C000
UNUSED EPROM AREA	DFFF
PERSONALITY EXPANSION	E000-FFFF

Speech Control Character	@	
Features	@R	rate
	@(0-7)	inflection
	@A	amplitude
	@C	conversion mode
	@V	voice mode
Non-speech Control Character	•	
		musical tone channel
Features	!A	alarm set
	IB	baud set
	!E	envelope set
	IF	filter set
	IL	load
	IN	noise set
	IP	
	IT IT	prompt
	!U	tempo set
	10 !W	user program wait
		wait
Attention Control Character	Construction and the second	18
Features		connect I/O
	A CONTRACTOR OF CONTRACTOR	mode set
	[ESC]P	power up
	[ESC]Q	quit
	The second s	reserve memory
	[ESC]S	special characters
	[ESC]T	time set
	[ESC]V	speak version
Table 4. Summ	ary of con	strols.

· · · · ·	
TEXT	Standard English text (alphabet characters Aa to Zz, number characters
	0 to 9 plus other printable ASCII characters)
PHONETIC	ASCII characters representing phonemes
Exceptions:	Most other printable ASCII characters are treated as punctuation, with
F	the following spoken as indicated:
	# "number"
	\$ "dollars"
	% "percent"
	& "and"
	* "star"
	+ "plus"
	/ "slash"
	> "greater than"
	< "less than"
*	

in serial applications. If they had only one connector on the back, I could possibly forgive them for this. After all, IDS's printer series has been cursed this way almost from the beginning and I could understand Votrax saving the cost of another connector. But they have *two* anyway, and there are Centronicstype connectors available which mount to PC boards and take up about the same amount of space.

To their credit, Votrax can supply

you with a proper cable from the PSS, but I've lived with two standards throughout my computer life: Serial ports are female DB-25s (violated most notably by IBM and their Async Communications Card) and parallel cables from computers are typically terminated with 36-pin amphenol male connectors. Parallel ports are female versions of that connector (IDS aside). The type of parallel port really wasn't described in the ad, and I don't really think we need

-///'s Company

more disharmony anyway.

Speech data definitions.

Table 5.

Other than that, though, it is quite wonderful, and Figure 3 should give you a general idea why. A short time ago it was difficult to find a computer with a full complement of memory; now we have peripherals that equal or surpass that.

The PSS can be used either through a parallel port (as long as the cable conventions are met) using the standard UPIC driver or through the serial port using the RS-232 driver Apple supplies. Baud rates for serial communication (the speed at which the computer and the device converse) can be set by means of three of eight dual in-line switches recessed in the back panel. Choices range from 75 to 9600 bits per second.

Also available are switches to select either parallel or serial mode and the type of handshaking (for serial), either XON-XOFF, a software handshaking convention where a DC1 or



Table 6. Time control functions.

DC3 character is transmitted between the computer and the communicating device to indicate that the sending device should pause, or RTS (Request To Send), which is a hardware handshaking method.

Once connected, you can do a multitude of things with it providing you use the correct control codes (Table 4) and observe the simpler rules for pronunciation (Table 5). For one, you can access the built-in clock (for vocal output from the PSS only), or preset a number of announcements to be spoken at given times (Tables 6 and 7). You can produce eight predefined sound effects as simple as hourly chimes or as complex as the intrinsic music generator will allow. And speech is as involved as opening the driver we've made for it and printing to it.

When I brought it back to the office to pack up and return to Votrax,

Circle 93 on Reader Service card.

	FORMAT	DESCR	PTION
	[ESC]Thhmmss.	[ESC]	Attention character
	• •	Ť	Time control character
		hh	Hour
		mm	Minutes
		SS	Seconds
			Sequence terminator
	[ESC]!A#hhmmTEXT	[ESC]	Attention character
		1	Non-speech control character
		Α	Alarm control character
		#	Alarm number (0–7)
		hh	Hour
		mm	Minutes
		TEXT	Optional phrase to be spoken
			.Sequence terminator
	[ESC]Medsp.	[ESC]	Attention character
5		Μ	Mode control character
1		с	Clock chime (0–2)
			0-Verbal time on request
			1–Chime on ¼ hour
			2-chime & verbal time
		d	Delay time
			Time in seconds between the receipt of any two
			characters which, if reached, will cause all previous
	ж [.]		characters to be spoken. If set to 0, disabled.
			Serial output data length
		p	Parallel output data length
			0–8 data bits
			1-7 data bits, 8th bit = 0
			2-7 data bits, 8th bit = 1
	and a first state of the		Sequence terminator

A REPORTING SYSTEM FOR A SPREADSHEET DATABASE (for any VisiCalc[©] or Lotus 1-2-3[®] User)

Most database systems consider rows of data fields as records. The 3-D concept promoted by Abacus says to consider an entire report as a record. Therefore, visualize "pages" of reports stacked-on or scattered-around your desk; these would constitute your database.



With Viz-A-Merge (Namely-A-Merge System) you can "cut and paste" sections of spreadsheet reports together to form new reports - - Electronically!!! As a spreadsheet utility Viz-A-Merge allows you to combine sections, rows, columns, or single cells from any number of spreadsheet pages into one new report, or into an existing report, then recalculate selected formulas. For example, you could "cut" total year end columns from Department reports and the consolidated reports, then "paste" them together for overall company analysis. Or, you could place a total sales row into an income statement and recalculate all formulas.



With Viz-A-Con (Namely-A-Consolidation System) you can add 3-Dimensional capability to your spreadsheet program. As a Report Writer to your database, Viz-A-Con allows you to select records ("pages"), get sub-totals and totals for all number fields, and have customized labels on the final report. For example you can perform hierarchical consolidations (Dept., Div., Company) or time period roll-up (Day, Week, Month, Qtr., Year). You can consolidate up to 50 files in one process and you can tie together as many as 80 processes in one group. Then play "what if" with VisiCalc and regenerate all reports in one single step.

Each Product has a simple Question & Answer procedure to assist you in organizing your report processes. You can create a complete reporting network from a spreadsheet database. They have the ability to "remember" the steps they went through to create the final reports. You can use your spreadsheet program to recalculate new data, then use our products to regenerate all new reports in one single step. Also, you can set-up special formulas to calculate additional data fields within the new reports. You can customize titles, row and column headings, footnotes, etc. for each report.

Both products include sample sessions which are easy to understand, allowing the average person to learn them in only 15 minutes. They are both compatible with dBase II^{TM} (IBM), PFS Graph[®] and a host of popular products.

Abacus Associates is dedicated to producting products that allow users to create customized reporting systems tailored to the way they manually organize their data.

Please order either Viz-A-Merge or Viz-A-Con directly from Abacus Associates. Send your check or money order to Abacus Associates, 6565 W. Loop South, Suite 240, Bellaire, TX 77401, or credit card customers may CALL TOLL FREE (800) 547-5995, ext. 170. In Nebraska, (800) 642-9606, ext. 170.

Apple II, II + , IIe , TRS-80 I, III, IV\$ 99.95 Apple III, TRS-80 II/12/16, IBM-PC\$139.95 Add \$3.95 S & H per package.

Look for forthcoming 3-D application templates



!P#.	User Prompt
IPS TEXT.	Serial Computer Prompt
IPP TEXT.	Parallel Computer Prompt
	! Non-speech control character
	P Prompt control indicator
	# Prompt number (0–8)
	0-Ping 5-Interrogative
	1-Alarm 6–Bleep
	2-Big Ben 7-Charge!
	3-Error 8–Bang
	4-Ding Dong
	S Serial output
	P Parallel output
	TEXT String to be sent via the serial or parallel por
	. Sequence terminator

the product development head hounded me for three days to show him how it worked. I can't say it's perfect—there are times when some of the words are not *quite* clear, but the firm is trying, and has done skyrockets over the original Type 'N' Talk.

Hard Wars

It's not often that I'm overcome with anything, but this past month I

was totally overwhelmed. Through the grace of the powers that be and the cooperation of Apple Computer, Davong Systems and Xcomp Inc., I was blessed with a total 26 megabytes of hard disks to play with. Actually it wasn't play, it was all long, hard work that culminated in the following evaluation (right!).

My initial experiences with hard drives and the III were at first disappointing. After putting a few files on Table 7. Prompt controls.

them, I got a DIRECTORY FULL message. Apparently there is a primary directory limit of 55 files. Five megabytes is a lot of room and 55 files hardly touch it, so we can circumvent this idiosyncrasy by creating subdirectories to categorize the types of programs and data we'll be handling.

The first drive I received was the Apple hard disk, Profile. As one might expect, coming from Apple, it was the most naturally suited for the III in terms of appearance. The interface card carries the Apple logo, will mount in any of the slots in the III (be sure to assign the correct slot number with the System Utilities Disk) and provides a DB-25 connector that protrudes slightly through one of the rear slots. The drive itself can sit on the Apple's case with the Monitor III on top of that. Connection between the hard disk and the computer is from a DB-25 on the back of the drive via a



short length of ribbon cable. It's a 5M (five million byte) disk that can be formatted using the SOS Utilities (once the .PROFILE driver has been added).

I'd had it for about 18 days when my Apple III bit the dust. It was 212 degrees Celsius in my living room and the III had been on for three or four hours when, with an almost imperceptible "pffftt," it gave up its life and took the Profile with it. I felt sorry for the hard disk—after all, it had traveled back and forth across the country from reviewer to reviewer only to meet its sorry end at the hands of my beast. It had performed flawlessly until then.

I replaced the motherboard on the III and Apple shipped me a new drive, and for the remainder of its stay with me, it also performed above and beyond the call of duty.

"It was 212 degrees Celsius in my living room and the III had been on for three or four hours..."

I found Profile itself to have only one quirk which I found discomforting (on a scale of discomfortable, disagreeable and intolerable). On power-up, Profile does an internal check and surface analysis of the disk platters. While hard disks can usually take anywhere from 10 to 20 seconds to come to speed and be ready to use, Profile adds about 30 to 40 seconds to this for the surface verification, which can include the automatic transfer of data from a corrupt track to an available one. (The manual says it can take the drive up to a maximum of three minutes to be ready.)

The sore point there occurs if you have an application that transfers PREFIX\$ to the disk *after* Profile's LED shows a steady red light. Although it could possibly save some aggravation later on, it's a minor inconvenience and it can't be deselected. Of the three hard disks I looked at, only Apple had this feature. I imagine it's purely a judgment call as to whether or not you're willing to trade faster initial access speed for possible corruption of hard disk data (personally, I'd prefer the verification feature). Backup III, Apple's hard disk backup program supplied with Profile, was a little bit of a letdown. It works quite well, taking only 85 seconds to format and fill a floppy with a segment of the hard disk, and will give you a complete table of contents showing which disks contain what.

Backup options include full disk, filename, and last date selection criteria and although it would take 35

Circle 11 on Reade	r Service	card.		L			
Circle 11 on Reade		llma	TC				
(Ne)		HOM	do	r 🦾			
	2		ue				
GANT							
10		ce III)
L L		ie iS	5U(≥./′ N		William I Preside	
	tn	12 10					
We'll support	, servia	e and warran	ty every	thing		le ca fame	
we sell and s charge you fo		ehind it 100% Shipping or ha		on't			11 8
nor will we	א ונ	snipping or na	inanng,				1.1
penalize	2						18
you for							8
using a							
credit card.							
PF	INTERS	DOT MATRIX			MON	ITORS	
Epson RX 80	\$379.95	Gemini 10x	319.95	Amdek Color I+	\$299.95	USI Pi 2 green	149.95
Epson FX 80 Epson FX 100	539.95 689.95	Gemini 15x Gemini Delta 10	439.95 529.95	Amdek Color II Amdek Color III	439.95 359.95	USI Pi 3 amber USI Pi 4 amber	159.95 145.95
Okidata ML 82A	369.95	C. ITOH 8510	379.95	200 000 000 000 000 000 000 000 000 000	1.45.000000000	RE TOP 20	
Okidata ML 83A Okidata ML 92	559.95 439.95	C. ITOH 1550 Tally MT160	665.95 675.95	Bank Street Wr.	\$ 49.95	Screenwriter 2	82.95
Okidata ML 93	699.95	Transtar 315	479.95	Home Accountant	49.95	Multi-Tool	79.95
Okidata ML 84	959.95			dBase II PFS:File	399.95 79.95	Tax Mng. 1983 Versaform	129.95 249.95
whice means around the second	\$1149.95	Silver Reed		PFS:Report	79.95	Beagle Basic	24.95
C. ITOH 55 cps	1449.95	500 13 cps	419.95	Visicalc Multiplan	169.95 179.95	Apple Mechanic Double Take	21.95 24.95
Daisywriter	999.95	550 17 cps	619.95	Sensible Speller	79.95	DOS Boss	18.95
2000 33 cps	999.95	Brother-Dynax DX 15 13 cps	449.94	PFS:Graph Wordstar	79.95 239.95	Master Type Face Maker	29.95 26.95
FRANKLIN COMP	UTERS	HARD DISK S	YSTEMS		000040-0000-0	IERALS	
	\$ 789.95	Corvus 6mb	\$1749.95	ALS CP/M 2.2	\$139.95	Saturn 32k Ram Bd	179.95
Ace 1000 Pro Ace 1200	1199.95 1499.95	Corona 5mb Percom 5mb	1699.95 1499.95	CP/M 3.0	299.95	64k Ram Bd	269.95
Ace 1200 OMS	1709.95		1400.00	Smarterm 2	139.95	128k Ram B Synetix	d 379.95
	MOL	DEMS		Axlon Ramdisk 128k system	299.95	Flashcd 147kb	339.95
D. C. Hayes		Novation		320k system	679.95	Flashcd 294kb	
Smartmodem 300 Smartmodem 1200	\$219.95 499.95	Apple Cat 2 Smartcat 300	289.95 194.95	Gibson Light Pen Microsoft	249.95	Versacard Videx Videoterm wo/s	149.95
1200-B Internal	449.95	Smartcat 1200	459.95	Softcard	229.95	Videoterm w/ss	
Micromodem 2 w/Terminal Soft	269.95 299.95	SSM Modem Card	249.95	Premium II + Premium IIE	459.95	Ultraterm Enhancer	279.95
		Trans 1200	509.95	Quadram eRam	349.95 119.95	Wildcard Plus	109.95 139.95
INTE	RFACES	AND BUFFERS			FLOPPY	CONTRACTORS & UNIT	100.00
Grappler +	\$135.95	Quadram Microfaz		Rana Elite 1 163kb		Micro-Sci	
w/16k w/32k	179.95 199.95	w/8k w/16k	139.95 159.95	Elite 2 326kb	439.95	A2 143kb	259.95
w/64k PKASO	249.95 135.95	w/32k	179.95	Elite 3 652kb	549.95 329.95	A40 164kb A70 286kb	299.95 359.95
(FRASU	135.95	w/64k w/128k	194.95 274.95	Vista Duet 1/2 ht Quartet 1/2 ht	679.95	A143 572kb	449.95
		IESS CON	лриі		FREE HIPPIN	MasterCard	SA"
OF	PETERE	BOROUGH		3	HIPPIN	G	
12 School S	Street •	Peterborough,	NH 03458	ORDERS 0 800-84		QUESTIONS: 603-924-9406	

///'s Company -

Macroprint PLUS "The most versatile Hi-Res/Lo-Res graphics & text interface card."

Four Boards in One!

Not only do you get the more powerful MACROPRINT mode (with many new features such as screen editing) but MACROPRINT PLUS also emulates commands (switch-selectable) of Pkaso,[™] Grappler,[™] Apple Parallel[™] and Apple Dumpling[™] boards.

Zooms Up To 15 Times Size!

Simple commands allow zooming with the same or different scale factors in either direction (vert/hor) for part or all of Hi-Res page; inversion, rotation, change of margins, side-by-side dumps and much more.

MACROPRINT PLUS interfaces to popular makes of Centronics compatible printers (switchselectable) e.g. Apple Dot Matrix, Epson, C-Itoh, NEC, Gemini and Okidata. Use the same commands for all printer types when in MACROPRINT[™] mode!

Designed especially for Apple II/II+/IIe,[™] Franklin Ace[™] & other Apple compatibles.

Built-in Expansion Capability!

MACROTECH's unique design makes it the first printer interface card that can accommodate a larger EPROM (i.e. up to 256K program chip!) as made available. This means that new utilities/ features can be added as later options such as our famous MACRODISK[™] and SPEEDISK[™] memory utilities.

Suggested Retail price US\$179. For more information contact your dealer or MACROTECH. Dealer and distributor inquiries most welcome.

Macroprint Plus, Macrodisk and Speedisk are TM's of Macrotech Computer Products Ltd., Pkaso TM of Interactive Structures Inc., Grappler TM of Orange Micro Inc., Apple Dumpling TM of Microtek Inc., Apple II/IH-/Ile, Apple Parallel TM's of Apple Computer Inc., Franklin Ace TM of Franklin Computer Corporation.



disks to completely back up Profile (the data is *not* stored in the normal SOS directory fashion), that's only a small tradeoff in having the facility available.

What is irking, though, is that when Backup III finds an error (a bad sector on a destination disk, for instance) it aborts. If you were happily backing up three megabytes of information, had gotten to the two and a half point, and Backup III determined that the floppy you just put

"If I ever use half of the material they provide..."

in was bad, it would stop. You'd have to start the whole thing over again from the beginning (my Waterloo was on an 18-disk backup procedure; I got to number seven and it stopped). Also, the documentation notes that a situation could arise where Backup III can create a set of disks that will not be restorable.

Although Apple's documentation writer doesn't detail the how's and why's of it beyond the fact that it is a memory size difficulty, the problem is confined to 128K machines (there are some of us who still have them), in which case files would be restored by pathname rather than in bulk. I would presume that table of contents for the saved files would be too large to fit into memory, but don't quote me on it.

Next on the list was the Davong 5M unit. Of all, the documentation for that system was the most intense. If I ever use half of the material they provide, it will probably be too much for me. That is not to say that it shouldn't have been there, I'm actually very glad it is. In fact, they even document how to install a drive that isn't necessarily from Davong, using their interface card and software, providing you know the specifications for the drive in question. With the exception of a missing figure 2 that showed the cable orientation for the card, it is most well done.

The hard disk system itself is the most massive of the three, and also the most attractive. It comes with a strain relief attachment for the III's slot, and the interconnect cable is rfi (radio frequency interference) protected. There are a host of additional connectors on the back of the drive which are not documented and I can

"Davong is very helpful in making sure you optimize the amount of space you need."

only guess at whether or not they are supported for the Apple III (the same drive, by interchanging interface cards, can be used on a multitude of computers).

The only problem I have from a hardware point of view is that the Davong system *must* be turned on for the III to boot. If not, the screen fills with garbage and it locks up. Included in this proviso is the elapsed time between turning on the disk and the Apple. You must allot sufficient time for the drive to come to speed or the same problem will arise.

The extent of this inconvenience depends entirely on your machine habits. My CP/M work is done entirely to floppy and there are times when I use the Utilities to format 10 or 20 disks. During these periods I don't need the hard disk to be active, but it must be if I want to use the machine.

Considering that the hard disk is offered in a variety of sizes, Davong is very helpful in making sure you optimize the amount of space you need. Their system may be partitioned into smaller storage units through the install program to a maximum of four divisions per driver file. If more are needed, another copy of the driver is loaded and the device names (the

Adds 64 to 128K to your Apple II/ MACROTECH Computer

Adds 64 to 128K to your Apple II/ II+/IIe.[™] MACROMEM-3 is used automatically by programs like MAGICALC[™] spreadsheet for extra file space and speed! MACRO-MEM-3 also operates as a 16K language card in an Apple II/II+ when installed in slot 0 for Pascal and other programs. MACROMEM-3 uses no cable!

Accompanying Software includes these powerful utility programs:

1. MACRODISK[™] – Disk Emulation

Enables the board to emulate a disk drive for high speed access in either DOS 3.3, Pascal, or CP/M.

2. SPEEDISK[™] -Disk Access/Backup

No more need to load and save files to/from memory board as with RAM-Disk programs. With SPEEDISK, disk access speed nears that of RAM board access time plus all new data is automatically backed up on disk!

3. MACROSPEED[™] – Disk Duplication

up disk duplication dramatically!

Use the memory board to speed

Products Ltd. also offers DISKU-LATOR[™] (64–512K) for those requiring more than 128K. For smaller requirements, MACROMEM-1 (16K) and MACROMEM-2 (32K) are also available. Contact your dealer or MACROTECH for more information. Dealer and distributor inquiries

most welcome.

Macromem, Macrodisk, Speedisk, Macrospeed, and Diskulator are TM's of Macrotech Computer Products Ltd. Apple II/II+/IIe are TM's of Apple Computer Inc. Magicale is a TM of Artsci Inc.

MPUTER PRODUCTS LTD

Innovative Enhancement Technology

1370 Marine Drive, North Vancouver, Canada V7P 1T4 (604) 984-9305

PRO-MODEM 1200

Circle 268 on Beader Service card

It's about time.

CTS INCORPORATED

Time for your computer to make the telephone connection – with an intelligent, full 212A 300/1200 baud modem – with a real time clock/calendar – and with the capability to expand into a complete telecommunications system. It's time for PRO-MODEM 1200. Much more than just a phone modem:

When you're on-line, time is money. PRO-MODEM telecommunication systems help you save. By monitoring the duration and cost of your phone calls. And by sending and receiving messages, unattended, at preset times when the rates are lower. with or without your computer.

Compare the \$495 PRO-MODEM 1200 with any other modem on the market. For example, you'd have to buy both the Hayes Smartmodem 1200 plus their Chronograph for about \$950 to get a modem with time base.

PRO-MODEM 1200 is easy to use. A convenient "Help" command displays the Menu of operating command choices for quick reference whenever there's a question about what to do next. Extensive internal and remote self-diagnostics assure that the system is operating properly. Some of the other standard features include Auto Answer, Touch Tone and Pulse Dialing, and Programmable Intelligent Dialing. PRO-MODEM does more. It lets you build a full telecommunications system with features like Auto Dialer, Incoming and Outgoing Message Buffering, Business/Personal Phone Directory, Programmable Operating Instructions, a 12-Character Alpha-Numeric Time and Message Display, and versatile PRO-COM Software. PRO-MODEM commands are Hayes compatible so you can use most existing telecommunications software without modification.

There's much more to the PRO-MODEM story. See your local dealer for complete details. He'll show you how to save time. And money.

Prometheus Products, Inc., 45277 Fremont Blvd., Fremont CA 94538, (415) 490-2370



default is .H1, .H2, .H3, .H4) are changed to reflect the difference.

Davong also supports backup of its hard disk to floppy and I have one minor and two major criticisms about the way they do that. Upon entering the backup program, you are asked to place a formatted floppy in the destination drive. Logical as it may sound, this request is made before a destination drive is selected. When that message appeared I questioned whether or not the program had a bug and had picked up some erroneous information, I removed all floppy disks, pressed "any key" as the prompt advised, and crossed my fingers. Naturally it came back with entry prompts for source and destination drives, but there was a fine moment of anxiety that I could have lived without.

Part of the above should also hint at one of the major criticisms. The backup program does not do formatting and most times you are left to guess how many disks you need until you run the program. Should your guesstimation be wrong, you'll have to reboot the System Utilities disk and format the rest.

Additionally, it appears as though the backup operation is a volume move, and, in fact, Davong states that it cannot be used for subdirectories or individual files. Given a 2M partitioned surface of their hard disk that might contain one 600K file, enough formatted floppies for the entire two megabytes must be provided. It's a bit awkward.

Awesome

Last of all was the disk system from Xcomp. I must honestly say that I had never heard of them before and initially visions of third or fourth rate merchandise danced in my head. That is definitely *not* the case.

They were trusting enough of me and their product to send along a 16M hard disk system. I had never seen one before and I won't hesitate to say I was awed. It was no larger than any of the others—in fact I was surprised that it was actually a little narrower than Profile although somewhat taller. The interface card bore the initials SVA, which I presume to be Sorrento Valley Associates, a longstanding manufacturer of 8-inch and other cards for the Apple II.

Physically, the system is set up as two 8M volumes. This is *not* changeable. One of the volumes can be write-protected by means of a front panel switch; this allows one of the volumes to be the backup for the other. This may or may not cause problems, depending on a few things.

As it arrived from Xcomp, the drive was already conditioned (note I did not say "formatted") and ready to be formatted by a Utilities disk with their driver. The format procedure is quite rapid (to gauge size compared with formatting time, the Xcomp unit is the fastest of the three tested, formatting 8M in about the same time Profile formats 5M). However, should you accidentally crash the drive (as I did, but not accidentally), there are a few surprises.

By using Backup III to copy files from the first 8M to the second, I destroyed what appears to be an information file containing data about the hard disk system; this file is checked whenever either drive is accessed. SOS utilities couldn't reformat either of the two surfaces because the driver routine could no longer analyze this information block. This meant that the drive had to be reconditioned (all surfaces checked and verified for data retention ability and a new "control" block written).

In and of itself, that is no problem-Xcomp provides the needed utilities; I would presume, though, that they are somewhat new to Apple III conventions. The conditioning routines are Pascal programs run from Apple II emulation (Apple has an emulation mode Apple II Pascal runtime package) and that's not really a problem. They work. The method used is to check each of the slots to find the hard disk interface card. However, some Apple III boards, when initialized (and that is how the program determines whether or not the correct board is selected), must see some response from the physical

device to which they are connected.

Such is the case with my PKASO board. When the program went out to find the hard disk card, along the way it passed through my printer card. My printer was not on. The program hung up. Luckily, Interactive Structures has built several warning flags into their card that display on the lower right corner of the screen when a printer problem is noticed. I saw the indication for "printer off line" flashing at me, so I turned the printer on and the program chugged right along correctly finding the hard disk slot.

Conditioning 16M is not something you want to do if you're pressed for time, believe me. It takes almost four hours to read and verify every little bitty section of the disk. Under normal conditions, you will never have to do that. You can back up the first eight megabytes to the second and trust it (Xcomp does not have a hard-to-floppy backup, but at last note there was a streaming tape device in the works).

The only hardware complaint I have is about the interface cable. The connection to the card leaves the cable routed toward the front of the Apple III, and it must be looped back to correctly exit from the slot. This can play havoc with adjacent boards, and the sharp solder connections often found there may puncture the cable, causing a short.

One other small complaint is that I couldn't fill the disk up. Try as I might, I dumped everything I had on it, backed up Profile to the other eight megabytes, and it still smiled and asked, "What's next?"

And Xcomp the company, although it provides no real backup for its hard disk, although its touch on the III does appear to be fledgeling, is definitely on my recommended list. The Xcomp people are easy to talk to and the company is responsive.

Davong took three days to get back to me on a question I had, one that prevented me from using the system. In fairness to them, they prefer to work through their dealer network, using dealers to field questions and provide primary support.

-///'s Company-

Apple sometimes is left out when support is discussed. I expect a lot from them, and they have yet to let me down when it comes to answers I need for this column. By assumption and first-hand information, I know that this is the same level of support they have for their dealers when questions arise. I just wish more Apple dealers would take advantage of them.

Conclusions

As technology becomes more sophisticated, reviews like this become more and more difficult to do. None of the drives failed, they are all relatively quiet in operation, and they all extend the capability of the III to stellar levels. On a strictly subjective level, I would rank them Xcomp, Apple and Davong, with such a small difference between them that the final judgement did, indeed, have to be subjective. Apple got first honors in professionalism, Davong in mechanical excellence and Xcomp in direct user friendliness. Now if the three of them could get together....

Of the three, only the Apple unit has an "on" light, which, given the silence of the drives, I happen to think is essential. None of them have a valid backup system for critical information, although the Xcomp unit comes closest. Had they provided 8M of removable hard disk (to prevent accidents) with the 8M fixed, they would have earned my undying praise. Apple got a demerit for not yet introducing a larger capacity hard disk (across the board, not just for the III). Davong, at one point in the drive installation, asks the user to determine what type of hard drive is connected. This isn't a difficult procedure, but I shudder to think of the possibilities. And that's the way it

went. Little, mundane (except for the backup) points that could be and should be refined.

Ho Ho Hope

Soon, a somewhat rotund but nevertheless jolly man, dressed all in red, mounted on a red sleigh led by eight horned quadrapeds, will put in an appearance in your home. Some say there really isn't such an entity, but we know different. Where there is magic in the heart, there is the possibility of all things. I hope, when he arrives, he'll leave you the most precious of all gifts and that you'll enjoy it throughout the year. (By the way, this applies to everybody. I have it on very good authority that Mr. Claus is nonsectarian-just don't forget the cookies.)

For the time being, enjoy the holidays.

Ciao bene, AppleAmerica!

```
Circle 400 on Reader Service card.
```



Last week, it cost over a hundred dollars to get your Apple II+[®] to talk to you. Well over a hundred dollars, in fact.

This week, the price has dropped dramatically. To \$39.95.

Speak Up! is a machine language, voice synthesis program for your Apple II+ computer. It's 100% software and requires no hardware, doesn't fill up an expansion slot, and doesn't need a B.S. in electrical engineering to use. There's *nothing* else to buy. And, best of all, text-to-speech conversion makes it simple to make your BASIC programs talk! Easy to use, **Speak Up!** will make your computer a real chatterbox — without sending you to the poorhouse.


Checks are accepted without delay and WE pay postage!



Call toll-free, 24 hours: 1-800-334-0854, ext 890 (except from North Carolina)

Talk really is cheap!

(Apple II+ is a registered trademark of Apple Computer, Inc.)



A teacher for the Apple

Meet Lee McFadden, your personal guide to the Apple //e. Softalk Magazine has praised Lee's audio cassette tapes as "a superior way to learn about an Apple." And Apple itself chose them to train its own field sales reps.

The reason? FlipTrack's carefully sequenced cassette lessons let you learn in the most natural way possible-by sitting down with a knowledgeable friend. Even if you have never touched a computer, in just 3 step-by-step sessions you will learn to:

- · Use each special key and essential command
- · Load and run programs
- · Save programs and data
- · Copy programs and diskettes
- · Protect and modify programs And much more!


In short, you will be able to use existing programs with confidence, as you enter your own data, organize your files and understand the principles of what you and your computer can do. If you later decide to take up programming, you'll have the solid background necessary.

A Proven Teaching Approach

With interactive FlipTrack cassettes, you learn by doing. No reading required. You learn at your own convenience, at your own pace, on your own computer-like having a personal tutor "talk you through" each procedure.

You work directly with Apple's own 3.3 System Master and Sample Programs diskettes, trying the commands and programs you want to master, and seeing the results. No secondhand simulations.

Best of all, the patented FlipTrack format of the tapes lets you choose the subjects that interest you, covering as much or as



little detail as you want. And a fully indexed Operator's Guide provides an invaluable, on-going reference.

Moneyback Guarantee

Order from us on a 15-day "right of return" basis. Try a lesson or two yourself. Share them with others-friends, family, students or staff. If you're not delighted at how quickly and easily you begin to learn, simply return the program in its original condition for a full refund. No questions asked.

To Order:

Drop by your local dealer for a demonstration. Fill out the coupon below, and mail it. Or Visa and MasterCard holders may order TOLL FREE:

(800) 222-FLIP

In Illinois, call (312) 790-1117.

Other tested "how to" courses from FlipTrack:

Computer Operation

Apple //e	\$57.00
Apple II Plus	
Apple ///\$	110.00
IBM PC	\$57.00
IBM XT	\$75.00
Franklin Ace 1000 .	\$57.00

Word Processing

□ WordStar □ WordStar &	\$57.00
MailMerge	\$75.00
□ AppleWriter □ EasyWriter II	\$57.00 \$57.00

Spreadsheets

□ VisiCalc	\$75.00
□ SuperCalc	\$75.00
□ Multiplan	
□ Lotus 1-2-3	\$75.00

Operating Systems

CP/M						•			•		\$60.00
CP/M-86	•	•	•	•	•	•	•	•	•	•	\$75.00

FlipTrack Learning Systems acknowledges the trademarks above as belonging to the com-panies whose products they describe.

Learn how to operate your Apple IIe by listening to a friend.

□ YES. Please rush me the courses I've checked above. I understand that if I'm not delighted, I may return any course undamaged within 15 days for full refund. No questions asked.

- □ Check enclosed. (Include \$2.50 for shipping. Illinois customers add 5.5% sales tax.)
- Charge my credit card:
 - □ VIŠA □ MasterCard No.

Expires _____

	[h]
$\boldsymbol{\succ}$	
Fli	nTrack*
Learr	pTrack [®]

Dept. IC-F 999 Main, Suite 200 Glen Ellyn, IL 60137 (312) 790-1117

Address _
1000

City _

Name _

_____ State _____ Zip ___

Signature ____

Outside USA, add \$10 per unit.

Bent on Business

by Gregory R. Glau

Ratios, Etc.

Merry Christmasl This twelfth issue of *inCider* should arrive just before most small business owners end their fiscal year. Soon we'll have the year end statements that tell us how well (or how poorly) we managed our businesses last year, along with all sorts of figures and percentages that we may or may not use for statistics, graphs, and so on.

It's a funny thing about businesspeople—once you own a business, you're automatically expected to understand all those facts and figures your accountant comes up with. When the banker or accountant mentions the *quick ratio* or *acid test* or the *Use of Funds Report*, they assume you understand what they mean. While some business owners had college training, too many of us didn't, so we've had to learn the hard way—by trial and error.

So now you might understand that current assets should be about two times what current liabilities are, that overhead should be about X percent of sales, that your accounts receivable total should be roughly twice that of what you owe, and so on; through *experience* you've come to agree with what the experts say in their books.

Your Apple can be a terrific tool for this kind of analysis. In any spreadsheet program or even in a little homegrown Basic program, you can enter formulae and financial data for your business and let your Apple do all the calculations. You can even design screen displays and printouts to determine what the proper ratios should be, so you can compare yours to the ideal figures.

When you get your year end statement this year, examine the parts of your business you may never have examined before. Let your Apple do the math and perhaps you'll learn something that will help you next year.

\$\$\$\$\$\$

One thing dear to all our hearts is *cash*. Without it, business stops. Calculate your working capital by subtracting current liabilities from current assets—deducting anything you owe on a short term basis both from cash *and* anything you could quickly convert to cash. One similar ratio is suggested in *The Analysis of Financial Statements* (by Leopold Bernstein, published by Dow Jones-Irwin). It's a measurement of your financial liquidity:

Cash + Cash-like Assets Total Assets

Total A

The higher this ratio is, the more liquid your current assets are. In effect, this ratio asks, "What percent of our total assets comes from our current assets—the ones we can change quickly into cash?" Obviously, if all of your assets are in cash (or its equivalent), you'd be very liquid in terms of capital. As this ratio decreases, you'll find that you may experience cash problems.

If you have a total of \$20,000 in current assets (cash and cash equivalents) and \$100,000 in total assets, this ratio would be .20, or 20%. If you had \$40,000 in current assets, this figures rises to .40, or 40%. The higher the figure, the more liquid is the state of your assets.

On the ugly side of the ledger, your accounts payable total represents what you owe. One helpful ratio associated with payables is this one from the same book:

Accounts Payable/ Purchases 365

This ratio measures current payables—not those overdue. For example, let's assume your total purchases last year were \$180,000 and your year end accounts payable total \$20,000. With the above formula (the 365 stands for days in the year), you end up with:

20,000/ 180,000/ 365

When you divide 180,000 by 365 you get 493—the dollar amount of inventory you purchased each day last year. When you divide 493 into current payables of \$20,000, you get 40—your accounts payable total representing forty days worth of purchases.

What if your current accounts payable total \$40,000? Your formula is:

40,000/ 180,000/ 365

This indicates your current accounts payable total represents 81 days worth of purchases—an amount definitely older than it should be.

Along this same line, your financial statements should list the total cost of goods sold and your year end inventory. Ideally, your Apple should average your starting and ending inventory amounts, and if you have monthly figures, your total and average for the year.

Whenever a business has inventory, the only way it can create a profit is to sell the products—the more items sold, the larger the profit (at least that's the way it should be). The secret, then, is to *turn* your inventory as often as possible. A ratio

Address correspondence to Gregory R. Glau, PO Box 1627, Prescott, AZ 86302.

noted by Albert Lowry in *How to Become Financially Successful by Owning Your Own Business* (published by Simon and Schuster) is:

Cost of Goods Sold

Inventory

If your total cost of goods sold last year was \$120,000 and your average inventory was \$10,000, you're turning your inventory 12 times a year. If you have \$20,000 worth of things on your shelves, you're moving your inventory only six times a year.

Compare this ratio with other years. Did you turn your inventory more last year than usual, or less often? A slowdown is a danger sign products are sitting in your warehouse, rather than moving.

In How to Read a Financial Statement (published by John Wiley & Sons), John Tracy suggests that rather than comparing profits to sales (as we all do), you should compare profits to total assets:

Operating Profit Before Taxes Total Assets

If your business shows a net profit before taxes of \$20,000 and you have total assets of \$100,000, the amount you earned based on the assets you have *invested* in the business comes out to .20, or 20%. If you had a net profit before taxes of only \$5,000, you only earned five percent on your assets; it might be better to take those assets and invest them elsewhere.

Tracy and Bernstein both suggest you examine the relationship between what your business owes (your total liabilities) to the total amount invested in the enterprise (usually listed on the balance sheet as owner's or stockholder's equity). Here's the formula:

Total Liabilities Owner's or Stockholder's Equity

Include *all* debt and *all* equity (including what are called "retained earnings") to get a proper comparison.

Imagine your business has total liabilities of \$100,000 and owner's equity is \$200,000. Your formula is:

100,000 200,000

This gives you a .5 ratio, meaning you have two dollars of equity (investment) in your business for every dollar you owe. Generally, this ratio should stay below 1—otherwise, your creditors have more invested in your business than you do. This is another ratio that deserves to be examined on a comparative basis—how did you do last year compared with prior years?

Finally, Al Lowry suggests an interesting ratio that compares your long-term debt to the net value of the building(s), property and equipment you use in your business. Generally speaking, businesses finance longterm purchases either through equity financing (sell some more stock) or through long-term borrowing. Shortterm loans are fine to solve cash flow fluctuations. But avoid using longterm financing to handle your dayto-day cash requirements. The cash gets spent, but the long-term obligation remains, and must be repaid. Here's the formula:

Net Value of Building(s) + Property + Equipment

Long-term Debt

As long as the top figure is larger than your debt total, this ratio is acceptable. If what you owe on a longterm basis begins to exceed what your fixed assets are, the ratio is warning you that you're trying to solve everyday cash flow problems with longterm money.

Things to Remember

Keep in mind that ratios are indications of a particular financial condition. There aren't any steadfast rules that apply to every business; since conditions change every year for every business, any ratio should be considered as just a guide. But like a danger signal in medicine, financial ratios often can point out trouble in your business.

It's also important to examine ratios you use over extended periods of time. Surprisingly, each specific comparison will usually produce figures close to those from other yearsdanger arises only through wide value swings.

Watch for percentages rather than raw figures. Don't be like the business owners who thought they were golden because they kept working capital at a \$25,000 level. However, each year their sales went up, their operating capital—as a percent of sales—became lower and lower. Suddenly they had plenty of sales, but not enough available cash to support them. If they'd examined their working capital in relation to sales as a ratio, they might have noticed the trend before it was too late.

Try some of these unusual ratios on your upcoming financial statement. Let your Apple do the hard work and you'll learn something important and helpful about your business, so next year will be even better!



Pascal-

'Tis the Season To be Graphic

by Maria DeMarco

rees are a perennial subject for computer scientists. The Christmas variety, however, is appropriate only during the holiday season.

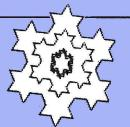
Preparing a Christmas card on the computer does not necessarily mean it has to look like something out of a geometry textbook. Using both the computer's ability to duplicate any kind of pattern and Apple Pascal's Turtle graphics, I managed to create some interesting artistic effects.


In my Pascal program XMASTREE (Listing 1), procedure START, which includes a call to procedure FILL, creates the canvas on which I will create my trees. A pencolor of BLACK1 is used for the area I will be drawing on, and GREEN is used for the outline.

Procedure TREE is a main procedure, with two nested procedures procedure BRANCH and procedure Y. Procedure TREE (beginning at BEGIN (*TREE)) calls procedure BRANCH and passes it an integer value of 70, which is stored in its local variable called NO. Procedure BRANCH, in turn, calls procedure Y, the basic building block for the trees. Procedure Y also has a local integer variable called LEN which accepts whatever integer value is passed to it from procedure BRANCH.

The procedure TREE uses a pencolor of NONE to move to the correct position on the screen, and then sets a pencolor of WHITE. White gives the finest lines possible, whereas the colors give a wider line so that they may show up on a color television screen. Even on a black and white monitor you will notice a contrast between the tree and its green border.

The main program, as in most Pascal programs, is quite short, leaving most of the drudgery to the proce-





dures. The integer variable HEIGHT is set to 30 in the main program and is left at this value for the duration of this version of my tree program. The Boolean variable called FOREVER is used to keep the menu repeating ad infinitum.

The main program presents the menu of choices for selecting your Christmas tree, passes on instructions according to your choice, and returns you safely to the menu to make another selection. Thus, it supervises from below all procedures mounted on its responsible shoulders.

The case command in the main program calls the appropriate procedure, depending on the option you have selected. It also sets the appropriate values for the integer variables SIZE, used by the BRANCH procedure, and SCALE, which is needed by the Y procedure. Each tree begins with the START procedure, which creates the canvas, and ends with the FINISH procedure, which puts on the finishing touches.

Once you decide which tree you want to take home, enter a "4" to exit the program. This will execute the GOODBYE procedure, which includes an Exit(Program) command.

Note that CLSCREEN is not a builtin Pascal function, but rather refers to my procedure CLSCREEN which makes the current text lines scroll up out of sight, leaving a clean slate for the menu display. Nor are IN-VERSE and NORMAL Pascal intrinsics, though they are available as commands in Applesoft Basic. These two variables have been defined as type CHAR at the beginning of the program,

Address correspondence to Maria DeMarco, 641 Bathgate Drive, Apt. 210, Ottawa, Ontario, Canada K1K 3Y3.

Listing 1. XMASTREE.

```
PROGRAM XMASTREE;
  USES TURTLEGRAPHICS;
  VAR SCALE, I, J, K, HEIGHT, STX, SIZE: INTEGER;
      CH, NORMAL, INVERSE: CHAR;
      SEL: INTEGER;
      FOREVER: BOOLEAN;
      TEST:REAL;
  PROCEDURE CLSCREEN;
  VAR LINE:1..25;
  BEGIN
    FOR LINE:= 1 TO 25 DO WRITELN;
  END:
  PROCEDURE FILL;
  BEGIN
    VIEWPORT(0,279,0,191);
FILLSCREEN(GREEN);
    VIEWPORT(25,255,1,190);
    FILLSCREEN (BLACK1);
  END;
  PROCEDURE TREE(HEIGHT:INTEGER);
  VAR I, P1, P2: INTEGER;
    PROCEDURE BRANCH(NO:INTEGER);
    VAR I, A, B: INTEGER;
      PROCEDURE Y (LEN:INTEGER);
      BEGIN
        TURNTO(-90);
        MOVE(LEN*SCALE):
        J:=TURTLEX; K:=TURTLEY;
        TURNTO(-45);
        MOVE(ROUND(LEN*SCALE*TEST));
        A:=TURTLEX;
        B:=TURTLEY:
        MOVETO(J,K);
        TURNTO(-90);
        MOVE(LEN*SCALE);
        MOVETO(J,K);
        TURNTO(-135);
        MOVE(ROUND(LEN*SCALE*TEST));
      END (* END Y*);
  BEGIN (*BRANCH*)
    Y(SIZE):
    P1:=A;
    P2:=B;
    PENCOLOR(WHITE):
    FOR I:= 1 TO NO DO
      BEGIN
      IF TURTLEY<(190-HEIIGHT) THEN EXIT(BRANCH);
      Y(2);
      END;
  END;
BEGIN (*TREE*)
    BRANCH(70);
    FOR I:= 69 DOWNTO 0 DO
                                            Listing continue
```

BLACKJACKPRO



This is not a game.

Introducing BLACKJACKPRO. The computer aided learning tool that teaches you to BEAT THE HOUSE.

BLACKJACKPRO is not a game. It is serious business.

This tutorial will teach you the probability based system that expert players have been using for years.

Phone orders may be placed 24 hours a day by calling (212) 582-2006 or (613) 594-7855, or toll-free at 1-800-223-6015. Mail orders and requests for information should be sent to SKILLWARE CORPORATION

Applied Probability Dept., 2nd Floor

314 West 53rd Street New York, New York 10019 BLACKJACKPRO is a trademark of SKILLWARE CORPORATION. IBM, APPLE II, and TRS-80 Colour Computer are registered trademarks of International Business Machines Corp., Apple Computer Inc., and Tandy Corp. BLACKJACKPRO simulates actual game situations to condition you to make the right play effortlessly.

By patiently correcting your mistakes, BLACKJACKPRO teaches you the multi-level decision-making process that will make you a lifelong winner. BLACKJACKPRO will pay for itself. You will be a WINNER and go UNDETECTED. The introductory price is \$75. Versions are now available for the IBM PC[®], APPLE II[®], and TRS-80 Colour Computer[®]. Why wait? We're ready to take your order.

Please send me BLA	TRS-80 Co. Co. Diskette	\$75. each. TRS-80 Co. Co. Cassettes
MasterCard Signature		gladly accepted (\$2.00 additional). Please allow two weeks for personal checks to clear. N.Y. State residents please

SKILLWARE CORPORATION

Listing continued.

and then set equal to CHR(20) and CHR(18), respectively, in the main program. After making these assignments, they can then be used in print statements, like so:

WRITE (INVERSE, ENTER SELECTION); These ASCII values can be used for IN-VERSE and NORMAL in Pascal 1.1.

A building block approach also can be used to create the snowflakes—

"The SNOW program can be modified to create snowflakes of many sizes at random screen points for a truly white Christmas."

without which Christmas wouldn't really be complete. Because the techniques used in the program SNOW are similar to those in XMASTREE, you don't need a blow-by-blow description of the program (Listing 2). When you run this program, you will see the following message on the screen:

SCALE: INTEGER 1-10

Entering a whole number in that range will set the size of the snowflake. When you have seen enough of a particular snowflake, press any key and you will be returned without ado to Textmode. The following message then will be displayed:

TO CONTINUE PRESS Y

Pressing Y will let you try creating a snowflake of a different size.

The snowflakes show the output from the SNOW program, using the integer values of 9 and 5. It's more fun watching Mother Nature dynamically at work on the screen than seeing the static printout; the same applies for the Christmas trees.

The Snow program can be modified to create snowflakes of many sizes at random screen points for a truly white Christmas.

I wish you a very Graphic Christmas and a Happy New Year. ■

```
BEGIN
      IF P2<(190-HEIGHT) THEN EXIT(TREE);
      PENCOLOR(NONE):
      MOVETO(P1,P2);
      PENCOLOR(WHITE);
      BRANCH(I):
      END:
END:
PROCEDURE START;
BEGIN
  INITTURTLE;
  FILL;
  MOVETO(STX, 190);
  PENCOLOR(WHITE):
END;
PROCEDURE FINISH;
BEGIN
  PENCOLOR(NONE);
  MOVETO(STX, 190-(I*HEIGHT-60)):
  PENCOLOR(WHITE);
  TREE(HEIGHT*I);
END:
PROCEDURE TREE1;
BEGIN
  TEST:=2:
  TREE(HEIGHT):
  FOR I:= 2 \text{ TO } 6 \text{ DO}
    BEGIN
      TEST:=TEST+2;
      IF I= 6 THEN TEST:=1;
      FINISH:
    END;
END;
PROCEDURE TREE2;
BEGIN
  TEST:=1.5;
  TREE(HEIGHT);
  FOR I:=2 TO 6 DO
    BEGIN
      CASE I OF
      2:TEST:=1.5;
      3:TEST:=2.5;
4:TEST:=4;
      5:TEST:=9;
      6:TEST:=1
      END (*CASE*);
      FINISH;
    END;
END;
PROCEDURE TREE3;
BEGIN
  TEST:=0.5;
  TREE(HEIGHT);
  FOR I:= 2 \text{ TO } 6 \text{ DO}
    BEGIN
      CASE I OF
      2:TEST:=1;
```

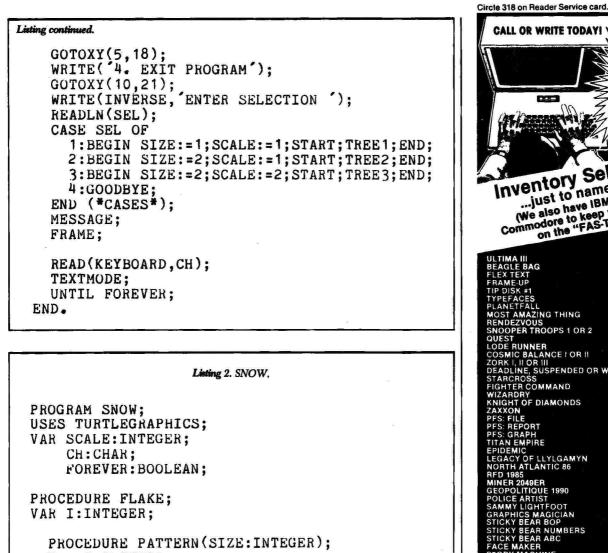
Listing continued

Circle 317 on Reader Service card.



```
Listing continued.
          3:TEST:=2;
          4:TEST:=4;
          5:TEST:=9:
          6:TEST:=1;
          END(*CASES*);
          FINISH:
        END:
   LND;
   PROCEDURE FRAME;
   BEGIN
      PENCOLOR(NONE);
      TURNTO(0);
      MOVETO(25,1);
      PENCOLOR(WHITE1);
      MOVE(230);
      TURN(90)
      MOVE(189);
      TURN(90):
      MOVE(230):
      TURN(90);
      MOVE(189);
    END;
    PROCEDURE MESSAGE;
    BEGIN
    PENCOLOR(NONE);
      MOVETO(52,160);
WSTRING('MERRY');
      MOVETO(38,145);
      WSTRING( 'CHRISTMAS');
      PENCOLOR (NONE);
      MOVETO(191,160);
WSTRING( 'HAPPY');
      MOVETO(181,145);
      WSTRING( 'NEW YEAR'):
    END;
    PROCEDURE GOODBYE;
    BEGIN
    CLSCREEN;
    GOTOXY(5,5);
    WRITE(NORMAL, THAT'S ALL FOLKS');
    EXIT(PROGRAM);
    END;
    BEGIN (*MAIN PROGRAM*)
      FOREVER:=FALSE;
      HEIGHT:=30;
      STX:=139;
      NORMAL:=CHR(20):
      INVERSE:=CHR(18);
      REPEAT
      CLSCREEN:
     GOTOXY(12,2);
WRITE(INVERSE, CHOOSE YOUR TREE');
      GOTOXY(5,6);
      WRITE(NORMAL, 1. DISPLAY TREE1');
      GOTOXY(5,10);
      WRITE( 2. DISPLAY TREE2 );
      GOTOXY(5,14);
      WRITE('3. DISPLAY TREE3');
```

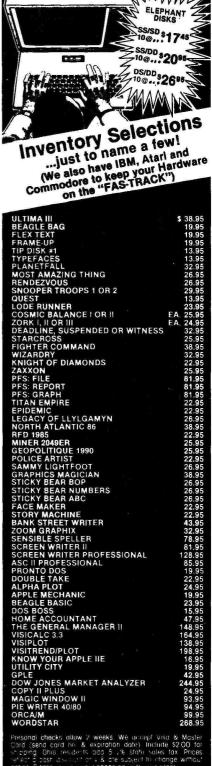
Listing continued.



VAR I:INTEGER; PROCEDURE TRI; BEGIN MOVE(SIZE*SCALE);

Listing continued.







Circle 404 on Reader Service card. SAVE AT ELEK-TEK ON PRINTERS **HUGE SAVINGS ON** ALL EPSON PRINTERS **MX 80 FT** MX 100 FX 80 FX 100 CALL FOR SUPER LOW PRICES **EPSON RX-80** 275.00 8750 Ribbon Cartridges for Epson 80 Column Printers 4 00 8755 Ribbon Cartridges for Epson 132 Column Printers 7.00 GEMINI 10X DOT MATRIX PRINTER **GEMINI 10X** \$275.00 **GEMINI 15** 15 in. wide carriage \$399.00 **NEW HIGH SPEED** DELTA 10 — call for price Gem 01 Ribbons for Gemini Printers - 6 for 15.00 12 for 24.00 **Cables for Epson or Gemini** PA10A 10 ft. 36/36 pin standard parallel IB-P10 10 ft. 36/25 pin parallel 30.00 IB-P10 10 ft: 36/25 pin parallel for IBM PA6T 6 ft. 36/16 pin parallel for TI-99/4A RS10A 10 ft. 25 pin standard RS-232[full loaded] RS1Y RS-232 Y cable for TI-99/4A 32.00 25.00 21.00 35.00 PRINTER INTERFACES DISCOUNTED TOO! LETTER QUALITY PRINTERS \$500-\$1,550 TTX - COMREX - DIABLO CALL TOLL FREE 800-621-1269 EXCEPT Illinois, Alaska, Hawaii s. invited. Min Ord. \$15,00 Mastercard or Visa by Mail Casher's Check, Money Ord., Pers. Check (2 wks 54.00 1st item. (AK, HI, P.R., Canada add \$10.00 mail or phone. to clr.] Add \$4 first item] \$1.00 es. add lishg. A hand. Shipments to IL address add 6% tax. Prices subj. to change. WRITE for free catalog. Return policy for defective on arrival replacements only: 90 day mfr. wty. ALL ELEKTEK MERCHANDISE IS BRAND NEW, FIRST QUALITY AND COMPLETE. 6557 N. Lincoln (800) 621-1269

Listing continued. TURN(120); MOVE(SIZE*SCALE): END (*TRI*); BEGIN (*PATTERN*) FOR I:= 1 TO 3 DO BEGIN TURN(-60); TRI: END; TURN(-60); MOVE(SIZE*SCALE); TURN(-60); MOVE(SIZE*SCALE); END(*PATTERN*); BEGIN (*FLAKE*) FOR I:= 1 TO 6 DO BEGIN PATTERN(2); END: END (*FLAKE*); BEGIN (*MAIN PROGRAM*) FOREVER:=FALSE; REPEAT WRITELN('SCALE:INTEGER 1-10'); READLN(SCALE): INITTURTLE; MOVETO(70,45); TURNTO(-90); PENCOLOR(WHITE); FLAKE; PENCOLOR(NONE); MOVETO(80,55); SCALE:=SCALE-2; TURNTO(-90); PENCOLOR(WHITE); FLAKE; PENCOLOR(NONE); MOVETO(90,65); SCALE:=SCALE-2: TURNTO(-90): PENCOLOR(WHITE); FLAKE: PENCOLOR(NONE); MOVETO(100,75); SCALE:=SCALE-2: TURNTO(-90): PENCOLOR(WHITE); FLAKE; READ(KEYBOARD, CH); (* PRESS ANY KEY TO RETURN TO TEXTMODE *) TEXTMODE; WRITELN; WRITE(TO CONTINUE PRESS Y'); READ(KEYBOARD, CH); WRITELN; IF CH<>'Y' THEN EXIT(PROGRAM); UNTIL FOREVER: END.

BASF QUALIMETRIC" FLEXYDISKS. A GUARANTEED LIFETIME OF OUTSTANDING PERFORMANCE.

BASF Qualimetric FlexyDisks feature a unique lifetime warranty,* firm assurance that the vital information you enter on BASF FlexyDisks today will be secure and unchanged tomorrow. Key to this extraordinary warranted performance is the BASF Qualimetric standard... a totally new set of criteria against which all other magnetic media will be judged.

You can count on BASF FlexyDisks because the Qualimetric standard reflects a continuing BASF commitment to perfection in magnetic media. One example is the unique two-piece liner in our FlexyDisk jacket. This BASF feature traps damaging debris away from the disk's surface and creates extra space in the head access area for optimum media-head alignment. The result is a guaranteed lifetime of outstanding performance. For information security that

bridges the gap between today and tomorrow, look for the distinctive BASF package with the Qualimetric seal. Call 800-343-4600 for the name of your nearest supplier.

Circle 327 on Reader Service card.

*Contact BASF for warranty details.

ENTER TOMORROW ON BASE TODAY.

• BA

SF

-Education-



-by David P. Shields-

Program listing. Toy Factory.

TO REA (C) 1763 D SHIELDS
20 REM
30 CLEAR : TEXT : HOME
40 GOTO 290
50 REM
60 REM 111 CENTER PRINT 111
70 ST% = (40 - LEN (ST\$)) / 2: PRINT
SPC(ST%)'IST&: RETURN
80 REM
90 REM 1:CENTER OUT ERASE ::
100 FOR I = 1 TO 12: POKE 34,12 -
I: POKE 35,12 + I: POKE 33,4
+ 3 # 1: CALL - 936: FOR J
1 TO 18: NEXT J: NEXT I: RETURN
110 REM
120 REM :: FALLING LETTERS
130 REM
140 L = PEEK (37): IF NOT QQ THEN
DIM R(40), DL(40): QQ = 1$
150 POKE 216,0: FOR X = 0 TO 39:
RS(X) = [*] $IDL(X) = 0$ $IEXT$
: FOR X = 1 TO LEN (STS):RS
(X) = MIDS (STS,X,1): NEXT
FOR X = 0 TO LEN (ST\$) -
1:DL(X) = INT ((RND(1)))
L) - L); NEXT
160 FOR X = 0 TO LEN (ST\$) DL(X
) = DL(X) + 1: IF DL(X) > L THEN
DL(X) = L
170 IF DL(X) = 0 THEN DL(X) = 1
180 IF DL(X) < 1 THEN 210
190 HTAB (X + INT ((20 - LEN (
ST\$) / 2))); VTAB DL(X); PRINT
STOP / 27771 VIND DECKTT PRINT

10 REM (C) 1983 D SHIELDS

ł	109 1	raciony.
		R\$(X): IF DL(X) = 1 THEN 210
	200	HTAB (X + INT ((20 - LEN (
		ST\$) / 2))): VTAB DL(X) - 1: PRINT " "
	~ ~	NEXT
		FOR X = 0 TO LEN (ST\$) - 1:
	220	IF DL(X) < > L THEN 160
	230	NEXT : RETURN
	240	REM
	250	REM :: GET RESPONSE ::
	260	GET 2\$:2% = 0: FOR I = 1 TO
		LEN (22\$): IF MIDS (22\$,1,
		1) = 2\$ THEN 2% = 1
	270	NEXT I: IF 2% = 0 THEN 260
	280	PRINT ZS: RETURN
	290	REM ===> BEGIN MAIN PROGRAM
	300	FOR 1 = 1 TO 5: READ DAY\$(1)
		I NEXT I
	310	FOR I = 1 TO 3: READ EQUIPS(I): NEXT I
	320	CASH = 20:E\$ = EQUIPS(1):E =
	520	50:PRICE = 2:LOAN = 110:X =
	330	VTAB 4:STS = "TOY FACTORY": GOSUB
		140
		FOR $I = 1$ TO 1000; NEXT I
	350	PRINT : PRINT : INPUT "HI! W
		HAT IS YOUR NAME ? " INAS
	360	PRINT : PRINT : STS = "CONGRA
		TULATIONS, " + NAS + " !!!";
		GOSUB 70: PRINT :ST\$ = "YOU

Listing continued.

As part of a graduate course in economics education, I had to devise a project that would impart some economic concepts to my always reluctant students. Being the avid Apple buff that I am, I seized upon the opportunity to hide away and play with my favorite educational toy.

The result is the program that I call Toy Factory, a business simulation game in which you start your own business to manufacture any kind of toy your heart desires (even Apples, I suppose). Daily business risks occur randomly to simulate real and often unexpected expenses that detract from income.

During the game, you manipulate three realistic variables:

1) Capital Goods. You always have a

Send your comments and questions on Toy Factory to David P. Shields, 1617 Fairfax Rd., Akron, OH 44313.

Flight Simulator II

Put yourself in the pilot's seat of a Piper 181 Cherokee Archer for an awe-inspiring flight over realistic scenery from New York to Los Angeles. High speed color-filled 3D graphics will give you a beautiful panoramic view as you practice takeoffs, landings, and aerobatics. Complete documentation will get you airborne quickly even if you've never flown before. When you think you're ready, you can play the World War I Ace aerial battle game. Flight Simulator II features include = animated color 3D graphics = day, dusk, and night flying mode = over 80 airports in four scenery areas: New York, Chicago, Los Angeles, Seattle, with additional scenery areas available = user-variable weather, from clear blue skies to grey cloudy conditions = complete flight instrumentation = VOR, ILS, ADF, and DME radio equipped = navigation facilities and course plotting = World War I Ace aerial battle game = complete information manual and flight handbook.

See your dealer . . . or write or call for more information. For direct orders please add \$1.50 for

or write or call for more information. For direct orders please add \$1.50 for shipping and specify UPS or first class mail delivery. American Express, Diner's Club, MasterCard, and Visa accepted.



SUD LOGIC Corporation 713 Edgebrook Drive Champaign IL 61820 (217) 359-8482 Telex: 206995

ADDIE OF ADDIE II * & ADDIE II ADDIE II BDIE IIE choice of three methods to manufacture your toys. For each method, the cost factor and the production rate are different, to simulate the advantages of such investments and also the risks. Daily risks become much more costly when using more expensive equipment.

2) Pricing. You can also control the price at which you sell your toys. As you raise the price, the daily business risks become more costly, resulting in loss of income as buyers stop buying.

3) Financing. You start your business by signing a loan agreement with the Apple Bank. At any time during the game you may increase your loan to either finance a capital investment or to avoid a negative cash balance. At the end of the first four-week (20-round) session, all loans must be paid back with interest. If you do not have cash to do this, your factory is declared bankrupt.

Three primary economic concepts can be learned by the player from participating in Toy Factory:

1) Capital goods are necessary for economic growth.

2) Pricing must remain within the limits set by the demand for the product. 3) Borrowing money is a valid way to finance capital goods and to pay for unexpected business expenses.

At the end of four weeks of play, an accounting is made of net profits. Any indebtedness to the bank, including interest, is subtracted. If the balance is negative, the business is declared bankrupt and you are given the opportunity to start again with a new business. If the balance is positive, however, you can continue your business venture for another month. Competition between players can be encouraged by keeping track of who makes the most profit.

My seventh and eighth grade students have thoroughly tested Toy Factory. They are eager to play it and the game induces keen competition. Random decision making has given way to clearer strategies that demonstrate a basic understanding of the economic concepts involved.

If that isn't enough, I had a lot of fun programming Toy Factory, and got an A in my course to boot.

Listing continued. ARE NOW THE OWNER OF A TOY FACTORY.": GOSUB 70 PRINT : PRINT : PRINT "WHAT KIND OF TOY WILL YOU MAKE ?" I INPUT '(PLURAL FORM PLEASE 370 " |TY\$ PRINT : PRINT "O.K. "NAS", " TYS" IT WILL BE !!": FOR I = 1 TO 2000: NEXT I: GOSUB 100 380 PRINT "THERE ARE 3 WAYS TO P AKE "TY\$".", PRINT PRINT " 1) USING A "EQUIPS(1)" WHICH"! PRINT " MAKE S 30 "TY\$" A DAY." PRINT " 2) USING A "EQUIPS(2)" WHICH"! PRINT " MAKE S 100 "TY\$" A DAY." PRINT " 3) USING A "EQUIPS(3)" WHICH"! PRINT " MAKE PRINT "THERE ARE 3 WAYS TO M 390 400 410 420 S)" WHICH": PRINT " MAKI S 200 "TYS" A DAY." PRINT : PRINT "YOU CAN HAVE 430 ONLY ONE OF THESE MACHINES" ONLY ONE OF THESE MACHINES': PRINT "TO WORK WITH AT A TI ME. YOU MUST TRADE" PRINT "IN YOUR MACHINE WHEN YOU PURCHASE A": PRINT "BETT ER ONE. SINCE YOU ARE JUST S TARTING" PRINT "YOUR FACTORY, IT WOUL D BE BEST TO START": PRINT " LITH & "FOULPS(1)"," D BE BEST TO START": PRINT " WITH A "EQUIPS(1)"." PRINT : PRINT "A NEW "EQUIPS (1)" COSTS \$80. YOU WILL ALS O": PRINT "NEED A LITTLE CAS H FOR UNEXPECTED" PRINT "BUSINESS EXPENSES THA T COME UP DAILY.": PRINT "FO R THIS YOU WILL HAVE TO TAKE OUT A" PRINT "LOAN AT THE APPLE BAN K.": PRINT TAB(13)"-----460 470 480 RINT TAB(7) PRESS ANY KEY TO GO ON. " ;; GET ZZ\$; GOSUB 490 PRINT 100 500 K = 361 POKE 48,K HLIN 39,0 AT 0: HLIN 39,0 AT 510 ULIN 0,47 AT 0 HLIN 0,39 AT 46: HLIN 0,39 AT 47 520 530 47 VLIN 47,0 AT 39 POKE 32,31 POKE 33,361 POKE 34,21 POKE 35,22 VTAB 31ST& = "APPLE BANK LOA N AGREEMENT "1 GOSUB 70:ST 540 550 540 • - ": 005UB 70 PRINT " I , "NAS", AM BORR \$ = " 570 OWING" UWING" PRINT : PRINT "\$100 FROM APP LE BANK TO START A" PRINT : PRINT "FACTORY TO MA KE TOY "TY\$"." 580 590 KE TOY "TYS"." PRINT : PRINT " I AGREE TO PAY APPLE BANK 10%" PRINT : PRINT "SIMPLE INTERE ST. THE TOTAL AMOUNT" PRINT : PRINT "OF \$110 WILL BE DUE AT THE CLOSE" PRINT : PRINT "OF \$110 WILL BE DUE AT THE CLOSE" PRINT : PRINT "OF MY FOURTH WEEK OF BUSINESS." PRINT : INPUT " SIGN NAME HERE: "1225. IEN (NAME) 600 610 620 630 640 HERE: "1220 IF LEFTS (228, LEN (NAS)) (> NAS THEN PRINT "NO, "NAS " MUST SIGN THIS !!": 1 GOTO 6 IF 650 40 FOR I = 1 TO 1000: NEXT I: POKE 660 POKE 35,241 GOSUB 100 POKE 35,241 GOSUB 100 PRINT : PRINT "YOU CAN NOW B UY YOUR \$80 "EQUIP\$(1): PRINT "AND HAVE \$20 LEFT OVER FOR EMERGENCIES." 670 PRINT "YOU MAY BORROW MORE M ONEY AT ANY TIME,": PRINT "B UT YOU WILL HAVE TO PAY IT B 680 UT YOU WILL HAVE TO PAY IT B ACK WITH" PRINT "10% SIMPLE INTEREST A T THE BND OF YOUR": PRINT "F OURTH WEEK OF BUSINESS." PRINT : PRINT "THE USUAL SEL LING PRICE FOR TOY": PRINT TY' 'S \$2, YOU WILL ALSO" PRINT "START THERE. YOU MAY, HOWEVER, RAISE OR": PRINT " LOWER YOUR PRICE BY \$1 AT AN Y TIME. YOU" PRINT "RUN THE RISK OF LOSIN G MONEY IF YOUR": PRINT "PRI CE GETS SO HIGH THAT PEOPLE 690 700 710

720

3
STOP': PRINT "BUYING, SO BE CAREFUL WITH THIS."
CAREFUL WITH THIS." 730 PRINT : PRINT : PRINT "PRESS
ANY KEY WHEN YOU ARE READY
TO": PRINT "BEGIN MAKING YOU R TOY "TY\$",";; GET 22\$; GOSUB
100 740 STS = NAS + "'S TOY FACTORY":
740 ST\$ = NA\$ + "'S TOY FACTORY"; GOSUB 70:ST\$ = " WE MAKE TO Y " + TY\$ + " !!"; GOSUB 70
750 FOR I = 1 TO 38: PRINT "="; I NEXT I: PRINT : POKE 34,3
NEXT I: PRINT : POKE 34,3 760 FOR WK = 1 TO 4: FOR DY = 1 TO
5 770 PRINT "WEEK "WK" "DAY\$(DY
AVAILABLE
780 FOR I = 1 TO 38: PRINT "-";:
NEXT 1
ING A "ES: PRINT " WHICH M
790 PRINT : PRINT "1. YOU ARE US ING A "ES: PRINT " WHICH M AKES "E" "TYS" A DAY." 800 PRINT "2. YOU ARE CHARGING \$
PRICE" PER TOY."
"LOAN".": PRINT 820 PRINT "DO YOU WANT TO CHANGE
ANYTHING? (Y/N)"::ZZ\$ = "YN
"I BOSUB 260 830 IF 2% = 1 THEN GOSUB 950; HOME
I GOTO 770 840 GOSUB 1220
950 CASH = CASH + (E * PRICE):X = 1: IF CASH > 500 THEN X = 2:
IF CASH > 1000 THEN X = 3: IF
CASH > 1500 THEN $X = 4$: 1F C ASH > 2000 THEN $X = 5$
860 Y = 1: IF PRICE > 3 THEN Y = 2: IF PRICE > 5 THEN Y = 3: IF
PRICE > 7 THEN Y = 4: IF PRI CE > 9 THEN Y = 5: IF PRICE >
CE > 9 THEN Y = 5: IF PRICE > 10 THEN Y = 6: IF PRICE > 11 THEN Y = 7: IF PRICE > 12 THEN
THEN Y = 7: IF PRICE > 12 THEN Y = 8: IF PRICE > 13 THEN Y =
10 870 FL = 0: HOME : NEXT : NEXT
880 ST\$ = "END OF THE MONTH REPOR
T": GOSUB 70 690 PRINT : PRINT "CASH AVAILABL
E
WITH INTEREST*LOAN 910 PRINT : PRINT "NET PROFIT
······································
DAN 920 IF CASH - LOAN (= 0 THEN PRINT IST\$ = "YOU ARE BANKRUPT !!!
* COCUP 70 POINT "LANT TO
MAKE A DIFFERENT TOY? (7/N) "1:22\$ = "YN": GOSUB 260: IF 2% = 1 THEN POKE 34,0: HOME : GOTO 320
ZX = 1 THEN POKE 34,0: HOME
930 IF CASH - LOAN > 0 THEN PRINT
ISTS = "VERY GOOD, " + NASI GOSUB 70: PRINT PRINT "WANT TO C
ONTINUE MAKING TOY "TYS: PRINT
"FOR ANOTHER MONTH? (Y/N) "; 122\$ = "YN": GOSUB 260: IF Z % = 1 THEN POKE 34,0: 110MF
X = 1 THEN POKE 34,01 HOME CASH = CASH - LOAN:LOAN = 0
• GOTO 740
UCK NEXT TIME !!!": GOSUB 70
: UTAB 23: POKE 34,0: END 950 PRINT "WHAT DO YOU WANT TO C HANGE?(1,2,0R 3)";:ZZ\$ = "12
HANGE?(1,2,0R 3)";;ZZ\$ = "12 3": GOSUB 260: PRINT
960 ON Z% GOSUB 980,1120,1180 970 RETURN
980 IF ES = EQUIPS(2) THEN 1040
990 IF ES = EQUIPS(3) THEN 1080 1000 PRINT *1.*EQUIPS(2)*(100 TO YS/DAY) : \$200": PRINT *2
YS/DAY) : \$200": PRINT "2 ."EQUIP\$(3)"(200 TOYS/DAY);
\$500": PRINT "3.KEEP YOUR OL
D "EQUIPS(1): PRINT : PRINT "WHICH DO YOU WANT ? "1:228 =
"123": GOSUB 260 1010 IF 2% = 1 THEN E\$ = EQUIPS(
2):CASH = CASH - 200:E = 100 1 GOTO 1030
1020 IF Z% = 2 THEN E\$ = EQUIP\$(3):CASH = CASH - 500:E = 200
1030 RETURN
1040 PRINT "1."EQUIP\$(3)"(200 TO YS/DAY): \$400": PRINT "2."EQ
UIP\$(1)*(50 TOYS/DAY) ; FREE*; PRINT *3.KEEP
YOUR OLD "EQUIP\$(2): PRINT :
PRINT "WHICH DO YOU WANT ? ";:ZZ# = "123": GOSUB 260
1050 IF 2% = 1 THEN E\$ = EQUIP\$(3):CASH = CASH - 400:E = 200
I being continued

Listing continued.

Listing continued.

: GOTO 1070	
1060 1F Z% = 2 THEN E\$ = EQUIP\$(
1):E = 50	
1070 RETURN	
1080 PRINT "1."EQUIP\$(1)"(50 TOY	
S/DAY) : FREE": PRINT	
"2."EQUIP\$(2)"(100 TOYS/DAY)	
: FREE": PRINT "3.KEEP Y	
OUR OLD "EQUIP\$(3): PRINT : PRIN	T
"WHICH DO YOU WANT ? ";:ZZ\$ =	
"123": GOSUB 260	
1090 IF Z% = 1 THEN E\$ = EQUIP\$(
1):E = 50: GOTO 1110	
1100 IF Z% = 2 THEN E\$ = EQUIP\$(
2):E = 100	
1110 RETURN	
1120 IF FL = 1 THEN PRINT : PRINT	
YOU ALREADY CHANGED THE PRI	
CE TODAY.": PRINT "YOU WILL	
HAVE TO WAIT UNTIL TOMORROW"	
I PRINT "TO DO IT AGAIN.": FOR	
I = 1 TO 3000: NEXT I: RETURN	
1130 PRINT "1. RAISE THE PRICE \$	
1.": PRINT "2. LOWER THE PRI	
CE \$1.": PRINT "3. STAY AT T	
HE SAME PRICE. " PRINT : PRINT	
"WHICH DO YOU WANT TO DO ? "	
122\$ = "123": GOSUB 260	
1140 IF 2% = 2 AND PRICE = 1 THEN	
PRINT : PRINT "PRICE TOO LO	
W ALREADY !! " PRINT "CANNOT	
BE LOWERED !! ": FOR I = 1 TO	
3000: NEXT 1: RETURN	
1150 IF Z% = 1 THEN FL = 1:PRICE	
= PRICE + 1: GOTO 1170	

1160	IF 2% = 2 THEN FL = 1:PRICE = PRICE - 1
1170	
1180	
	CH AS YOU LIKE, ": PRINT "BUT
	YOU WILL HAVE TO BE ABLE TO
	PAY": PRINT "IT BACK WITH 1
	0% INTEREST AT THE END": PRINT
	"OF THE BUSINESS MONTH.": PRINT
1190	INPUT "HOW MUCH DO YOU NEED
	? \$";L\$:L = VAL (L\$):N = L
	/ 10: PRINT : PRINT "INTERE
	ST ON THIS LOAN WILL BE S'N
1200	LOAN = LOAN + L + N:CASH = C
	ASH + L
1210	FOR I = 1 TO 2500: NEXT I: RETURN
1220	PRINT : PRINT :ST\$ = "** BU
	SINESS RISK ***: GOSUB 70:R%
	= INT (RND (1) * 12) + 11
	FOR I = 1 TO 38: PRINT "-":
	: NEXT : PRINT
1230	ON R% GOSUB 1290,1300,1310,
	1320,1330,1340,1350,1360,137
	0,1380,1390,1400
1240	R = 3 * R
1250	IF ES = EQUIPS(1) THEN R =
	R * X * Y
1260	IF E\$ = EQUIP\$(2) THEN R =
	2 * R * X * Y
1270	IF E\$ = EQUIP\$(3) THEN R =
	4 * R * X * Y
1280	PRINT : PRINT "THIS COSTS Y
	OU \$"R:CASH = CASH - R: FOR
	1 = 1 TO 4000 : NEXT 1 . RETURN

Circle 361 on Reader Service card

The Ultimate **APPLE**[®] Utility Program **COPY II PLUS**

The last DOS utility disk you will need. Fully menu driven, the Copy II Plus utilities include a catalog display with binary file addresses and lengths, a disk usage map, and the ability to verify and compare files for differences. It can backup, lock, unlock and delete files and DOS can be copied, or removed from a disk to free up space. You can change the greeting program on a DOS disk, or initialize a disk from scratch. The Copy II Plus sector editor will allow you to view and modify data in either hex or ASCII format.

Copy II Plus includes fast and versatile programs for making backups of your valuable software. All types of disks can be backed-up, such as CP/M, PASCAL, DOS, and most other formats. Backup speed is as fast as 40 seconds, including formatting and complete sector by sector verification. A disk speed check assures your drives are running in top condition and a nibble editor will allow you to repair damaged diskettes, analyze recording techniques, etc. Call for more details!

"Copy II Plus may well be one of the best software buys available today" inCider, June '83

ENTRAL POINT Software, Inc. P.O. Box 19730-203 Portland, OR 97219 (503) 244-5782

(Plus \$2 s/h)

Attention current Copy II Plus owners: Return your original disk with \$19.95 for an update to Version 4.

Attention IBM PC owners: Call us about backing up your valuable software with Copy II PC!

Formatted Lister

Achieve that well-groomed look with this great little utility.

by John J. Fedak and Jeffrey A. Mills-

A re you tired of the seemingly haphazard way in which your Apple II does a program listing? Formatted Lister, a program/exec file, produces a formatted listing of the program in memory, then delivers its output to the screen or to your printer. See Listings 1 and 2 to compare a standard Apple II printout with one produced by this program.

Formatted Lister splits lines containing multiple statements at a colon. All print lines containing more than one space have a bracketed figure to tell you how many spaces there are. Printed listings are titled and numbered so that they are easily put in order if shuffled.

Address correspondence to J.J. Fedak and J.A. Mills, PO Box 06021, Columbus, OH 43206. To initially set up the needed text file, enter the complete program as shown in Listing 3. Then type RUN 62000. This will create a file title FL (Formatted Lister).

You should note that if your program contains a line numbered zero (0), that line will not appear in the list. Also, any lines numbered above 59999 will not appear. These limits are necessary so that Formatted Lister has room in memory along with your program.

How It Works

Formatted Lister relies on several

DATA statements and therefore begins its run with dummy reads to skip over any DATA statements that may be in your program (line 60040).

The Apple II "tokenizes" a number of keywords to save space. This means that if you type INPUT, for example, the computer stores only the token CHR\$(132) instead of CHR\$(73), CHR\$(78), CHR\$(80), CHR\$(85), and CHR\$(84). In order for Formatted Lister to produce a readable listing, all tokens have to be translated to their original keyword. The keywords are stored in an array for easy translation.

3.0	5 (<u>)</u>	а и и и и и и и и и и и и и и и и и и и	
	5	HOME	
	10	A\$ = "INCIDER ": B\$ = "MAGAZINE"	5
	15	UTAB 8:	
	28	PRINT "**********************	
а.	38	FOR A = 0 TO 9: HTAB 8: Print "%[23]%"; Next:	
	35	HTAB_8; PRINT_"XXXXXXXXXXXXXXXXXXXXXXXXXXX	
	· 40	HTAB 16: VTAB 8: FLASH : PRINT AS	
	45	HTAB 16: PRINT B\$	
	50	NORMAL : VTAB 23: END	
	List	ing 2. Program listed using Formatted Lister.	

70 Cider December 1983

Some Very Good Reasons to Buy an Echo Speech Synthesizer.

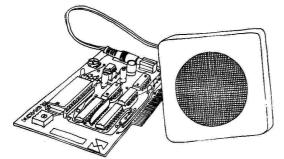
We're confident we have the most intelligible, versatile, and economical speech synthesizer on the market. Once you hear it, we're sure you'll be convinced too. All ECHOs are capable of speaking in four different voice modes which range from a robotic machine voice to natural female speech. (The fixed speech and custom modes are optional.)

It's Easy To Use

Unlike other speech systems, the ECHOs are very simple to use. It only takes a minute or two to get the ECHO talking. Any text which can be printed to the screen can be spoken. If you've written a BASIC program you can add speech with simple modifications.

Software Compatibility

Not only can you add speech to the programs you write yourself, over 25 top educational and adventure software manufacturers are currently designing programs to be compatible with the ECHO I. Be watching for details.



Value

Each ECHO comes ready to use with a speaker and tutorial-style manual. The ECHO II, priced at \$149.95, also comes with a variety of demonstration and utility programs. The new ECHO GP (General Purpose), priced at \$199.95 is a stand-alone unit with its own on-board microprocessor; it will interface with any computer through the serial port. All ECHOs have a one year warranty.

Bells And Whistles

If you want bells, whistles, music and sound effects, plus state-of-the-art sprite graphics capabilities, the ECHO technology is available on Synetix Systems' new Supersprite Board.

Check It Out

Most Apple dealers have the ECHOI available for demonstration as part of Street Electronics/ Orange Micro's unique Grappler+™, Bufferboard™, ECHOI™ Talking Demonstration.



Street Electronics Corporation 1140 Mark Avenue Carpinteria, CA 93013 Telephone (805)684-4593

Circle 355 on Reader Service card.

You don't actually RUN Formatted Lister, you EXEC it (EXEC FL). It merges itself with your program, then runs. Since the new line zero (0) is GOTO 60000, your entire program is skipped over.

After loading the array with the keywords, Formatted Lister then checks to see whether you want the output from the program to go to a printer or to the screen (line 60060). The printer is set up in a subroutine numbered 61200–61320. The printer used in this program is an NEC PC-8023A-C with a Grappler Plus interface card. If you have a different printer or card, you can substitute values of your own. Each statement in the subroutine is documented with a REM so that it can be easily located.

Line 60110 finds the location of the starting address of the program.
Lines 60120-60130 calculate the line number of the next line in storage.

Circle 16 on Reader Service card. We Help Bring Your Family Together

6 Types of Charts and Sheets Indices User Fields Notes, Footnotes and Sources No Limits Adapts to Your Hardware Comprehensive Easy to Use

And Much, Much More

Send for brochure and sample printouts. Family Roots includes detailed manual and 2 full diskettes of programs for your Apple II * or IBM PC ** Other genealogy software also available.

Price: \$185 plus \$3.50 Postage

American Express, Visa & Mastercard Accepted



QUINSEPT, INC. P.O. Box 216, Lexington, MA 02173 (617) 862-0404

GOTO 60000: REM XXXXXXXXXXXXXX XX FORMATTED X ** LISTER * ** BY J.FEDAK* ** & J.MILLS* 60000 DATA (\$S\$),END,FOR,NEXT,DA TA, INPUT, DEL, DIW, READ, GR, TEX TA, INPUT, DEL, DIW, READ, GR, TEX T, PR#, IN#, CALL, PLOT, HLIN, VLI N, HGR2, HGR, HCOLOR=, HPLOT, DRA W, XDRAW, HTAB, HOME, ROT=; SCALE =, SHLOAD, TRACE, NOTRACE, NORMA L, INVERSE, FLASH, COLOR=, POP, V TAB, "HIMEM:" TAB,"HIMEM:" 3 DATA "LOMEM:",ONERR,RESUME ,RECALL,STORE,SPEED=,LET,GOT 0,RUN,IF,RESTORE,"&",GOSUB,R ETURN,REM,STOP,ON,WAIT,LOAD, SAVE,DEF,POKE,PRINT,CONT,LIS T,CLEAR,GET,NEW,TABC,TO,FN,S PC(,THEN,AT,NOT,STEP 3 DATA +,-X1/A,AND,OR,>,=, 60010 60020 DATA +,-,X,/,*,AND,OR,>,=, <,SGN,INT,ABS,USR,FRE,SCRN(, PDL, POS, SQR, RND, LOG, EXP, COS SIN, TAN, ATN, PEEK, LEN, STR\$, V L,ASC, CHR\$, LEFT\$, RIGHT\$, MID\$ HOME 60030 READ AS: IF AS (> "(\$\$\$) 60040 THEN 68848 68958 DIM A\$(106): FOR A = 0 TO 106: READ A\$(A): NEXT 0 HOME : PRINT "PRINTER? (Y/ N)";: GET PR\$: PRINT PR\$: IF PR\$ () "Y" AND PR\$ () "N 60060 ₹\$ < > "Y" THEN 60060 HOME 60070 > "Y" THEN LC = 60080 37: GOTO 60110 60070 GOSUB 61200 60100 POKE - 16304,0: POKE - 1 6302.0 6302,0 60110 A = PEEK (103) + PEEN ... 4) % 256 + 2 60120 L\$ = "":Q = 0:S = 0:F = 0 60130 L = PEEK (A) + PEEK (A + 1) % 256:L\$ = RIGHT\$ (" " + STR\$ (L),5) + " ":A = A + 1 60140. IF L > 59999 THEN 60370 60150 GOSUB 61600 60160 A = A + 1:B = PEEK (A) 60170 IF B (> 0 THEN 60200 60180 IF L > 0 THEN 60SUB 61000 60190 A = A + 3: GOTO 60120 60200 IF L = 0 THEN 60160 60160 60220 IF 8 (32 OR 8 > 234 THEN IF B () 32 AND S > 0 THEN 60240 60240 60230 GOTO 60270 60240 IF S = 1 THEN L\$ = L\$ + ") IF S > 1 THEN L\$ = L\$ + C (91) + STR\$ (S) + CHR\$ (93 60250 CHR\$ 60260 S = 0 $\begin{array}{l} 602200 \ S = 0 \\ 60270 \ IF \ B = 32 \ AND \ Q = 1 \ THEN \ S \\ = \ S + 1: \ GOT0 \ 60160 \\ 60280 \ IF \ B = 34 \ THEN \ Q = 1 - Q \\ 60290 \ IF \ B > 127 \ THEN \ 60340 \\ 60300 \ IF \ F = 0 \ THEN \ Ls = Ls + " \end{array}$ 60310 F = 1:L\$ = L\$ + CHR\$ (B) 0 IF B = 58 AND Q = 0 THEN 61000:L\$ = " ":Q = 0:S GOSUB 60320 = 0 · F = 0 60330 GOTO 60160 60340 F = 1: IF B > 234 THEN 6016

60350 L\$ = L\$ + " " + A\$(B - 128) + " " GOTO 60160 60360 68378 GOSUB 61800: END 61000 IF L\$ = "" THEN 61060 61010 61020 IF LEN (L\$) < = LC THEN PRINT L\$:PL = PL + 1:L\$ = M \$: GOTO 61000 61030 M = LC 61040 IF MID\$ (L\$,M,1) = " " OR MID\$ (L\$,M,1) = "," THEN M\$ = MID\$ (L\$,M + 1, LEN (L\$) + 1 - M):L\$ = LEFT\$ (L\$,M) LEFTS (LS,M) :M\$ + MS: GOTO 41929 61050 M = M - 1; GOTO 61040 61060 RETURN 61200 S RETURN S IF PRS = "N" THEN 61320 S PRINT : INPUT "ENTER LISTI NG NAME>";PN\$; IF LEN (PN\$) 61210 = 0 THEN 61210 61220 FF\$ = CHR\$ (1 CHR\$ (12) : REM FORM FFFD 61230 EL\$ = CHR\$ (18); REM ENLA RGE 61240 EO\$ = CHR\$ (20): REM ENLA RGE OFF 61250 LP\$ = LPI CHR\$ (27) + "B"; REM 61260 CL\$ = CHR\$ (9) + "80N"; REM CPI RS≸ ≍ 61278 CHR\$ (9) + "I": REM REPEAT PRINT ON SCREEN 61280 PS = 82; REM PAGE SIZE PR# 1 61290 PRINT ED\$;LP\$;CL\$;RS\$; C = 79:PL = 0:PN = 0 61300 61310 LC RETHRN 61329 REIDEN IF PR\$ = "N" THEN 61420 PRINT : FOR D = 1 TO LC: PRINT 61400 61418 ";: NEXT : PRINT 61420 61600 RETURN IF PR\$ = "N" THEN 61680 IF PL = 0 THEN 61640 IF PL > 0 AND PL (PS - 10 THEN PL = PL + 1; PRINT ; GOTO 61610 61620 61680 GOSUB 61400: PRINT FF\$; PRINT EL\$;PN\$;ED\$; PN = PN + 1: PRINT SPC(LC - 10 - 2 * LEN (PN\$));"PAG 61630 61640 61650 " , DNI Ε GOSUE 61400: PRINT 61660 61670 PL 61680 RETURN PR\$ = "N" THEN 61870 61800 GOSUB 61400 61810 61820 PRINT PRINT ELS;"END ";PN\$;EO\$ 61830 PRINT FF\$ 61840 41850 PR# Ø 61860 TEXT RETURN REIDERN REM XXX CAPTURE AND CREATE TEXT FILE XXX D\$ = CHR\$ (4) PRINT D\$;"OPEN FL" PRINT D\$;"OPEN FL" 62808 62810 62020 62030 62949 PRINT D\$; WRITE FL" PRINT "DEL60000,61999" 62050 62868 PRINT "POKE-16304;0:POKE-1 62070 6302,0" PRINT "MONC,1,0" 62080 62090 62100 POKE 33,30 61999 LIST LIST - 61999 PRINT "NOMONC,I,O" PRINT "CALL-1233:CALL-936" 62110 62120 PRINT "RUN 62130 PRINT D\$;"CLOSE FL" 62140 62150

Listing 3. Formatted Lister.

• Line 60140 checks to see that the line number limit is not violated.

• Line 60150 accesses a subroutine that keeps track of the number of lines per printed page. It will start a new page when the next line won't fit on the current page.

• Lines 60160-60360 translate the Apple II's memory into printable strings and divides them into individual statements, each ending with a colon (or the line end).

• Line 60370 goes to a subroutine that turns off the printer and ends the program.

• Lines 61400–61420 print a row of dots to format the printed page.

Just a note in closing: If you choose the printer option, Formatted Lister will give you a pleasant graphics display to watch while the formatting is going on.■ Starfighter[™] analog joystick for your Apple Computer.* Everything about it is exciting, including the price.

Suggested retail price: \$49.95.

The price says "buy me" and the quality confirms it. Starfighter has a new state-of-the-art thick film technology that outdates the potentiometer and mechanical linkage assemblies found in most common joysticks. This advanced design gives you a feel and response never experienced before. Add throw selector and

sensitivity switches and you know why the play is so accurate, so controlled.

Suncom



apple

imagine how great Starfighter's going to feel in your hands. You won't be disappointed. Roundcornered and smooth, it won't even tire your hands during long playing sessions. Starfighter for Apple IIe (and Apple II, II-Plus with adaptor cable) and most Apple compatible computers. At your Apple supplier, where you can also find other technicallyadvanced Suncom joysticks.

One look at the design and you can

Starfighter. From Suncom, the people who are the Apple of joysticks.

2 YEAR LIMITED WARRANTY

STARFIGHTER

FOR APPLE





WE'RE VERY HARD ON OUR SOFTWARE

You might even say we're perfectionists. Because at Softsmith, we give our software the hardest workout, the toughest testing, the most rigorous evaluation. The result is software that has earned our confidence, and will justify your trust.

In particular, we do three things that make Softsmith software the most dependable you can buy.

1.

We're picky. Out of the hundreds of programs Softsmith evaluates every month, we choose to publish very few. A lot of good programs are rejected; but we think you can't be too picky when it comes to personal computer software. Our selectivity is your best assurance of quality. 2.

We complain a lot. If you were a programmer, and Softsmith accepted your program, you would have a right to be proud. But you shouldn't go on vacation yet. Because no matter how good that program may be, Softsmith evaluators will suggest some improvements; politely, but firmly. We may complain a lot, but people thank us later. 3.

We insist on plain English. After we've made the best program better, we're still not finished. Because we know that even the best program is no good if it's too hard to use. So we put a lot of time and effort into translating our instructions from computerese into plain English.

We publish software you can trust. Yes, we pick our programs carefully. And complain a lot to make them better. And insist on plain English instructions. The result is a library of personal computer software you can depend on. Even if you don't know a Pascal compiler from an emulation subroutine.


Softsmith has programs you can trust for all the most popular personal computers. Programs for Education, Home Management, Entertainment, Word Processing, Business, Communications and Programming. Ours is the largest library of quality software under one brand name.

So before you choose a software package for your computer, make sure someone's taken the time to be hard on it. Make sure it's Softsmith, the software you can trust.

Ask for Softsmith brand software wherever computers or software are sold. Or call us TOLL-FREE at (800) 341-4000 for the name and location of your nearest dealer.

Softsmith Corp., 1431 Doolittle Dr., San Leandro, CA 94577. A company of The Software Guild."





CROSSWORD MAGIC[™] A GAME DESIGNED TO GET YOU DOWN (AND ACROSS)

What's a five-letter word meaning report? The capital of a Baltic country, 6 letters, starts with W? If these questions get you thinking, you've obviously got the crossword bug. There is no cure, but Crossword Magic, from Softsmith™ Corporation, is just the treatment the doctor ordered. It is a challenging, intelligent game that will help you improve your vocabulary while you're having fun.

With Crossword Magic, you create your own puzzles to challenge your friends. First you choose a topic; then you enter words using the keyboard. Crossword Magic automatically fits the common letters together to form a familiar crossword grid. If there is no opening for the word you enter, the program saves it and fits it in later. Next comes the fun. After the puzzle is full, Crossword Magic prompts you for a clue to go with each word. Make your clues as obscure, humorous or serious as you want. You can save the puzzle and clues on disk for later play on the screen, or have them printed out to send to friends.

Crossword Magic runs on the Apple®II, II + and IIe; Franklin Ace™ and Atari 800® computers with 48K RAM. A disk drive is required; printer is optional.

More than just a game, Crossword Magic is also an excellent educational tool for helping children of all ages improve their spelling and vocabulary skills. It is one of the programs in the Softsmith library of quality software — the largest library of programs under one brand name. Softsmith has the most thoroughly tested, refined and clearly documented brand of personal computer software you can buy. You can depend on Softsmith programs for Education, Home Management, Entertainment, Word Processing, Business, Communications and Programming. And we back them with our Toll-Free customer service number.

Ask for Softsmith brand software wherever computers or software are sold. Or call us Toll-Free at (800) 341-4000 for the name and location of the dealer nearest you.

Dealer inquiries are invited.

Apple II, II + , and IIe are registered trademarks of Apple Computers, Inc. Franklin Ace is a trademark of Franklin Computer Corp. Atari 800 is a registered trademark of Atari, Inc.

SOFTWARE //// LIBRARY



Figure. Sample run.

LIST OF TASKS AVAILABLE

(1) LOCAL SIDERIAL TIME (2) HOUR ANGLE (3) QUIT

SELECT 1

by Robert Suder

ll amateur astronomers at one time or another have trouble locating an object in the sky. After all, the sky is a big place. Therefore, most telescopes are equipped with devices called "setting circles." However, the use of setting circles involves a series of tedious calculations using tables found in handbooks. The program in this article permits the amateur astronomer to perform these calculations quickly. without the handbooks. Therefore, s/he can spend time observing, not calculating.

For convenience, astronomers have divided the celestial sphere into 24 equal units in an east-west direction. The position of an object in this direction is called its right ascension (RA), and is measured in hours, minutes, and seconds. Declination is the object's position north or south of the celestial

equator, and is measured in degrees, minutes, and seconds. The RA and declination of an object give its position in the sky. For example, on April 15 1980, the planet Mars was at RA 9h 58m, dec. + 15 deg, 6m.

To find an object using setting circles, you need to know both the RA and the local siderial time (LST). Siderial time is based on the stars instead of the sun. From our previous example, Mars was on the observer's meridian (the circle in the sky extending from due north to due south) at 9:58, LST. This corresponds to 8:22 P.M. The hour angle (HA) is simply the difference between the LST and RA. This is the value used by the setting circles.

Address correspondence to Dr. Robert Suder, 5839 Downing, Portage, MI 49009.

WHAT IS THE DATE? ENTER IN THE FORM MM/DD/YYYY 1/17/1983

WHAT IS YOUR LOCAL STANDARD TIME? ENTER IN THE FORM HOURS.MINUTES USING A 24 HOUR CLOCK. FOR EXAMPLE, 10:23 PM IS ENTERED AS 22.23

8.15

YOUR LOCAL SIDERIAL TIME IS 15 HOURS 18 MINUTES

WHAT IS THE DATE? ENTER IN THE FORM MM/DD/YYYY 1/17/1983

WHAT IS YOUR LOCAL STANDARD TIME? ENTER IN THE FORM HOURS.MINUTES USING A 24 HOUR CLOCK. FOR EXAMPLE, 10:23 PM IS ENTERED AS 22.23

21.25

WHAT IS THE RIGHT ASCENSION? ENTER IN THE FORM HOURS.MUNUTES. FOR EXAMPLE, 15 HOURS 35 MINUTES IS 15.35

5.34

YOUR HOUR ANGLE IS 1 HOUR 4 MINUTES

			Program listing. C	elestial Coor	rdinates.	
1	2. 2	10	REM LOCAL SIDERIAL TIME AND		240 READ A, A1	
		al losses	HOUR ANGLE		250 READ T	
			REM BY DR. ROBERT SUDER REM APRIL 10, 1981		260 A1 = A1 / 60; REM CONVERTS MINUTES TO DECIMAL	
		40	REM THIS PROGRAM USES EQUA TIONS FOUND IN ASTRONOMY MAG		270 A = A + A1: REM LONGITUDE AS DECIMAL	
		50	AZINE, DECEMBER 1978,P.50 REM JUNE 1979, P. 16, AND J	4	280 PRINT : PRINT " LIST O F TASKS AVAILABLE"	
			UNE 1983, P. 48	1	290 PRINT "	
· · · · ·		60	HOME	1		
		70	PRINT : PRINT : PRINT : PRINT : PRINT " LOCAL SIDERIAL T		300 PRINT : PRINT " (1) LOC	
		τ.	IME AND HOUR ANGLE"	1	AL SIDERIAL TIME"	
		80	FOR PAUSE = 1 TO 1500: NEXT P		310 PRINT " (2) HOUR ANGLE"	
			AUSE: REM DELAY		320 PRINT " (3) QUIT"	
			REM INITIAL DATA		330 PRINT : PRINT : INPUT "SELEC	
			HOME		T ONE ";MT	
a		120	PRINT : PRINT "USING A DATA		340 IF MT = 1 OR MT = 2 OR MT =	
			STATEMENT ON LINE 6010, E		3 THEN 360	
			NTER YOUR LONGITUDE IN THE F		350 GDTO 330	
			ORM"		360 IF MT = 3 THEN END	
a		130	PRINT "DEGREES 'COMMA' MINUT		370 HOME	
			ES. FOR EXAMPLE,"		380 PRINT : PRINT : PRINT "WHAT	
		140	PRINT "IN KALAMAZOO, MICH, E		IS THE DATE?"	
			NTER 6010 DATA		390 INPUT "ENTER IN THE FORM MM/	
1.1			85,38"		DD/YYYY ";Z\$	
× -		150	PRINT : PRINT "USING A DATA	51 10	400 GDSUB 5000	
÷ •			STATEMENT ON LINE 6020, E		410 IF Y = 1982 THEN K = 6.6224:	
			NTER A TIME ZONE CORECTION F		GOTO 440: REM K DEPENDS ON	
			ACTOR."		YEAR - SEE ABOVE REFERENCES	
2		160	PRINT "THE CORRECTION FACTOR		420 IF Y = 1983 THEN K = 6.6065:	
			S ARE AS FOLLOWS:"	1	GOTO 440	
		170	PRINT "EST = 5; CST = 6; MST		430 IF Y = 1984 THEN K = 6.5906:	
			= 7; PST = 8 FOR KALAM		GOTO 440	
1			AZOD, ONE WOULD ENTER"		440 HOME	
a fair a c		180	PRINT "6020 DATA 5"		450 PRINT : PRINT "WHAT IS YOUR	
1.00	1	190	PRINT : PRINT : PRINT "IF TH	*	LOCAL STANDARD TIME?"	
			E ABOVE CONSTANTS HAVE ALREA		460 PRINT "ENTER IN THE FORM HO	
, ¹			DY BEENENTERED, PRESS 'RETUR	8	URS.MINUTES USING A 24 HOUR	
8		000	N'. OTHERWISE,		CLOCK."	
8 8 8 8 8	8	200	INPUT "PRESS 'E' TO EXIT PRO GRAM ";X\$		470 PRINT "FOR EXAMPLE, 10:23 PM IS ENTERED AS 22.23"	
8 . ¹ 8	3	210	IF X\$ = "E" THEN END		480 INPUT C	
	1		HOME	1	490 C2 = (((C - INT (C)) * 100) /	2
		230	CLEAR	l	60) + INT (C): REM DECIMA	
				a 18		

Listing continued.

Listing continued.

tinu	ed.	
		LTIME
	500	C3 = T + C2: REM GREENWICH S TANDARD TIME
2	510	IF C3 < 24 THEN 540: REM CH ECK FOR HOUR > 24
	520	C3 = C3 - 24
	530	B = B + 1
	540	A2 = A / 15
		L = K + 0.0657 * B + 1.0027 * C3 - A2: REM CALCULATION OF LST
	560	
		L = L - 24
	590	L2 = (L - INT (L)) * 60: REM
		CONVERT DECIMAL TIME TO HR
	600	HOME
	610	PRINT : PRINT "YOUR LOCAL SI
		DERIAL TIME IS"
	620	PRINT INT (L); " HOURS "; INT
		(L2 + .5); " MINUTES"
	630	PRINT : PRINT : PRINT "PRESS
		'RETURN' TO CONTINUE"
		INPUT X\$
	650	GOTO 220
	660	HOME
	670	PRINT : PRINT "WHAT IS THE R IGHT ASCENSION?"
		PRINT "ENTER IN THE FORM HOU RS . MINUTES"
	690	PRINT "FOR EXAMPLE, 15 HOURS 35 MINUTES IS"
	700	PRINT "15.35"
	710	INPUT R
		R2 = (((R - INT (R)) # 100) / 60) + INT (R): REM RA IN DECIMAL DEGREES
	730	J = L - R2: REM HOUR ANGLE
	740	IF J > 0 THEN 830
	750	IF $J > 0$ THEN 830 J1 = ABS (J)

Circle 4 on Reader Service card.



760 IF J1 > 12 THEN 800 770 J = J1780 J2 = (J -INT (J)) # 60 790 GOTO 900 800 J = J + 24810 J2 = (J - INT (J)) * 60 820 GOTO 930 B30 J1 = ABS (J)840 IF J1 > 12 THEN 870 850 J2 = (J -INT (J)) # 60 860 GOTO 930 870 J = J - 24880 J = ABS (J)890 J2 = (J - I)12 = (J - INT (J)) * 60HOME : PRINT : PRINT "YOUR H OUR ANGLE IS "; INT (J);" HO 900 URS "; INT (J2 + .5);" MINUT ES" 910 PRINT "EAST" GOTO 950 920 HOME : PRINT : PRINT "YOUR H OUR ANGLE IS "; INT (J);" HO URS "; INT (J2 + .5);" MINUT 930 ES" PRINT "WEST" 940 PRINT : PRINT : PRINT : PRINT "PRESS 'RETURN' TO CONTINUE" 950 INPUT X\$ 960 970 GOTO 220 5000 REM DATE SUBROUTINE , 5010 REM ALLOWS DATE TO BE ENTE RED IN THE FORM MM/DD/YYYY FOR I = 1 TO LEN (Z\$) IF MID\$ (Z\$,I,1) < > NEXT I 5020 > "/" THEN 5030 REM I IS THE POSITION OF T HE FIRST'/' 5040 FOR N = I + 1 TO LEN (Z\$) IF MID\$ (Z\$,N,1) < > "/" THEN 5050 5060 NEXT N REM N IS THE POSITION OF T 5070 HE SECOND '/ 5080 M\$ = LEFT\$ (Z\$, I - 1):M = VAL (M\$) 5090 D\$ = MID\$ (Z\$, I + 1, N - I -1):D = VAL (D\$) 5100 Y\$ = RIGHT\$ (Z\$,4):Y = VAL (Y\$) 5110 IF M > = 1 AND M < = 12 THEN 5150 5120 VTAB (15): PRINT "THE MONTH ";M;" DOESN'T EXIST." 5130 VTAB (17): PRINT "PRESS 'RE TURN' AND START OVER." 5140 INPUT AS: GOTO 220 5150 IF D > = 1 AND D < = 31 THEN 5190 VTAB (15): PRINT "A MONTH D DESN'T HAVE ";D;" DAYS." 5160 VTAB (17): PRINT "PRESS 'RE 5170 TURN' AND START OVER. 5180 INPUT A\$: GOTO 220 IF Y > = 1583 THEN 5240 5190 VTAB (15): PRINT "THE YEAR 5200 HAS TO BE AFTER 1583" 5210 VTAB (16): PRINT "YOU TYPED ";Y 5220 VTAB (17): PRINT "PRESS 'RE TURN' AND START OVER." 5230 INPUT AS: GOTO 220 5240 REM DETERMINE DAY OF YEA R 5250 X1 = 365 * Y + INT ((Y - 1) / 4) - INT (0.75 * (INT ((Y - 1) / 100) + 1)) 5260 IF M > 2 THEN GOTO 5290 5270 X = 365 * Y + D + 31 * (M -1) + INT ((Y - 1) / 4) - INT (.75 * INT (((Y - 1) / 100) + 1)) 5280 GOTO 5300 5290 X = 365 * Y + D + 31 * (M -1) - INT (.4 * M + 2.3) + INT (Y / 4) - INT (.75 * (INT (Y / 100) + 1)) 5300 B = X - X15310 RETURN 6000 REM LONGITUDE AND CORRECTI ON FOR GMT 6010 DATA 85,38 6020 DATA 5



DIVERSI-DOS IS THE BEST

*** NEW *** NEW *** NEW ***

TLIST - Lists BASIC files without destroying the program in memory. Use TLIST to copy lines from one program to another / Improved list format without indents, for easier editing / Visible control characters / Also lists program in memory with improved format

Insert/Delete Mode - Makes program editing a pleasure! Insert characters in the middle of a line without re-typing. Also works for data entry!

Keyboard MACROS - Enter whole phrases with a single keystroke! Make your own custom editing keys, or redefine your entire keyboard (Dvorak keyboard included)

Wildcard file names - Enter only the first few letters of a file name (searches the directory for a match)

BSAVE — "A" and "L" parameters are not necessary (uses "A" and "L" from last BLOAD) Recognizable ESCAPE and INSERT mode cursors

Lowercase DOS commands accepted

Catalog abort key

Lists text files to screen or printer

"Of all the DOS enhancement packages reviewed in Peeling II to date, DIVERSI-DOS is the most powerful in terms of its capabilities coupled with its price. DIVERSI-DOS is the only product to speed up all areas of DOS-LOAD/BLOAD, RUN/BRUN, SAVE/BSAVE, as well as the READ and WRITE of text files...The documentation is superb. (Rating AA)" Peelings II Magazine

WHAT ARE YOU WAITING FOR???

Are you tired of waiting for DOS to load and save files? Are you tired of waiting for DOS to finish so you can type again? Are you tired of waiting for your printer? When you buy DIVERSI-DOS™ by Bill Basham, you won't have to wait any more! Here's why:

1. DOS speed-up: Apple DOS 3.3 takes 18 disk revolutions to read a single track, whereas **DIVERSI-DOS** reads or writes a track in just 2 revolutions. This speeds up file processing tremendously (see table).

2. Keyboard Buffer: DIVERSI-DOS allows you to type ahead, as fast as you can, without missing a single character.

3. Print Buffer: DIVERSI-DOS can use a RAM card (16K-128K) to temporarily save characters before they are printed. Thus, your computer won't have to wait for your printer to finish.

4. DDMOVER: DIVERSI-DOS can now be moved to a RAM card to increase the available memory in a BASIC program.

DIVERSI-DOS, the QUADRUPLE utility, requires a 48K Apple II, II+ or //e with DOS 3.3. A simple, menu-driven installation program is included on the un-protected disk. So what are you waiting for?

	APPLE DOS	DIVERSI-DOS
SAVE‡	27.1 sec.	5.9 sec.
LOAD‡	19.2 sec.	4.5 sec.
BSAVE*	13.6 sec.	4.1 sec.
BLOAD*	9.5 sec.	2.6 sec.
READ**	42.2 sec.	12.4 sec.
WRITE**	44.6 sec.	14.9 sec.
APPEND**	21.3 sec.	2.3 sec.
*Hi-res screen	\$ 80-sector BAS	IC program
** 52-sector ter	t file	

ORDER TOLL-FREE

Call NOW: 800 835-2246 ext. 127 (orders only) For information, call 815 877-1343 Disks normally shipped within 24 hours. Only \$30: Includes 1st class or foreign airmail. Sold by mail order only. Return in 30 days for full refund, if not totally satisfied!

FREE — with your order — FREE DOGFIGHT® II — By Bill Basham

 A special mail-order version of the arcade game for 1 to 8 players, recently listed #6 on the best seller list!

Send \$30 (U.S. funds) to: Diversified Software Research, Inc. 5848 Crampton Court Rockford, Illinois 61111
Name:
Address:
City
State: Zip Code:
Visa/Mastercard, C.O.D. or personal check accepted.
Card #:
Exp. Date:
C

The Apple_____ As a Kid's Personal Tool

Children of the future will have—by today's standards—magical software to help them learn. But even now, kids may use their Apples as their own personal tools, as this expert describes.

Most kids learn to use the pencil, blender, hammer and telephone in the comfort of their own homes. Learning to use these tools is part of growing up in the eighties. Now, add to this list the microcomputer.

Some adults believe the computer has only two functions for kids—as a game machine or a tutoring machine providing drill and practice in school subjects. Nonetheless, plenty of children have harnessed the computer as a childhood tool in ways that mirror adult business applications.

While I was learning to use VisiCalc (perhaps the most popular business tool ever developed), an eleven-yearold friend named Cindy informed me that she had used VisiCalc to organize her seashell collection. This was the first time I had stopped to consider kid's information storage and data processing needs. All kids compile information, be it baseball statistics, friends' addresses, phone numbers and birthdays or a collection of knockknock jokes.

When I was a youngster I kept my information about star constellations, rock collections, and secret coded information on my best friends in a series of black and white composition books, which I lugged around on my back in a school bag. Today's student often can be seen with a file disk taped to a notebook cover or carrying around a plastic disk box. A computer provides multiple ways to sort, format and revise the information stored within it.

by Molly Watt-

Until recently kids were stuck using adult tool programs like VisiCalc and Applewriter; few computer tool programs were developed specifically for kids. This situation is changing, so parents and teachers should be alert for new programs that help kids express their ideas and store information.

Disk Magazines


Window, by Window Inc., Watertown, MA, provides a regular column to use with VisiCalc, which must be booted before loading the Window program. The Vol. 1, No. 3 disk column, "The Sad Story of the Sox," compiles baseball statistics. This project integrates the computer's capabilities as a calculator, data processor and sorter with a kid's love of the grand old game. Also included is "Mini-Songwriter," a program that helps kids create computer music (see Photos 1 and 3).

A previous issue includes an electronic notebook database manager by Bill Crouch with suggestions—aimed, I suspect, at the adult user—for organizing lists, mailing labels, class rosters, recipe files and home inventories. I watched a grade school friend experienced with computers produce an alphabetical list of her friends and their phone numbers, which she posted next to her phone.

Scholastic Wizware's first issue of Microzine included a tool for organizing secret files. This program combines a kid's natural interest in secrets with the metaphor of a recipe box that stores information. The program sorts by alphabetizing the "cards." The second tool provides a simple drawing language to create computer graphics posters. The commands are similar to Logo and Delta Drawing: R for right, L for left, U for up, D for down plus a number input to indicate a line's length in a chosen direction. Then, as in Basic, type RUN to see your poster program or NEW for a fresh start. This program will enhance any computer literacy program.

The Semantic Calculator, developed by Judah Schwartz at Education Development Center and produced by Sunburst, helps teach mathematical operations. The electronic notepad provides a database for "how many" of "what." Most computational mistakes

Molly Watt was an elementary school teacher and administrator for more than twenty years, and a parent for the past quarter century! She currently coordinates the Institute in Educational Computing at Keene State College, Keene, New Hampshire, and is writing Teaching Logo's Power, to be published by Addison-Wesley in 1984. Write to her at Gregg Lake Road, Antrim, NH 03440.



One of many interesting scenes from "Mini-Songwriter," a program in Window disk magazine.

arise from losing track of these two items. In the Semantic Calculator, the user fills in line A and line B of the notepad as follows:

	How Many?	What?
Α	3	Apples
В	5	Oranges

Then s/he instructs the computer to add them. (How many of us remember

adding apples and oranges—or bushels and inches—and receiving a large red X and a sense that math was too confusing?) The computer, unlike my sixth grade teacher, responds to this instruction very reasonably, asking, "Can apples be converted to oranges or can oranges be converted to apples (yes or no)?" If the user answers "no" the program replies: "Apples and oranges are both what?" If s/he answers "fruit" the program completes the operation with: "3 fruit and 5 fruit = 8 fruit." If the user had said "snakes," "trees" or "pests," the program would have continued in just as obliging a manner. After all, it *is* a dumb machine waiting





Photo 1. Keyboard used in Window's "Mini-Songwriter."



MAIL MANAG A NEW PROFESSIONAL STANDARD The ONE Mailing List/File Management Program that creates Mail Merge files for all versions of APPLEWRITER II SCREENWRITER II EXECUTIVE SECRETARY MAGIC WINDOW II and for its own, Built-In, Word Processor. 9999 record capacity specify field names & lengths or use default

rinstant search over any combination of fields

- -sort by name, zip code or any other field
- print labels in 1 to 4 columns, also envelopes lists, invoices (does math) and forms
- -user-defined print formats stored on disk text insertion anywhere in output (e.g., Att: Occupant, Sales Director, Please Forward)
- duplication identification ~ mass change & delete restructure file at any time without retyping data
- create subfiles and DIF files merge files
- screen prompts for commands easy to learn
- extensively field tested detailed manual - Educational Guide to Principles of Data Base
- Management free with every purchase
- Apple II+ or Ile, Franklin, etc., 48K, min. 1 disk drive

\$89.95



MEMORY JOGGER, a unique appointment calendar and time management system that is the perfect com-plement to MAIL MANAGER. Features a calendar calibrated for the next 100 years, one-time entry of recurring events, project scheduler and auto day-of-the-week function. \$39.95. Both programs for \$99.


Circle 154 on Reader Service card.

to do our bidding.

Bank Street Writer

The program most closely emulating computer office applications is Bank Street Writer, the word processor produced by Broderbund for home use and Scholastic for school use. Bank Street Writer fulfills young writers' needs as determined by research conducted at New York City's Bank Street College. Many parents and teachers use this top-selling program because they find it friendlier than those programs designed to meet adult needs. Using Bank Street Writer doesn't require a manual or a tutorial-though they're provided-or a special course. You just sit down and use it.

Kids use this word processor to organize their riddle collections, write book reports, send letters to their friends, write novels and produce school newspapers. Its convenient prompts keep



Fast 3-D action from the author of "SPACE VIKINGS!" 48K Apple® II Plus or Apple® // e with disc drive. \$39.95 Direct Orders add \$1.50 postage and handling. Specify UPS or first class mail. (Apple is a registered trademark of Apple Computer, Inc.) DEALER INQUIRIES INVITED.

> Harvest Time Software Co. P. O. Box 1527 Jacksonville, Texas 75766 (214) 586-6860

reminders about program functions at the top of the screen. It helps kids present teachers with neat, readable work.

Some educators suspect using a word processor in school writing programs may make us a nation of writers again, as some believe we were before the advent of telephones and television. A kid having a personal word processor may become as ordinary within a decade as having a collection of felt tip pens is today!

Rocky's Boots

An excellent example of a kid's personal tool is Rocky's Boots, produced by The Learning Company. I consider playing games an essential element of a child's search for wisdom and knowledge; Rocky's Boots amply provides a child a stimulating environment for learning about computer science and logic gates while s/he creates an original arcade game. Unfortunately, after spending hours to master the program's tools, one cannot save to disk any games created. I found myself leaving the computer on for hours in a desperate attempt to preserve my game.

The Future

Five years from now these educational tools will seem incredibly limited. Word processing programs will include comments to help kids write more effectively. Spelling checkers and dictionaries will be included for the youngest writer's needs. Perhaps a child will be able to dictate directly into the word processor. There will be a plethora of programs available for writing complex musical compositions. Painting by graphics pad will be infinitely more refined than by the Koala Pad. Someday soon kids could use a text manipulator, music composer, graphics pad and a note pad simultaneously on different sections of the same screen. Kids of the future may have the tools at their fingertips to produce homemade animated, musical productions and send them directly over telephone wires to their friends' homes-the same way our kids wander around the neighborhood putting on plays about Star Wars and The Wizard of Oz!

PAS BUILDE CORPORATION The ONLY BUFFER that let's your Apple II & Ile PRINT PARALLEL! PRINT SERIAL! PROCESS/COMPUTE/ENTER DATA!

EXPANDABLE TO 64K

No more waiting for your printer or other peripherals to finish with your Apple before you can use it again. Just plug the P/S Buffer Card into any slot and cable-connect to your parallel output card. After transfering your data to buffer (it takes only seconds), you'll be able to continue using your Apple in a normal fashion while printing parallel, or serial... or both parallel and serial – all at the same time.

In the dual printing mode, data to be printed parallel and serial are stored separately in the buffer memory. The memory is divided between them by intelligent firmware, proportional to the storage requirements of each. The memory is expandable to 64K maximum in increments of 16K with plug-in RAM modules available from your dealer.

P/S Buffer Card has both a parallel output port and an RS-232C standard serial output port. When you need to change from parallel to serial, serial to parallel, or output both simultaneously, you don't have to physically change cards. The intelligent firmware lets you do it by either software command or (optional) hardware switch.

P/S Buffer Card interfaces with most popular parallel printer cards including Apple,[™] Epson,[™] Grappler,[™] Graphitti,[™] PRT-1,[™] and Tymac.[™] If you don't already have a parallel card, order the P/S Buffer "Stand-Alone" Card. It includes a built-in parallel interface. An optional graphitti plugin ROM allows you to dump the Apple hi-res graphic screens with a few simple keyboard commands.

SUGGESTED RETAIL PRICES:

P/S 16K BUFFER CARD. For use with existing parallel interface card **\$125**.

P/S 16K BUFFER "Stand-Alone" CARD with PARALLEL INTERFACE \$199.

16K RAM MEMORY EXPAN-SION Plug-In MODULES (64K Total Maximum) Each . . . **\$25**. Many applications programs and operating systems such as CP/M[®] and Apple Pascal[®] require that the parallel interface be in a specific slot. So, leave it there. When you wish to print parallel, or serial, or both at the same time, just "tell" P/S Buffer Card what to do. It's that easy.

See your local dealer for details.

Hardware "SWITCH" Option . . **\$25**.

EUS PRODUCTS INCORPORAT

45277 Fremont Blvd. • Fremont, CA 94538 • (415) 490-2370

Circle 383 on Reader Service card.



Buyer's Guide to Word Processors

Here's the place to start your shopping trip.

- by Larry Strong-

These days, choosing the right word processor requires dedication and stamina. Each new week ushers in a new round of wp packages, all of them claiming superiority. In one way it's pleasant having such a vast variety of products from which to choose. But after a while it gets to be an endurance contest as you wade through all the buzzwords, hype and hoopla.

To help you make your decision, *in-Cider* this month presents a buyer's guide to word processors. The first part of the guide summarizes the important features you should seek in a word processor. The second part of the guide is an easy-to-read chart listing the major word processor packages for the Apple and a breakdown of their features.

Documentation

Critical to a word processor is the quality of its documentation. It should adequately describe the software. The writing should be clear, professionally printed and logically laid out. Some manufacturers include extra touches.

Don't underestimate the importance of an index—if you want to find a quick answer it's a godsend.

Disk Policy

Most word processors include an original and back-up copy of the software. Some systems are not copyprotected so that you can make your own back-up. If you end up with a damaged disk, some manufacturers will replace it free and some won't.

Special Hardware

The basic configuration for the 84 Cider December 1983

word processors included in the guide consists of an Apple II Plus or Apple IIe with 48K of memory, one disk drive, a monitor and a printer. Several systems require a one-wire shift mod—usually included—so that the shift key can be used for capitals.

Printer Interface

If you already own a printer, be sure to get a word processor that will interface with it. Most systems have the driver pre-programmed so that you can select from a menu and match the printer you are using. Even though your printer may not be listed, it still might work with one of the pre-programmed drives. Several systems allow you to write your own driver, thus allowing you to interface with any printer.

A third method by which to control your printer is to embed control characters in the text of your document.

Screen Format

How your text looks on the screen is crucially important. Ideally, you would see everything including upperand lowercase and the entire body of your document. This is impossible, however, because you are initially limited to uppercase only, 40 columns and a maximum of 24 lines.

To solve the upper-/lowercase problem, some systems use the escape key as a shift key and show uppercase in inverse on the screen. A second solution is to use an upper-/lowercase module in the computer which actually displays text in upper- and lowercase. A third approach is to use hi-res graphics and create your own upper-/lowercase characters. Yet another solution is to use an 80-column board which gives upper- and lowercase characters. Almost without exception you are limited to displaying a maximum of 24 rows. All systems use vertical scrolling.

There are several approaches to solving the 40-column display problem. The first is horizontal scrolling. When you reach either side of the screen, text is scrolled to either the left or right.

A second approach is to use hi-res graphics. Depending on your software and your system, you can display up to 70 columns on the screen. With this method you don't have to purchase additional hardware. A third solution is to purchase an 80-column card which will display your text in upper- and lowercase in 80 columns.

Another consideration is the monitor you use. If you can live with a 40-column display, then a television set will be adequate. However, the resolution diminishes rapidly when you display more than 40 columns. It is therefore preferable to use a good hires monitor.

Report Format

A number of word processors create form letters. This function allows you to merge variable data with a standard letter and then sit back and watch as your Apple prints out one customized letter after another.

Headers and footers are nice features. You create them once and subsequently they are printed on each page. Another noteworthy feature is "autopage numbering," which automatically and sequentially numbers your text pages. Justification of the right margin will give your document that profes-

KAISOREDB


How about a musical interlude? With Simply Music[™] you can learn, compose, perform, even teach music right in the privacy of your own Apple.

Bye, bye, keyboredom! From \$995



Special Christmas Package

Simply Music, the microcomputer based synthesizer software and hardware system. For the name of your nearest dealer call (800) 227-1817 Ext. 65. Syntauri Corporation, 4962 El Camino Real, Suite 112, Los Altos, California 94022.



Circle 297 on Reader Service card.

Apple is a registered trademark of Apple Computer Incorporated. Simply Music is a registered trademark of Syntauri Corporation.

	a - 14					×.		8 R							
	Documenta	ation			Dis	k Policy				rinte erfac	(T)		•		Screen
		Size	Pages	Index	Backup	Damage Replacement	Upgrade Copy	Special Hardware Required	Write Your Own Driver	Embedded Printer Control Code	Pre-Programmed Interfaces	Upper/Lowercase	Horizontal Scrolling	Hi-Res Screen	80-Column Board Compatible
	Apple Writer II	6×9	106	N	Included	90 days free,	Free	None	N	Y	N	Note 1	N	Υ.	Y
	Bank Street Writer	5¼ × 7¼	35	Y	Included	then \$15 \$5	N	None	N	N	Y	Note	N	Y	N
	Circa Script	5¼ × 8½	48	Y	Copyable	No charge	Free swap	None	N	Y	Y	1 Note	N	N	Apple lle
	The Correspondent	9 × 12	80	Y	Included	\$10	\$20	None	N	Ŷ	Y	Note	Y	N	Apple IIe
	Docuwriter	8½ × 11	N/A	Y	\$10	90 days	Variable	None	N	Y	Y	Y	N	N	N
	Easy Writer	6×9	78	Y	Included	free 90 days free	Terms N	None	Y	Y	Y	N	Y	N	Y
	Executive Secretary	8½ × 11	89	Y	Upon registration	then \$20 \$7.50 for one year	\$7.50 for one year	80-column board	N	Y	Y	Y	N	N	Y
	Format II, Enhanced Version	7×9	N/A	Y	Copyable	\$30	\$30	80-column card	N	Y	N	Note 1	Y	N	Y
	The Incredible Jack	5½ × 5½	127	Y	Free upon registration	Free	Free	64K, 2 disk drives	N	N	Y	Y	Y	N	Y
6	Letter Perfect	10 × 11 ½	97	Y	\$30	\$10	\$30	None	Y	Y	Υ	Note	Y	Y,	Y
	Magic Window II	7 × 10	150	Y	\$20	90 days free	N/A	None	N	Y	Y	Note 1	Y	Y	Y
	PFS:Write	6×8½	140	Y	Included	90 days free	\$35	None	N	Y	Y	Y	Y	N	Y
	Pie Writer	6×9	164	Y	Copyable	N	N	None	Y	N	Y	Note 1	Y	N	Y
	Power Text	8½ × 11	350	N	Copyable	5-year warranty	Variable	64K, 2 disk drives	N/A	Y	Y	Note 1	Y	N	Y
	Quickwriter	8½ × 11	4	N	Copyable	N	\$5	None	N	Y	N	lle	N	N	N
1	School Writer II	8½ × 11	10	N	Copyable	90 days free	N	None	Y	Y	N	Y	N	Y	N
	ScreenWriter II	5½ × 8½	321	Y	Included	\$5	\$15	None	Y	Y	Y	Note 1	N	Y	II + , N; Ile; Y
	Select: The Word Processor	8½ × 11	107	Y	Copyable	Free	Free	None	N	Y	Y	Y	Y	N/A	Y
•	Super-Text Home/Office	6×9	11	Y	Included	\$10	Variable	None	N/A	Y	Y	Note 1	Y	Y	N
1	Super-Text Professional	6×9	124	Y	Included	\$10	Variable	80-column board	N/A	Y	Y	Note 1	Y	N	Y
	Word Handler II	6×8½	106	Y	\$15	Free	Free	None	Y	N	Y	Note 1	N	Y	Y
	Write Away	N/A	175	Y	Copyable	Full Warranty	Variable	None	Y	Y	Y	Note 1	N	N	Y
1	Write-On!	5×7	70	Ň	\$5	Free	N	None	Y	Y	Y	Note 1	Y	Y	N
	The Write Stuff	7½ × 10	96	Y	Included	90 days free then \$15	Half- price	None	N	Y	Y	Y	N	N	Y
	Zardax	5½ × 8½	200	Y	Included	90 days free then \$15	Free	Keyboard connector, II +	Y	Y	Y	Y	Y	Y	Y

Note 1: Accepts one-wire shift mod and upper/lower case mode

Format							Screen Display		Edit mode			de					
Format							Screen	Screen Display (cursor move			nent)			Ξ.			
Form Letters	Headers and Footers	Auto Page Numbering	Justification	Centering	Subscript	Underline	Bold	Final Form	Page Number	Tabs	Word	Paragraph	Screen	Page	Block Actions	Find/Replace	Price
Ŷ	Y	Y	Y	Y	Embedded	Y	N	Y	N	N	Y	Y	N	N	Y	Y	\$150 II + \$195 Ile
N	Y	Y	N	Y	N	N	N	N	N	N	N	N	N	N	Y	Y	\$69.95
Y	Headers only	Y	Y	Y	Y	Y	Y	N	N	Y	N	Y	Half	N	Y	Y	\$39.95
N	N	N	Y	Y	N	N	N	Y (with 80-column card)	Y	Y	Y	Y	Y	Y	Y	Find Only	\$44.95
Y	N/A	Y	Y	Y	Y	Y	N	Y (with wraparound)	N/A	Y	N	N	N	N ·	N	Y	\$79.95
N	Y	Y	Y	Y	Y	Y	Y	Y (with wraparound)	N	Y	Y	N	Y	N	Y	Y	\$99.9 5
Y	Headers only	Y	Y	Y	Embedded	Y	Embedded	Y	Note 2	N	Y	N	Y (haif screen also)	Note 3	Y	Y	\$250
Y	Y	Y	Y	Y	Y	Y	Y	Y	Y	Y	Y	Y	Y	Y	Y	Y	\$ 150
Ŷ	Y .	Y	Y	N	N	N	N	Y (with 80-column card)	N	Y	N	N	N	N	Y	N	\$ 179
Ŷ	Y	Y	Y	Y	Y	Y	Y	Y.	Y	Y	Y	Y	Y	Y	Y	Y	\$149.95
Y	Headers only	Y	Y	Y	Y	Y	Y	Y (with 80-column card)	Y	N	N	N	Y	Y	N	Y	\$149.95
Y	Y	Y	N	Y	N	Y	Y	Y	Y	Y	Y	N	Y	N	Y	Y	\$125
Y	Y	Y	Y	Y	N	Y	Y	N	Note 2	N	Y	Y	Y	Ŷ	Y	Y	\$149.95
Y	Y	Y	Y	Y	Y	Y	Y	Y	N	N	Y	Y	Y	N	Ŷ	Y	\$299
Y	N	N	Y	Y	N	N	N	Y (with wraparound)	N	Y	N	Y	Y	Y	Y	Y	\$14.95
N	N	N	N	N	N	N	Ν	N	Y	N	N	N	Y	Y	N	N	\$29.95
Y	Y	Y	Y	Y	Y	Y	Ŷ	Y	Y	Y	Y	N	Y	N	Y	Y	\$129.95
Ŷ	Y	Y	Y	Y	Y.	Y	Y	Y	Y	Y	Y	Y	Y	Y	Y	Y	\$495
Y	Ŷ	Y	Y	Y	Y	Y	Y	Y	Y	Y	Y	Y	Y	Y	Y	Y	\$99
Ŷ	Y	Ŷ	Y	Y	У	Y	Y	Y	Y	Y	Y	Y	Y	Y	Y	Y	\$99
Y	Y	Y	Y	Y	Y	Ŷ	Y	Y	Y	Y	Y	Y	Y	Y	Y	Y	\$59.95
Y	Y	Y	Y	Y	Y	Y	Y	Y	N	N	Y.	N	Y	N	Y	Y	\$175
Y	Y	Y	Y	Y	Y	Y	Y	N	Y	Y	Y	Y	Ŷ	Y	Y	Y	\$129.95
Y	Y	Y	Y	Y	N	Ŷ	Y	Y (with wraparound)	Y	Y	Y	Y	Y	Y	Y	Ŷ	\$99.95
Ŷ	Y	Y	Y	Y	Y	Y	Y	Y	Y	N	N	N	N	N	Y	Y	\$210
L					Note 2: Door	ument	line number	Note 3: G			t line		or				

Note 2: Document line number

Manufacturers' Addresses:

Apple Writer II Apple Computer Inc. 20525 Mariana Avenue Cupertino, CA (408) 996-1010 Bank Street Writer Broderbund Software Inc. 17 Paul Drive San Rafael, CA 94903 (415) 479-1170

CircaScript Circadian Software Inc. P.O. Box 1208 Melbourne, FL 32901 (305) 723-5717

The Correspondent Southwestern Data Systems 10761 Woodside Avenue—Suite E Santee, CA 92071 (619) 562-3670

Docuwriter CMA Micro Computer 55722 Santa Fe Trail Yucca Valley, CA 92284 (619) 365-9718

EasyWriter Information Unlimited Software 2401 Marinship Way Sausalito, CA 94965 (415) 331-6700

Executive Secretary Sof/Sys Inc. 4306 Upton Avenue South Minneapolis, MN 55410 (612) 929-7104

Format II, Enhanced Version Kensington Microware 919 Third Avenue New York, NY 10022 (212) 486-7707 The Incredible Jack Business Solutions Inc. 60 East Main Street Kings Park, NY 11754 (516) 269-1120

Letter Perfect LJK Enterprises Inc. 7852 Big Bend Boulevard St. Louis, MO 63119 (314) 962-1855

Magic Window II Artsci Inc. 5547 Satsuma Avenue North Hollywood, CA 91601 (213) 985-5763

PFS: Write Software Publishing Corp. 1901 Landings Drive Mountain View, CA 94043 (415) 962-8910

Pie Writer Hayden Software 50 Essex Street Rochelle Park, NJ 07662 (800) 631-0856

Power Text Beaman Porter Inc. Pleasant Ridge Road Harrison, NY 10528 (914) 967-3504

Quickwriter L.A.S.T. 619 Sarver Ave. Montgomery, AL 36109 (205) 271-1531

School Writer Peak Software 868 Heartwood Circle Fruit Heights, UT 84037 (801) 544-3755 ScreenWriter II Sierra On-Line Inc. Sierra On-Line Building Coarsegold, CA 93614 (209) 683-6858

Select: The Word Processor Select Information Systems 919 Sir Francis Drake Boulevard Kentfield, CA 94904 (415) 459-4003

Super-Text Home/Office Super-Text Professional Muse Software 347 North Charles Street Baltimore, MD 21201 (301) 659-7212

Word Handler II Silicon Valley Systems Inc. 1625 El Camino Real #4 Belmont, CA 94002 (415) 593-4344

Write Away Midwest Software Associates P.O. Box 301 St. Ann, MO 63074 (314) 997-6470

Write-On! Datamost Inc. 8943 Fullbright Avenue Chatsworth, CA 91311

(213) 709-1202

Zardax Action-Research Northwest 11442 Marine View Drive Southwest Seattle, WA 98146 (206) 241-1645

This Publication is available in Microform.

University Microfilms International

8 G			
Name			
Institution			tay, one state
Street		o-o	
City			* 0
State	Zip		2
100 Marth 7 L D	oad, Dept. P.R., A	on Arbor Mi 4	106



inCider does not keep subscription records on the premises, therefore calling us only adds time and doesn't solve the problem.

Please send a description of the problem and your most recent address label to:



Thank you and enjoy your subscription

ATTENTION :: Foreign Computer Stores/Magazine Dealers

You have a large technical audience that speaks English and is in need of the kind of microcomputer information the Wayne Green Publications group provides.

Provide your audience with the magazines they need and make money at the same time. For details on selling <u>Microcomputing</u>, <u>80 Micro</u>, <u>Desktop Computing</u>, <u>inCider</u>, <u>HOT CoCo</u>, <u>RUN</u>, and <u>Wayne</u> <u>Green Books</u> contact:

> Sandra Joseph World Wide Media 386 Park Ave. South New York, N.Y. 10016 Phone—(212) 686-1520 Telex—620430

sional look. Subscript and superscript put characters one-half line below or above the line you are typing on.

Screen Display

A great deal of helpful information can be shown on the screen. However, when you have printer control codes, formatting codes, 40-column wraparounds, paragraph markings and such, you begin to wonder what your document will actually look like. To handle this problem, several systems display on the screen how your document will appear in its final form.

Good word processors display the page and line number of the text location you are working on at any given time. It also is helpful to have a tab line to display your tab stops. Numerous other aids are offered from system to system such as help menus, document name, storage space left, total characters used, justification mode, etc.

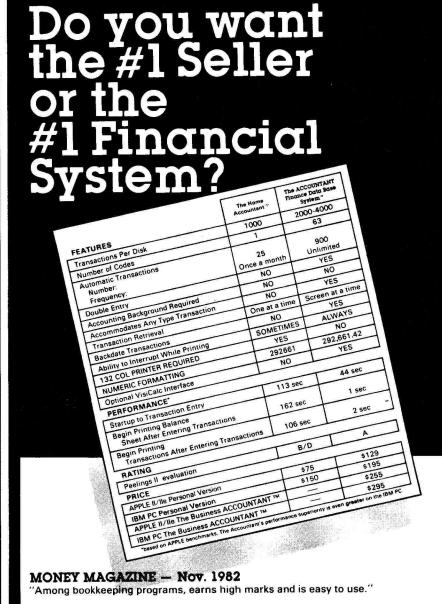
Edit Mode

All word processors allow the user to move the cursor a character or a line at a time. But do you need the capability to move the cursor a paragraph, screen, page or more at a time? It's extremely handy to define a block of text and then delete, copy or move it. With global find and replace, you define a string of characters or text and to what vou'd like it changed. The program then automatically makes the specified handled changes. Deletions are similarly.

Conclusion

Before buying a word processor, make a list of the features you want and the hardware you already own. From there, pinpoint all packages that meet your personal requirements. Don't hesitate to call a manufacturer with any questions you may have. And finally, try before you buy. If possible, borrow a copy from a friend or use your dealer's copy.

This buyer's guide was prepared through the joint efforts of author Larry Strong and the inCider staff. Much of the information in the accompanying chart was supplied by the respective manufacturers.



CREATIVE COMPUTING - Jan. 1983

"The documentation is thorough, easily read, and complete." "The program is so easy to use that rarely will reference have to be made to the

SOFTALK – Jan. 1982 "For the home user (and perhaps in tom Os complex small business), the best package we evaluated was The the DONTANT by Decision Support Software." "The ACCOUNTANT does a beed, make financial management a simple and straightforward provide e."

INFOWORLD - Jan. 3/10, 1983

"Complete flexible financial data base package for the home user." ... exceptionally fast. ... highly recommend."

The ACCOUNTA Finance Data Base System™

Decision Support Software Inc. 1438 Ironwood Drive, McLean, VA 22101 • (703) 241-8316 • Orders Only: (800) 368-2022 Apple™, IBM*, VisiCalc™, The Home Accountant™ are trademarks of Apple, IBM, VisiCorp , and Continental Software respectively

Dear Reader, Merry Christmas From J.A. Mills and J.J. Fedak

As the holiday season nears, our friends and acquaintances "Happy Holidays." As a computer-oriented person, would you like to include your Apple in all the merriment? The following program will do the trick.

This program lets you generate personalized Christmas (or holiday) cards with pre-printed addresses. The entire process takes two passes through the printer—one each for the card side and address side. The program was written on an Apple II Plus with an NEC8023 printer controlled by a Grappler II Plus interface card. You easily may adapt printer controls to your own needs.

The program's menu choices are:

A) Create address file. This lets you enter a name/address file which also contains the "hello" and "closing signature" names for your card list.

B) *Print card pictures*. This generates cards in the order you entered the name/address file.

C) Address cards. After removing the printed cards from your printer and turning the paper back-to-front (with the first card printed in the first position), this menu choice lets you print return and mailing addresses in the same order as the cards.

X) *Exit*. This option lets you cleanly exit the program.

Lines 110 through 160 contain sev-




eral string variables containing printer function codes. You can change these lines to the code your particular printer requires.

Lines in the 10000 series create the name/address file. Lines in the 20000 series "draw" the cards. Lines in the 30000 series "address" the cards. Lines in the 40000 series are short subroutines called from other areas.

When completed, you may tailor each card to the size of a standard business envelope as follows: Fold the envelope just above the return address; bring the bottom flap up and insert it under the flap formed by the first fold; and seal with a "festive" adhesive sticker (available in most 5 & 10s or card shops).

We wish you a happy holiday season and hope you use this program to wish your friends a happy holiday, too!

Please address correspondence to J.A. Mills and J.J. Fedak, PO Box 06021, Columbus, OH 43206.



	CHOICE> ":	
90	CHOICE> "; GET A\$: IF A\$ < > "A" AND A\$	
	< > "B" AND A\$ < > "C" AND	14
	A\$ < > "X" THEN 90	
100	PRINT A\$: IF A\$ = "X" THEN 9	
100		
	00	
	REM >>>PRINT CONTROLS(<<	
120	EL\$ = CHR\$ (18): REM (ENLARG	
	ED ON)	
130		
	ED OFF)	
4.40		
140	· · · · · · · · · · · · · · · · · · ·	
	EED)	
150	TF\$ = CHR\$ (27) + "P": REM (
	TYPEFACE)	
160	PS\$ = CHR\$ (9) + "G2D": REM	
	(PRINT SCREEN)	
170		
170		
-	0	
180	IF A\$ = "B" THEN GOSUB 2000	
	0	
190	IF A\$ = "C" THEN GOSUB 3000	
	0	12
200	GOTO 30	
900		
700		
	"XMAS CARDS - ENDED": NORMAL	
	: PRINT	
999	END	
1000	10 REM XXXADDRESS INPUT ROUTI	
	NEXXX	
1001	10 TEXT : HOME : INVERSE : PRINT	
	"XMAS CARDS - ADDRESS INPUT"	
	: NORMAL : PRINT	
1000	20 GOSUB 11000: REM (ADDRESS	
1002		
	START)	
1003	30 IF EF = 0 THEN GOSUB 1200	
	0: REM (PROCESS ADDRESS)	
1004	0 IF EF = 0 THEN 10030	
	GOSUB 13000: REM (ADDRESS	
	END)	
1000		
1077	9 RETURN	
1100	0 REM XXADDRESS STARTXX	
1101	0 INPUT "ENTER ADDRESS FILE	
	NAME> ";FL\$: IF LEN (FL\$) =	
	0 THEN 11010	
1102	20 CD\$ = CHR\$ (4) /	
	BO PRINT : PRINT CD\$;"OPEN ";	
1103		
1104	0 PRINT CD\$;"DELETE ";FL\$	
	50 PRINT CD\$;"OPEN ";FL\$	
	50 EF = 0	
1107	0 GOSUB 14000: REM (INPUT AD	
	DRESS)	
1199	P9 RETURN	
	0 REM XXPROCESS ADDRESSXX	
1206	NEAL XXEROLEGG HUUREGGXX	

RESS CARDS"

Т"

PRINT : HTAB 4: PRINT "X) EXI

PRINT : PRINT : PRINT "ENTER

PRINT : HTAB 4: PRINT "B) PRI 50 NT CARD PICTURES" 60 PRINT : HTAB 4: PRINT "C) ADD

12010 PRINT : PRINT CD\$;"WRITE " ;FL\$

Howa irema hmken offwate



hat does a fireman know about designing software? Nothing. Usually.

Meet Dennis Jarvis, a firefighter from Southern California. About five years ago he broke his leg in a fire-related accident and was confined to the house for about six months. To keep him occupied, Dennis' wife bought him a computer.

Dennis had never used a computer before. But he proved to be a natural.

Dennis was soon writing his own programs. And Basic Accounting from Firefighter was born.

It was brilliant.

And so simple, you don't have to know anything about accounting theory to use it.

But don't get the wrong idea. Just because it's simple, doesn't mean it's not smart, too.

Basic Accounting from Firefighter has so many more features and capabilities than the best selling accounting package, there's no room to list them in this ad. You'll just have to ask your dealer to show you.

Dennis? He returned to the Fire Department soon after his leg healed, but remains the spearhead of Firefighter Software.

In fact, in his never-ending efforts to make Firefighter the most personal, most supported software, Dennis has set up a telephone hotline to answer your questions and provide consultation. That's just Dennis' way of insuring Firefighter remains superior, always simpler yet smarter.

Hotline: (213) 991-8200

FIREFIGHTER. SIMPLER, SMARTER SOFTWARE.



31245 La Baya Drive, Westlake Village, CA 91362

Listing continued. PRINT A1\$ 12020 12030 PRINT A2\$ 12040 PRINT A3\$ 12050 PRINT A4\$ PRINT A5\$ 12060 PRINT A6\$ 12070 12080 PRINT A7\$ 12090 PRINT CD\$ GOSUB 14000: REM (GET ADDR 12100 ESS) 12999 RETURN REM **ADDRESS END** 13000 PRINT : PRINT CD\$;"WRITE " 13010 ;FL\$ PRINT ">>>EOF<<< 13020 PRINT CD\$:"CLOSE ":FL\$ 13030 13999 RETURN 14000 REM XINPUT ADDRESSX TEXT : HOME : INVERSE : PRINT 14010 "XMAS CARDS - ADDRESS INPUT" : NORMAL : PRINT PRINT "ENTER MAILING NAME" 14020 14030 GOSUB 15000: REM (ENTER IN FO) $14040 \ A1\$ = Z\$: IF$ LEN (Z \$) = 0 THEN EF = 1: GOTO 14999 14050 PRINT "ENTER GREETING NAME 14060 GOSUB 15000: REM (ENTER IN FO) 14070 A2\$ = Z\$: IF LEN (2\$) = 0 THEN 14020 14080 PRINT "ENTER NUMBER AND ST REET" 14090 GOSUB 15000: REM (ENTER IN F0) LEN (Z\$) = 0 THEN 14100 A3\$ = Z\$: IF 14050 PRINT "ENTER CITY" 14110 GOSUB 15000: REM (ENTER IN 14120 FO) 14130 A4\$ = Z\$: IF LEN (Z\$) = 0 THEN 14080 PRINT "ENTER STATE" 14140 GOSUB 15000: REM (ENTER IN 14150 FO) LEN (2\$) = 0 THEN 14160 A5\$ = Z\$: IF 14110 14170 PRINT "ENTER ZIP" GOSUB 15000: REM (ENTER IN 14180 FO14190 A6\$ = Z\$: IF LEN (2\$) = 0 THEN 14140 14200 PRINT "ENTER CLOSING NAME" GOSUB 15000: REM (ENTER IN 14210 FO) 14220 A7\$ = Z\$: IF LEN (2\$) = 0 THEN 14170

TEXT : HOME : INVERSE : PRINT 14230 "XMAS CARDS - ADDRESS INPUT" : NORMAL : PRINT

14240 PRINT "CURRENT ADDRESS:": PRINT

Listing continued.

PRINT A1\$: PRINT A2\$: PRINT 14250 A3\$: PRINT A4\$;", ";A5\$;" A6\$: PRINT A7\$ PRINT : PRINT "IS THIS INF 14260 ORMATION CORRECT? (Y/N) "; GET KB\$: IF KB\$ < > "Y" AND 14270 KB\$ < > "N" THEN 14270 PRINT KB\$ 14280 IF KB\$ = "N" THEN PRINT CHR\$ 14290 (7); CHR\$ (7); CHR\$ (7): GOTO 14010 14999 RETURN REM XXENTER INFOXX 15000 POKE 51,65: CALL - 657 15010 15020 Z\$ = "": REM (NULL STRING) 15030 Z = 51215040 Z1\$ = CHR\$ (PEEK (Z) - 12 8): IF Z1\$ = CHR\$ (13) THEN 15999 $15050 \ Z = Z + Z =$ 15060 Z = Z + 1GOTO 15040 15070 15999 RETURN 20000 REM XXXPRINT CARDSXXX TEXT : HOME : INVERSE : PRINT 20010 "XMAS CARDS - PRINT CARDS" : NORMAL : PRINT GOSUB 21000: REM (START CA 20020 RDS) 20030 IF EF = 0 THEN GOSUB 2200 0; REM (PRINT CARDS) IF EF = 0 THEN 20030 20040 GOSUB 23000: REM (END CARD 20050 S) 20999 RETURN 21000 REM XXSTART CARDSXX 21010 EF = 0INPUT "ENTER ADDRESS FILE 21020 NAME> ";FL\$: IF LEN (FL\$) = 0 THEN 21020 21030 PRINT : PRINT CD\$; "VERIFY ";FL\$ PRINT : PRINT CD\$;"OPEN "; 21040 FL\$ 21050 HGR2 HCOLOR= 6 21060 21070 Y0 = 85:YI = - .15:XL = (Y - Yi) ¥ .50 FOR X = 0 TO 279 21080 IF Y0 < 80 OR Y0 > 105 THEN 21090 YI = - YIHPLOT X,0 TO X,Y0:Y0 = Y0 + 21100 YI NEXT 21110 HCOLOR= 4: HPLOT 10,20 TO 21120 30,20 21130 HPLOT 20,11 TO 20,40 21140 HPLOT 15,15 TO 25,25

Listing continued.

HPLOT 25,15 TO 15,25 21150 21160 FOR A = 1 TO 20 21170 X = INT (RND (1) ¥ 190) + 35 21180 Y =INT (RND (1) ¥ (Y0 -5)) 21190 HPLOT X,Y TO X + 1,Y TO X + 1,Y + 1 TO X,Y + 1 21200 NEXT 21210 X = 40:Y1 = 80:Y2 = 110:PC = .25: GOSUB 24000 $21220 \times = 250$; Y1 = 90; Y2 = 130; PC = .4: GOSUB 24000 $21230 \times = 200:Y1 = 90:Y2 = 110:PC$ = .5: GOSUB 24000 21240 X = 80:Y1 = 70:Y2 = 95:PC = .3: GOSUB 24000 $21250 \times = 100:Y1 = 100:Y2 = 130:P$ C = .25: GOSUB 24000 21260 X = 190:Y1 = 130:Y2 = 180:P C = .25: GOSUB 24000 $21270 \times = 60:Y1 = 120:Y2 = 160:PC$ = .4: GOSUB 24000 21280 HCOLOR= 7: HPLOT 0,191 TO 279,191 21290 TEXT : HOME : INVERSE : PRINT "XMAS CARDS - PRINT CARDS" : NORMAL : PRINT 21300 PRINT : PRINT CD\$;"PR#1" PRINT EL\$; TF\$; 21310 PRINT FF\$; FF\$;: REM >>>BLA 21320 NK PAGESCCC GOSUB 40000: REM (GET ADDR 21330 ESS) 21999 RETURN 22000 REM XXPRINT CARDXX 22010 FOR A = 1 TO 6: PRINT : NEXT 22020 PRINT EL\$; "DEAR "; A2\$; "," 22030 PRINT : PRINT 22040 A\$ = "MERRY CHRISTMAS" 22050 GOSUB 25000: REM (SPACE AN D PRINT) 22060 A\$ = "AND HAPPY NEW YEAR" 22070 GOSUB 25000: REM (SPACE AN D PRINT) 22080 PRINT PS\$ 22090 PRINT 22100 A\$ = " -FROM-" 22110 GOSUB 25000: REM (SPACE AN D PRINT) 22120 A\$ = A7\$ 22130 GOSUB 25000: REM (SPACE AN D PRINT) 22140 PRINT FF\$; 22150 GOSUB 40000: REM (GET ADDR ESS) 22999 RETURN 23000 REM **END CARD** Listing continued.

PRINT EO\$;FF\$;FF\$; 23010 PRINT : PRINT CD\$;"PR#0" 23020 23030 PRINT : PRINT CD\$;"CLOSE " ;FL\$ 23999 RETURN REM XXDRAW TREESXX 24000 FOR Y = Y1 TO Y2 24010 24020 XL = (Y - Y1) X PC24030 XL = INT (XL + .5) 24040 HCOLOR= 7 24050 HPLOT X - XL,Y TO X + XL,Y 24060 NEXT 24070 FOR Y = Y2 TO Y2 + 3 24080 HPLOT X - 1,Y TO X + 1,Y: NEXT 24999 RETURN 25000 REM XXPRINT AND SPACEXX 25010 A = LEN (A\$) X (2) - 1 25020 REM >>> FOLLOWING LINE HAS AT LEAST 35 BLANKS <<< 25030 PRINT LEFT\$ (" ",35 - INT (A / 2)); 25040 FOR A = 1 TO LEN (A\$): PRINT " "; MID\$ (A\$,A,1);: NEXT 25050 PRINT : PRINT 25999 RETURN 30000 REM XXXPRINT ADDRESSXXX TEXT : HOME : INVERSE : PRINT 30010 "XMAS CARDS - ADDRESS CARDS" : NORMAL : PRINT 30020 GOSUB 31000: REM (START AD DRESSES) 30030 IF EF = 0 THEN GOSUB 3200 0: REM (ADDRESS CARDS) 30040 IF EF = 0 THEN 30030 30050 GOSUB 33000: REM (END ADDR ESSES) 30999 RETURN 31000 REM XXSTART ADDRESSESXX 31010 EF = 0 31020 INPUT "ENTER ADDRESS FILE NAME> ";FL\$: IF LEN (FL\$) = 0 THEN 31020 31030 PRINT : PRINT CD\$; "VERIFY ";FL\$ PRINT : PRINT CD\$;"OPEN "; 31040 FL\$ 31050 PRINT CD\$ 31060 PRINT "ENTER RETURN ADDRES S STREET" 31070 GOSUB 15000: REM (ENTER IN FO31080 RS\$ = Z\$: IF LEN (Z\$) = 0 THEN EF = 1: GOTO 3199931090 PRINT "ENTER RETURN CITY, STATE, ZIP" 31100 GOSUB 15000: REM (ENTER IN FO) 31110 RC\$ = Z\$: IF LEN (Z\$) = 0 THEN 31060 PRINT : PRINT : FLASH : PRINT 31120 "REVERSE FORMS. LINE UP TO T FIRST CARD PRIN OP-BACK OF

TED. PRESS RETURN. ": NORMAL 31130 CALL - 678: REM (WAIT FOR RETURN) PRINT : PRINT CD\$;"PR#1" 31140 31150 PRINT TF\$; 31160 GOSUB 40000: REM (GET ADDR ESS) 31999 RETURN 32000 REM XXPRINT ADDRESSXX 32010 FOR A = 1 TO 10: PRINT : NEXT 32020 PRINT RS\$: PRINT RC\$ 32030 FOR A = 1 TO 7: PRINT : NEXT 32040 PRINT : PRINT :Z\$ = " ": REM (30 BLANKS) 32050 PRINT Z\$;A1\$ PRINT Z\$:A3\$ 32060 32070 PRINT Z\$;A4\$;", ";A5\$;" ;A6\$ 32080 PRINT FF\$; 32090 GOSUB 40000: REM (GET ADDR ESS) 32999 RETURN 33000 REM XXEND ADDRESSXX 33010 PRINT : PRINT CD\$;"PR#0" 33020 PRINT : PRINT CD\$;"CLOSE " ;FL\$ 33030 PRINT CD\$ 33999 RETURN REM XXREAD ADDRESSXX 40000 40010 PRINT : PRINT CD\$;"READ "; FL\$ 40020 GOSUB 41000: REM (READ LIN E) 40030 A1\$ = Z\$; IF Z\$ = ">>>EOF<< <" THEN EF = 1: GOTO 40999</pre> GOSUB 41000: REM (READ LIN 40040 E) 40050 A2\$ = Z\$ 40060 GOSUB 41000: REM (READ LIN E) 40070 A3\$ = Z\$ 40080 GOSUB 41000: REM (READ LIN E) 40090 A4\$ = Z\$ 40100 GOSUB 41000: REM (READ LIN E) 40110 A5\$ = Z\$ 40120 GOSUB 41000: REM (READ LIN E) $40130 \ A6$ = Z$$ 40140 GOSUB 41000; REM (READ LIN E) 40150 A7\$ = Z\$ 40160 PRINT CD\$ 40999 RETURN 41000 REM XXREAD LINEXX 41010 Z\$ = "": REM (NULLS) 41020 GET Z1\$: IF Z1\$ = CHR\$ (1 3) THEN 41999 41030 Z\$ = Z\$ + Z1\$: GOTO 41020 41999 RETURN

Listing continued.

Downloaded from www.Apple2Online.com



APPLE CPM UTILITY PAK #2

S39 Two of CP/MUG's most useful CP/M tools at a bargain price: —A powerful and flexible 8080 DISASSEMBLER - binary file in, source file out! —An excellent DISK ZAP (inspect-and-change) utility - for any Apple disk-type device! UTILITY PAK #2 includes our own detailed user manual which provides in-depth tutorials on the art of disassembly and the mysteries of Apple CP/M file and diskette formats (recover erased files, blown diskettes, garbaged directories, etc.). You'd pay twice this price for each utility (without tutorials) elsewhere.

APPLE CPM UTILITY PAK #1 \$39

Nine CP/MUG utilities adapted and documented (40 pages!) specifically for Apple CP/M: —Extended DIRectory (with file sizes and sort and attribute selection options)

-Multi-Diskette Volume CATaloger -BATCH CP/M commands on one line -Conditional SUBMIT file processing -LIST selected PARTs of a text file

-Single Drive File COPY -COUNT text file lines -Sort And Pack diskette directory -LISTFILE (numbers & separates pages)

Pascal/CPM/DOS FILE TRANSFER UTILITIES

Move your Pascal text files to CP/M or Pascal for editing, move DOS data to CP/M or Pascal for processing with high level languages, etc. FTU consists of six programs to transfer any file among the Apple DOS, CP/M, and Pascal operating system environments. Allows a single disc to hold files for all three systems.


CLOCKWARE S25

Provides access from Pascal programs to all time and date setting and reading functions of Prometheus Versacard and other Thunder-type clock calendars in any slot (1-7). Includes SYSTEM. STARTUP programs to set the system date at bootup, demo programs, and a complete and informative user manual.

APPLE][\leftrightarrow IBM PC FILE TRANSFER SERVICE Write for information and pricing

SEE YOUR DEALER OR ORDER DIRECTLY (VISA/MASTERCARD ACCEPTED) FROM:

RCM SOFTWARE 4608 Renwood Drive • Kettering, Ohio 45429





Hats off to a machine language teaching system that works.

Machine language programming isn't easy, but you don't have to be a genius to learn it. Despite what you may think after getting lost in umpteen "How to program the 6502" books. Let The Visible Computer: 6502 and your Apple teach it to you.

The Visible Computer: 6502 is a unique blend of text and software for mastering the elusive skills of machine language.

It's an animated simulation of the 6502 microprocessor that lets you see with your own eyes how the 6502 executes programs. You'll be using it as a debugging tool for years to come.

It's a tutorial. The 150 page manual is more than just instructions on running the simulator — it may just be the best book on machine language ever written.

It's 30 demonstration programs you'll work through with the 6502 simulator, from simple register loads to advanced programs that do high resolution graphics and tone generation.

For Apple II Plus and IIe computers. \$49.95 at better software dealers, or direct from Software Masters, 3330 Hillcroft Suite BB, Houston, Texas 77057. (713) 266-5771. Bank cards accepted. Please include \$3.00 shipping.



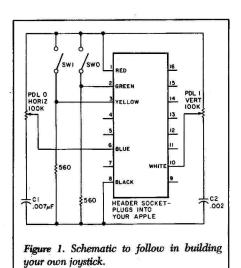
The Visible Computer: 6502.

Build Your Own Joystick

Here's a simple construction project that will bring you hours and hours of joy. Are you game?

How often do we see games for "joystick only," like Choplifter, or games with near-impossible paddle controls. Oh, for a joystick! But look at the prices...\$49.95, \$59.95, \$69.95... etc, etc.

There's really no mystique behind building one. It simply takes about \$15 and some of your parts, money and time. The schematic in Figure 1 and list of locally-obtained parts should



by George M. Engel

help you in building your own. You need a knowledge of small tools and soldering to complete the project. A nibbling tool would be handy, but not necessary in cutting out the joystick hole. Also handy would be a six-foot, six-conductor cable, if you can get one, but you can use any insulated wire of around 20 gauge.

A joystick with 150k ohm potentiometers is ideal, but if you use the 100k Radio Shack stick, you'll have to add capacitors C1 and C2. Why capacitors and why different? You use the capacitors to vary the time constant inputs to pins 6 and 10. Since the Apple sees the horizontal and vertical screens a little differently, the capacitors were chosen to give you a complete range from 0 to 255, corner to corner.

If you use a 40K pot, the capacitor values would be around .25 microfarad. Don't be afraid to vary the capacitors if you find that you are not getting a full range of motion. In some of my prototypes, C2 had to be increased (by adding parallel capacitors)

You can write George Engel at 35 Old Ansonia Road, Seymour, CT 06483. to nearly the same value as C1.

I used a gob of General Electric silicone rubber inside the joystick case around the cable to prevent the cable from pulling out—sort of a strain relief. Use the same on the dip header socket. ■

Serial No.	Item	Price
271-1705	Joystick potentiometer (1)	\$4.95
275-618	Square push-button (2)	\$1.49
270-231	Experimenter box,	12
	$4 \times 2\% \times 1\%$	\$1.69
276-1980	Dip header socket,	\$
	(16 pin) (1)	\$0.85
	560 ohm, 1/4 Watt	
	resistors (2)	
	.002 microfarad	
	capacitors (2)	
	.005 microfarad capacitor (1)	
	6 feet of 6 cond. cable	
	(18 to 22 ga.)	
		. \$3.50
	Tools: nibbler, soldering	
	iron, misc.	
Note: .002 capacitor.	and .005 in parallel equals	s a .007

Parts List.

Instant one-button color printing.



Press here.

It's just that easy! Any time you want to print what's on your Apple's screen just hit the copy button on your Transtar 315 color printer with our PICS card installed, and it's done! No special programming, no lengthy code sequences, no need to exit your program! Just press the button and it prints!


By adding the optional PICS card to your \$599 Transtar 315 color printer, you've opened up a whole new world of easy color printing. For the first time ever, our PICS parallel interface card enables you to screendump virtually any program -- graphics, charts, games -- even copy-protected software! Specially designed only for the Apple II, II+, IIe, and Franklin computers, the Transtar 315 PICS card does the work of a parallel card and a lot more and costs only \$119.95.

At the push of a button, Transtar's innovative new 4-color diagonal ribbon will print up to 7 colors and more than 30 shades in a single pass.

The 315 is precision-built to exacting standards by Seikosha, the most experienced company of the famous Seiko group-recognized worldwide for quality and dependability. In fact, one of the nicest things about Transtar's 6-month warranty on parts and labor is that you'll probably never use it!

Innovative, inexpensive, dependable, easy: the Transtar 315. Color printing has never looked so good!

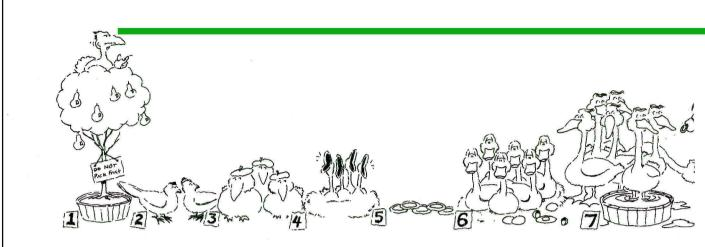




*PICS cards are currently available for Apples and Franklins. PICS cards for other computers will be available in the future.



P.O. Box C-96975, Bellevue, WA 98009



Stretch the Twelve Days of

Every Apple* user on your list can find the perfect gift in the mailbox 12 times a year. inCider is the monthly magazine packed full of the programming help, ads, and advice the Apple* user really wants. For the beginner or expert, inCider offers page after page of valuable information on:

- **PROGRAMS**—each issue lists the code for games, utilities, business short cuts and more.
- Hi-Res Graphics—Don Fudge leaks the secrets behind state-ofthe-art graphics.
- **APPLESOFT ADVISER**—the in-Cider column that's packed with tips for letting Apple's natural language shine.

• ASSEMBLY ADVANTAGE—the answer to speeding up the 6502

for fast-action games and peak efficiency all around.


- **PASCAL**—the structured language that's vying with Applesoft for the high-level programmer.
- **LOGO**—programs and hints that lead the newcomer from easy turtle graphics through Newtonian physics and curved space.

PLUS:

- BUSINESS APPLICATIONS innovative ways to ease the information crunch and beef up your margins.
- **CONSTRUCTION PROJECTS** tested ideas for enhancing the computer and having a good time doing it.
- **TELECOMMUNICATIONS**—in-Cider is the way to keep up with important developments in this fast-growing field. We'll report on the systems that help Apples go the distance.

•Apple is a trademark of Apple Computer Inc.

Green's Apple* Magazine



Christmas into Twelve Months

- **NEW PRODUCTS**—inCider's editors distill the news about exciting additions to the Apple marketplace.
- **Apple III**—faithful III owners can count on Bill O'Brien to come through every month with inCide information.

Order inCider now! For just \$24.97 you'll be sending the finest gift possible to the Apple user. Send in the attached order form or the coupon below today.

YES! I want the twelve months of inCider.

Dear Santa, I want to give a year's subscrip \$24.97).	otion to inCider fo	or the Holidays	(12 issues for
\Box Check enclosed \Box MC \Box VISA		le	
Card #	- Please enter a	a one year gift su	abscription to:
Expiration Date	Name		
Signature			-
My Name	- City		Zip
Address	-		63DB5
CityStateZip	-	e.	
Canada & Mexico \$27.97, 1 year only, U.S. funds drawn on U.S. bank. Foreign surface \$44.97, 1 year only, U.S. funds drawn on U.S. bank. Foreign airmail please inquire. All gift subscriptions begin with January 1984 issue.			Your Apple Can Pick a Winner Armetanie-Viva Las Vignar-
Erections Applet? Magazine	1737		

A Simple Write Protect Indicator for the Apple II

by Richard Green



Photo 1. The drive on the left is in use, as seen by the red in-use LED. The drive on the right has a write protected disk in it and is showing a green LED.

CAUTION! The following modification requires soldering and will void your Apple Disk II warranty.

How many times have you seen warnings like this one? Not often enough as far as I'm concerned. As a hardware person with a lot more ambition than time, I've noticed a real shortage of *simple* projects for the Apple II. Here is one I found useful.

Just after buying my second Apple Disk II I was in the middle of programming when I typed SAVE XXXX. The red in-use light came on and my program was saved as requested. There was only one problem: My program was saved on a write protected disk. (Glad

Address correspondence to Richard Green, 4430 E. Harvey, Fresno, CA 93702. I didn't type INIT.)

Soon I discovered I could write to at least half of my write protected disks. Some of my write protect tabs were made of a fairly soft material similar to black electrical tape. This material when warm was allowing the microswitch in my new drive to remain in the unoperated position, which indicates a non-write protected disk to the Apple II. This allows you to save, write, delete, or rename files, and initialize, which erases everything and leaves you with a blank disk.

This, of course, is not a good situation. Can you imagine initializing your new \$250 copy protected word processor late one night? My solution: building an indicator that shows when the microswitch is electrically closed verifying that your disk is in fact write protected. See Photo 1.

Eve of Construction

Construction is easy: You can use parts available at most Radio Shack stores. See the Table for a list. The

Radio Shack Number
276-035
271-1317
271-1330
271-1314
276-1801
272-135
64-2344
ber of com- 05 each.

Table. Parts list.

heart of the indicator is a two-color LED that glows green when current flow is in one direction and red when current flows in the opposite direction. By using this two-color LED we still can have the red in-use indicator as well as a green indicator to show write protect status—without another hole in the front of the disk drive.

Refer to Figure 1 for a diagram of the circuit and to Figure 2 for the parts lavout. You can mount parts on a small piece of perfboard or an etched circuit board. The LED must line up with the hole marked "in use" in the drive's case. I mounted my circuit board next to the microswitch (Photo 2) by using a 4/40 machine screw, spacer and nut, and by taking advantage of an existing hole in the baseplate of my older drive. I had to drill a mounting hole in the newer drive. If you don't wish to drill holes, you could fasten the circuit board to the baseplate with some double-sided tape. See Figure 3 for a traceable pattern of the circuit board.

Remove the original LED by prying or cutting a small plastic ring from the back of the LED and slip the LED out toward the rear of the drive. The plastic ring is a clip and should be discarded so that the drive can be easily disassembled. Cut the red and black wires from the LED you just removed and connect them to the circuit board as shown in Figure 2.

You must make two other connections. One is to the rear of the microswitch on the same terminal as the existing black wire. Be prepared to readjust the microswitch position if you remove it to make this connection. After you install the indicator, you easily may adjust the microswitch so that the indicator lights only when you use a write protected disk.

Make the other connection—for +5 volts—to the positive end of capacitor C4 on the main circuit board. Be careful when routing the wire from the indicator board to the main circuit board. Make sure the wire does not interfere with inserted disks and that it won't be pinched or cut when the drive is reassembled.

Test the circuit by applying power and verifying that the indicator is not lit. Insert a write protected disk and


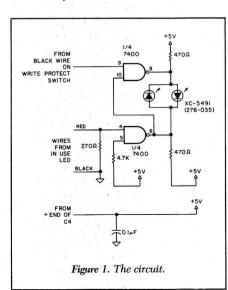
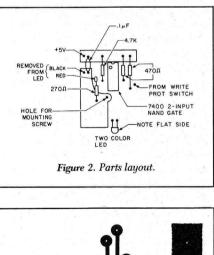
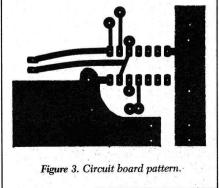



Photo 2. The circuit board is mounted next to the microswitch on the drive's baseplate. Capacitor C4 can be seen in the upper left. The flat side of the LED is toward the center of the drive.

verify that the indicator glows green. If it glows red you installed the LED in the wrong direction and will have to reverse it. (I did it twice.) Finally, boot a disk and the indicator should glow red while the drive is in use. If it does, everything is in order and you can reassemble your drive. ■









by Gregory R. Glau

Don't expect to hand this program to your secretary and say, "Send out some mailings, Helen." First, you must configure it to your Apple. You use one of the system's three disks—the Configurator Disk—to adapt the program to whichever computer you're using. Make copies of the program disks for your own use, then use the Configurator to initialize the copies.

That's easy enough, but you're also asked to copy CP/M onto your working disks. Finally, with the CP/M PIP program, you must place BRUN onto them. You need two disk drives to use the Configurator program.

Of course, that's one problem for any "program for all terminals." Since how you move depends upon your hardware, this program comes with 29 stickers that cover the movement commands for 29 different terminal configurations.

Since I have an Apple with a Videx board, for example, I use control-W to move up, control-Z to move down, and the right and left arrows for horizontal movement. But to move from field to field on our mailing list files, I must tab. My Apple II doesn't have a tab function, so the List Manager program uses control-I. The manual also explains how to configure the program to any terminal, and how to change the codes. The Apple IIe includes tab and horizontal movement keys, so you can configure List Manager to use them.

The Manual

The 116-page indexed manual uses examples to teach you List Manager's workings. Though the program was created to generate mailing labels, it will work with the company's word processing program, PeachText. And List Manager offers powerful searching routines to let you print labels for the exact people you wish.

Each record may contain up to 14 items of data. They're all treated as text, so you can enter numbers or characters in any combination. The maximum number of characters in each record is 509.

Each record automatically includes a copy field, where you can designate if people will receive multiple copies of a mailing. Setting this entry at 3, for instance, would print three labels for that particular person. This is well and good if you think you need to, but superfluous if you don't—and there's no way to delete the feature.


Every record must have at least one key for the List Manager to sort on. You can also have two cross index keys. However, these keys affect how many records you can store. For instance, with a record of 100 characters and the primary index, my Apple can store 296 records per disk. Adding one cross index key drops the total to 226. When I search with both cross index keys (as well as the primary key), the total slides to 196.

The Menu

The program is menu-driven. Once you boot CP/M and get the A> prompt, you type ML to summon the main menu's eight selections, including one that terminates the session and returns you to CP/M. "??" pulls up a help screen (one of several) that explains how to move around within the program. Defining and entering data into a mailing label file is quick and easy.

The menu's only drawback is that everything is a two-digit selection, and you must press return. That's no major problem, but single-item selections are a bit faster.

Your screen displays the 14 available



items. Tab through them to enter field names and character lengths, or to change entries. After you finally press return, you're asked if the file is the way you want it. At this point you still can go back and change it.

Keep your program disk in drive A and your data disk in drive B. You can store much more data with a blank disk. The command to put data on drive B is easy, too; if your file name is MEMBERS, just type B:MEMBERS.

Once you accept the file design, you may select up to three index items (you must have at least one). For instance, you could sort on names, and perhaps also on zip codes. The program will set up pointers for these items, so when you search either to print, view or change files, they appear in order.

When List Manager displays your records for you, it sorts them alphabetically on the primary index. Thus, the first one you see when you browse through a file is the first alphabetically. If you enter a name as THORELL, PAUL R., it's displayed or printed as PAUL R. THORELL. You can override this "comma reversal" feature, but it's plain *smart* of List Manager to do it automatically. Once you have a record designed, you can immediately begin entering data by tabbing from field to field and typing it in. Remember, you cannot enter more characters than you originally had specified.

When you add a record, the program automatically checks if a file exists under the same name (if that's your primary field). List Manager also saves each verified entry with another disk access. You can browse through the database, pulling up one screen of data after another, and you can quickly delete a record too.

The system allows you to set "assumed values," similar to default entries. Each blank screen produces these items already listed, and you always can change them. If you have many entries with similar addresses, for example, this is a real time saver. The List Manager can combine files, if you wish. The display shows you which items will be truncated or deleted when you combine two files.

Printing Labels

Once you create a record definition and enter your data, you're ready to print mailing labels. This section of the Greg Glau, owner of a heating and refrigeration business, lives in sunny Arizona. He'd like to hear from you. Write him at PO Box 1627, Prescott, AZ 86302.

"List Manager certainly does what it says it will, and once it's configured to your system anyone should be able to use it well,"

system holds both the program's strongest and weakest parts.

The best part is that designing a form is quick and easy; you just tell List Manager how many labels across (up to five) and what size they should be. You may move around the label area using the control-W, control-Z and the arrow keys. When you want to position something, press control-P and tell the program which item you'd like there.

If you enter an item that covers another, the program beeps and asks again. In short, you cannot make a mistake.

Once you position all the items, you see the label as it will be printed. The asterisks following the field names indicate the length of the field-how much space it can take on the label.

In the PM selection, you can sort using just the main index and/or the two other indexes (they sort inside vour

primary key). List Manager lets you print" to the screen, so you can see what your label will look like.

The system has a complete set of comparative searching features usually found in a database program. On page 36 of its manual List Manager mentions that while it's basically a mailinglist program, it also can be used for general data management. Since your text entry is freeform, and since the system will search and print on virtually any criteria and key item(s) you select, you could use the program as a warranty record file, or for inventory, or whatever.

Conclusion

I really found only a couple of weaknesses-the program hangs if your searches get ten levels deep, and it doesn't seem to care if you have a printer on-line or not.

List Manager certainly does what it

says it will, and once it's configured to your system (which takes a bit of knowledge) anyone should be able to use it well. Control-I for the Tab function for the Apple is a limitation, but it just takes getting used to. Because it goes to the disk for every input/output, List Manager is not terrifically fast, but the lack of speed doesn't seem to hurt anything.


It's flexible in both how it searches and in the formats for its labels. I believe that whatever type of label you want to use, this program could format it to your specifications.

And it can function as a simple database in addition to its primary duty. If you need a mailing list system, look at this one. It's not inexpensive, but on the whole List Manager is definitely a good program. It's available for \$375 from Peachtree Software Inc., 3445 Peachtree Road N.E., Atlanta, CA 30326.

 COLUMBIA System Includes: IBM COMPAT: IBLE Dual Floppies, 128K RAM, Two RS-232 Serial ports. Centronic Printer port, IBM COMPAT: IBLE Dual Floppies, 128K RAM, Two RS-232 Serial ports. Centronic Printer port, IBM COMPAT: IBLE Dual Floppies, 128K RAM, Two RS-232 Serial ports. Centronic Printer port, IBM COMPAT: IBLE Dual Floppies, 128K RAM, Two RS-232 Serial ports. Centronic Printer port, IBM COMPAT: IBLE Dual Floppies, 128K RAM, Two RS-232 Serial ports. Centronic Printer port, IBM COMPAT: IBLE Dual Floppies, 128K RAM, Two RS-232 Serial ports. Centronic Printer port, IBM COMPAT: IBLE Dual Floppies, 128K RAM, Two RS-232 Serial ports. Centronic Printer port, IBM COMPAT: IBLE Dual Floppies, 128K RAM, Two RS-232 Serial ports. Centronic Printer port, IBM COMPAT: IBLE Dual Floppies, 128K RAM, Two RS-232 Serial ports. Centronic Printer port, IBM COMPAT: IBLE Dual Floppies, 128K RAM, Two RS-232 Serial ports. Centronic Printer port, IBM COMPAT: ISLAGLE IS 02 Computer Serial Distribution Control Centronic Printer port, IBM COMPAT: ISLAGLE IS 03 Computer Serial Distribution Control RAM, ISLAG RAM,		SOL COMPUTER PRO MONITORS	DUCTS PRINTERS
 COLUMBIA System Includes: IBM COMPAT- IBLE Dual Floppies, 128K RAM, Two RS-232 Serial ports, Centronic Printer port, IBM Com- patible Keyboard, Hi-Res Color Graphics Card, Green or Amber Monitor and more with \$3,000 Software Bundle. COLUMBIA LOW TOTAL PRICE CALL MCC JB-1205MA AMBERCALL NEC JB-1205MA AMBERCALL NEC JB-1205MA AMBERCALL NEC JB-1201 GreenCALL NEC JB-1201 GreenCALL PRINCTON GRAPHICS Hi-Res RGB CALL TAXAN Hi-Res RGB and others CALL PRINCTON GRAPHICS Hi-Res RGB .CALL TAXAN Hi-Res RGB and others CALL PRINCTON GRAPHICS Hi-Res RGB .CALL TAXAN Hi-Res RGB ANDEM TAXAN Hi-Res RGB ANDEM TAXAN Hi-Res RGB ANDEM TAXAN Hi-Res RGB ANDEM TAXAN HI-RES COMPUTER HAYES SMARTMODEM (300 BAUD). \$227 HAYES SCHRONOGRAPH			EPSON FX Series
 IBLE Dual Flöppies, 128K RAM, Two RS-232 Serial ports, Centronic Printer port, IBM Compatible Keyboard, Hi-Res Color Graphics Card, Green or Amber Monitor and more with S3.000 Software bundle. COLUMBIA LOW TOTAL PRICE CALL ACLE AGLE II Business Computer CALL EAGLE IV Business Computer CALL AIL EAGLE CPUS Includes Software Bundles NEC PC-8001A, PC-8012A, PC-8013A, JB-1201, PC-8023 W/Software (NEC SYSTEM) S1995 NEC PC-8000 with Bundled Software			NEC PRINTERS
STONEWARECALL • OTHER APPLE CARDSCALL or Serial	IBLE Dual Flóppies, 128K RAM, Two RS-232 Serial ports, Centronic Printer port, IBM Compatible Keyboard, Hi-Res Color Graphics Card, Green or Amber Monitor and more with \$3,000 Software bundle. COLUMBIA LOW TOTAL PRICE CALL OTHER COMPUTERS EAGLE II Business Computer CALL EAGLE IV Business Computer CALL EAGLE IV Business Computer CALL EAGLE IV Business Computer CALL EAGLE CPUs Includes Software Bundles NEC PC-8001A, PC-8012A, PC-8031A, JB-1201, PC-8023 w/Software. (NEC SYSTEM) NEC PC-8800 8-BIT or 16-BIT w/Software SANYO MBC-1000 with Bundled Software SANYO MPC-3000 with Bundled Software CALL SANYO—NEW PC CALL	NEC JB-1205MA AMBERCALL NEC JB-1201 GreenCALL NEC JB-1201 GreenCALL AMDEK Hi-Res RGC and othersCALL PRINCTON GRAPHICS Hi-Res RGB. CALL TAXAN Hi-Res RGB and othersCALL MODEMS HAYES SMARTMODEM (300 BAUD)\$227 HAYES SMARTMODEM (300 & 1200) CALL HAYES CHRONOGRAPH\$199 NOVATION J-CAT\$120 NOVATION J-CAT\$120 NOVATION J-CATCALL SIGNALMAN MARK I and othersCALL U.D.S. Series ModemsCALL MARE K RGB COLOR II INTERFACE .\$169 M&R ENTERPRISES RGB INTERFACE .\$69 M&R ENTERPRISES RGB INTERFACE .\$28 VIDWX VIDEOTERM CARD\$285 B P O 16K EPSON, OKIDATA, NEC\$159	OTHER PRINTERS BROTHERS HR-1 Serial or Parallel CAMEX CR-1 Serial or Parallel CAMEX CR-1 Serial or Parallel CALL DAISYWRITER 2000 w/48K Buffer CALL TOSHIBA P1350-P or P1350-S SILVER-REED EXP550-P or EXP550-S CALL SMITH-CORONA TP-1 and others CALL GEMINI 10X SSG C,ITOH 8510 Parallel or Serial C,ITOH 1550 Parallel or Serial
	STONEWARE CALL	OTHER APPLE CARDS CALL	
ASTON-TATE D BASE II	VISI CORP—VISICALC	CALL 7 DAYS (800) 854-	

Look, Ma, no hands!

Circle 373 on Reader Service card.



If you don't type, you've probably longed for the day when you could simply talk to your computer. It's here.

Your voice can set you free.

With the Voice Input Module from VMC, you can "train" your Apple II, IIe,[®] or Franklin[®] to perform as many as 80 different spoken commands, in unlimited subsets, with near-perfect recognition. So where you used to type "/P return — " \land CO return N39 return" you can just **say** "print." Command performance.

The Voice Input Module works parallel to the keyboard with all existing applications software. So you can type if you need to, or do anything from electronic spread sheets to word processing to games with voice control alone. Either way, you'll increase your productivity and have fun doing it.

Demand a demonstration.

You won't believe it until you see it. So see the Voice Input Module at your nearby computer store today.

And find out how little you'll miss typing.

Apple II and IIe are registered trademarks of Apple Computer, Inc.

Franklin is a registered trademark of Franklin Computer, Inc.





1000 South Grand Avenue Santa Ana, California 92705 Telephone (714) 541-0454 for the dealer nearest you.



Circle 36 on Reader Service card.

Gee whiz. Look what you've done. Your big shiny Apple, destroyed. And you thought you were just having a little fun?



Introducing our new home computer game Cavern Creatures.[™] Where one false move, one mistaken twitch of the Joystick can do terrible things to an Apple. Like shut parts down.

Who knows which ones? Making it act awful funny and then...KA-BOOM!

Blow up

The game's finished. And maybe, so is your Apple. Oh, but don't worry. Cavern Creatures is just a game. Full of action. Fun. Suspense. Just like our other games. Whether they're blowing up your Apple.

Or totally blowing your mind.

How Much More Can One Joystick Jockey Take?

We've exceeded our past reputation for bringing you some of the most super snazzy, ultra-intense, graphically involving games around.

We've gone totally out of our minds with every game from shoot 'em up, blast 'em out of the sky strategies to mind game graphics guaranteed to provoke a mental meltdown.

Are you ready?



Cavern Creatures™

You can squirm. Beg. Plead. And moan. Nothing will save you, or your Apple, from being blown sky-high by this game. Don't worry. The effect's not permanent. Your Apple will recover. But will you?





your Apple.



Space Ark™

Skin-hunters, poachers and mechanicals—enemy robots who aren't exactly the warm and friendly types—await you. Obliterate the bad guys. Save the good guys. You might survive this.



Ardy The Aardvark™

Here's a tongue that's as long and skilled as you are. Think you can lick stinging ants and tarantulas? Use Ardy's tongue as you make it through this maze!



Roundabout™

Sharpens your target skills with 24, count 'em, 24 different series of targets. How's your hand to eye coordination, pal?

Argos™

And if you like to push people around, lay off your little brother and take on these aliens instead. Save the Domed City from doomsville.







Super Bunny™

No, *Super Bunny* is not referring to all those Playboys stashed under the bed. It's a strategy/action game that just might turn your brains into carrot puree. Cover your burrow!

Conquering Worlds™

So you fancy yourself a diehard strategist? Try conquering this. Maybe you'll rule the universe if mom will let you off restriction.

Bilestoad™

Avoid violence, but be prepared. Incredible graphics make this rated R! But if you're a wimp, pass this game up. It's not for babies.



TM is a registered trademark of Datamost, Inc. 8943 Fullbright Ave., Chatsworth, CA 91311 (213) 709-1202 *Apple is a trademark of Apple Computers. © Datamost 1983

Hold it! Don't buy that new memory card yet!

- by Peggy Burnett -

10 INPUT "TYPE IN LAST NAME;FIRST NAME : ";NAME\$
20 FOR I = 1 TO LEN (NAME\$)
30 IF MID\$ (NAME\$,I,1) = ";" THEN 100
40 NEXT
50 PRINT "NO SEMICOLON FOUND IN NAME!": GOTO 32767
100 PRINT "THANK YOU"
32767 END

Listing Ia. Because this program doesn't exit the loop through the NEXT statement, it leaves data permanently on the stack.

10 INPUT "TYPE IN LAST NAME; FIRST NAME : "; NAME\$ 15 I1 = 0FOR I = 1 TO LEN (NAME\$) 20 IF MID\$ (NAME\$,I,1) = ";" THEN I1 = 1:I = LEN (N 30 AME\$) 40 NEXT 45 IF I1 > 0 THEN 100 50 PRINT "NO SEMICOLON FOUND IN NAME!": GOTO 32767 100 PRINT "THANK YOU" 32767 END

Listing 1b. This program demonstrates the proper way to exit the loop so that the FOR data will be removed from the stack.

10 REM THIS PROGRAM PRINTS OUT 5 NUMBERS 20 A = 1 30 B = 2 40 C = 3 50 D = 4 60 E = 5 70 PRINT A,B,C,D,E 80 END

Listing 2a. This program uses 136 bytes of memory. Compare it with Listing 2b.

You're trying to write an important program for your Apple II Plus. Suddenly, that depressing message flashes across the screen—out of memory. You're devastated. So, you pick up your checkbook and head off to the computer store to buy even more memory. Right?

Wrong. Buying more memory can be a solution to your problem, but there are ways to fit great big programs into not-so-big amounts of memory without buying more hardware. In this article, I'll discuss several programming techniques I've used to do just that. While this article is specifically addressed to Apple II Plus owners, the basic techniques also can be applied to other computers.

Diagnosing the Problem

The first thing to do is to figure out what's wrong. There are two different problems that generate the out-ofmemory error—one is that all available memory is used up with program statements and data; the other is that the *stack* is full. You can tell which your problem is by typing:

PRINT FRE(0)

Peggy Burnett is a computer consultant in the firm Bulgren and Burnett, Inc., specializing in business applications of minicomputers and microcomputers. She has been consulting since 1972, and holds an M.S. degree in Computer Science. Address correspondence to her at PO Box 1355, Lawrence, KS 66044. This tells you how many bytes of memory are left for you to use. If the answer is large, you're actually out of stack space, not out of memory.

So What's the Stack?

The stack is a pile of data that computers use internally to be able to keep track of subroutines, FOR-NEXT loops and certain types of expressions. It works just like a pile of cards. When you add more cards to the top of the pile, it gets bigger. It doesn't get smaller unless you take cards back off again.

The Apple puts an entry on the stack whenever you GOSUB, and takes one off when you RETURN from a subroutine. Each right parenthesis in arithmetic expressions adds an entry to the stack; a left parenthesis takes one off. Each FOR adds to the stack; each NEXT removes from it.

You probably won't get into trouble with the stack by having too many right parentheses and not enough left ones-the Applesoft syntax checker protects you from that. But the subroutines and FOR-NEXT loops are a common source of problems.

Avoiding Stack Problems

To avoid the problems that subroutines can cause with the stack, always **RETURN** from subroutines. Sometimes it's tempting to GOTO out of a subroutine. Don't do it! Resist temptation, and figure out a way to RETURN instead.

To avoid filling up the stack with FOR-NEXT loops, be sure you always NEXT your way out of the loop-don't GOTO out of it. Listings la and lb show two programs looking for a semicolon in a string. Listing la does not properly exit the loop, and therefore leaves data permanently on the stack. Listing 1b demonstrates the right way to exit the loop so that the FOR data will be removed from the stack. Using GOTO to exit a FOR-NEXT loop is traditionally considered to be perfectly acceptable programming procedure on most computers. But don't do it in Applesoft!

If You Really Are Out of Memory

If stack space is not the problem and you really are out of memory, you must make your program smaller. There are several ways to do this.

One way is to use less memory for data. You can do this by (1) dimensioning your arrays smaller or (2) using fewer variables by reusing the same variable for different purposes. According to the Applesoft Reference Manual, the program line:

100 X = FRE(0)

not only tells you how much memory remains, it frees up memory that was in use but is no longer needed by your program.

You may make your program itself smaller by deleting REM statements, and by combining several statements on one line. Listings 2a and 2b demon-

20 A = 1:B = 2:C = 3:D = 4:E = 570 PRINT A, B, C, D, E 80 END

Listing 2b. This program is identical to Listing 2a, except that it uses only 80 bytes.

Listing 3a. Excerpts from Account Updater, the program that allows the user to enter the trades for an account; computes commissions, fees, and profit/loss; and prints out a statement to be mailed to the account-holder.

5 REMACCOUNT
UPDATER
6 KEM PROGRAM TO UPDATE EACH AC
COUNT, BASED ON TODAYS TRADE
S. WRITTEN FOR
8 REM JEFFREY S. QUINTO & CO, I
NC.
9 REM BY: PEGGY BURNETT. 9/82
10 :
11 REMINITIALIZE VBLES, H
OUSEKEEPING
12 HOME
13 IF SPECIAL% = 1 THEN GOSUB 1
1660: GOTO 2120: REM RESUME
AFTER SPECIAL PAIRING
14 CLEAR
20 D\$ = CHR\$ (13) + CHR\$ (4): REM
CR + CTL D
30 SCREEN\$ = "PR#O":PNTER\$ = "PR#
1"
100 DIM VMO\$(12), COMMOD\$(90), CDT
E\$(90),CQTY\$(90)
105 DIM CPRICE(90), VCOM\$(53), SPR
$ED_{3}(90)$
110 DIM TDTE(90), UNIT(53), PRICE(
12,1),TBILLS(10,1)
120 PRINT D\$, SCREEN\$: REM OUTPU
T TO SCREEN
130 PHINT D\$;"OPEN DATEFILE,D1" 140 ONERR GOTO 190 150 PRINT D\$;"READ DATEFILE"
150 DETNY DE BEAD DATERTIEN
160 INPUT DTE\$, TDTE
180 GOTO 195
190 ERRMSG\$ = "UNABLE TO READ DAT EFILE.": GOSUB 10000: GOTO 3
2767
195 POKE 216,0
196 Y1% = INT (TDTE / 10000)
198 :
199 REMGET ACCT
& VERIFY IT
W & VERIFI II
200 HOME
201 ERRLINES = 0:TRXSS = 0:SPECIA
$L_{s} = 0:CAMT = 0:PS = 0:TE =$
0:FEE = 0:TBILLS = 0
202 PRINT D\$:"CLOSE"
204 VTAB 1: HTAB 1: INVERSE : PRINT
"FUTURES TRADING": NORMAL
205 VTAB 2: HTAB 1: REM POSITIO
N TO LINE 2
206 PRINT "ACCOUNT NUMBER:"; SPC(
10): VTAB 2: HTAB 17

INPUT ""; ANACCT\$ 210

212	IF ANACCT\$ = "DONE" OR ANACC T\$ = "SAVE" OR LEN (ANACCT\$
	1 = 0 THEN 3200
220	IF ERRLINES = 1 THEN GOSUB
	10050: REM CLEAR ERR MSG FR
	OM SCREEN
230	ONERR GOTO 340: REM SET TR
	AP IF ACCT# NOT ON THIS DISK
	8 8. 2 1912
	ANACCT = VAL (ANACCT\$)
240	PRINT D\$;"OPEN ACCOUNT ";ANA
	CCT
260	PRINT D\$;"READ ACCOUNT ";ANA
	CCT
270	INPUT NAME\$,STREET\$,CITYST\$,
	ZIP
280	ONERH GOTO 360: REM CHK FO
	R SPECIAL COMMISSION TYPE
290	INPUT CTCOMMTYPE%
300	POKE 216,0: REM REMOVE ALL
	ERROR TRAPS
312	PRINT D\$; SCREEN\$: REM SET O
	UTPUT TO SCREEN
315	VTAB 3: HTAB 1: PRINT NAME\$

316 ONERR GOTO 400

PRINT D\$; "CLOSE"

- 338 **GOTO 400**
- 339 REM -----ACCT# FILE ERRORS FOLLOW:
- 340 ERRMSG\$ = "THAT FILE IS NOT O
- N THIS DISK" GOSUB 10000: REM DISPLAY ER 345
- ROR MSG 350 GOTO 205 360 CTCOMMTYPE% = 1: REM NO SPEC
- IAL COMMISSION TYPE GOTO 300 370
- 375 LB = 0
- 380
- GOTO 311 POKE 216.0 400
- LINES 401-1195 HAVE BEE 410 REM
- 420 REM OMITTED FOR BREVITY'S S
- AKE. REM 430 THEY ALLOWED THE USER T
 - O INPUT REM THIS ACCOUNT'S TRADES F
- 440
- OR TODAY, REM PERFORMING ALL NEEDED E 450 DITING, ETC.

460 ÷ 470

Listing continued.

Listing continued.

230000	
480 : 1198 1199	: : REM LET HIM VERIFY THIS TR
1200	X VTAB 10: HTAB 1
1205 1210	PRINT "VERIFY ('?' FOR INST RUCTIONS): " VTAB 10: HTAB 34: INPUT "";
1211	INPU\$ IF ERRLINE% = 0 THEN 1220
1212	FOR I = 11 TO 15: REM CLEA R INSTRUCTIONS OFF SCREEN
1213	VTAB I: HTAB 1: PRINT TAB(39)
1214 1215	NEXT GOSUB 10050: REM ALSO CLEA R ERHOR LINE
1220	IF INPU\$ = "ERROR" OR INPU\$ = "NO" THEN 410
1250 1260	IF INPU\$ = "SAVE" OR INPU\$ = "DONE" THEN GOTO 1272 IF INPU\$ = "SPECIAL" THEN S
1200	IF INPOS = "SPECIAL" THEN S PECIALS = 1: GOTO 1272 IF LEN (INPU\$) > 0 THEN GOTO
1272	1285 IF COMMODS = 0 THEN GOTO 1
1275	
	XS\$) = COMMOD\$:CDTE\$(TRXS\$) = DTE\$:CQTY\$(TRXS\$) = QTY\$:CPR ICE(TRXS\$) = PRICE
1276	TDTE(TRXS%) = TDTE:SPRED%(TR XS%) = 0
1280	IF LEN (INPU\$) = 0 THEN GOTO 410: REM GET NEXT TRX
1282 1285	GOTO 1300: REM FINISH UP VTAB 12: HTAB 1: PRINT "JUS T HIT RETURN IF TRANSACTION
1286	IS OK" PRINT "'ERHOR' OR 'NO' TO R
1287	ETYPE IT" PRINT "'SAVE' OR 'DONE' IF
1288	NO MORE ENTRIES" PRINT "'SPECIAL' FOR SPECIA L PAIRING"
1289 1290	ERRLINES = 1: GOTO 1200 REM THIS SECTION OF CODE H
	AS ALSO BEEN OMITTED FOR BRE VITY.
1300 1310	REM IT PRINTS THE CLIENT'S STATEMENT ON THE PRINTER, REM AND PERFORMS THE PAIRI
1320	NG OF PURCHASES REM AND SALES TO ARRIVE AT
1330	A NET REM PROFIT OR LOSS
1340 1350 1360	
2110	IF SPECIALS = 1 THEN GOSUB 11600: REM SPECIAL PAIRING
2120 2200	
2210	
	CLIENT'S LEDGER BALANCE AND OPEN POSITION (LIST OF
2220	REM TRADES HE HAS OPEN AS OF TODAYO).
2240	
3140 3190	PRINT D\$;"CLOSE" RUN : REM GET NEXT ACCOUNT
3199	NE. EXIT THIS PROGRAM
3200 3202	HOME VTAB 3: HTAB 1
3204	PRINT " 1. CONTINUE ENTERIN G FUTURES TRADES"
3206 3208	PRINT " 2. ENTER OPTIONS TR ADES" PRINT " 3. PRINT OUT GRAND
3209	TOTALS REPORT" PRINT " 4. ENTER OR CORRECT
3210	CLOSING PRICES" VTAB 2: HTAB 1: INPUT "ACTI
3212	ON: ";X\$ IF X\$ = "1" THEN 200
3214	IF X\$ = "2" OR X\$ = "3" OR X\$ = "4" THEN 3220
	Listing continued.

strate these techniques. The two programs work exactly the same, but Listing 2a uses 56 bytes more than Listing 2b does. However, you sacrifice readability (an important feature when debugging and maintaining a program) when you use these techniques.

Breaking Up Your Big Programs Into Little Ones

You can realize the most dramatic savings in memory by breaking your big programs into little ones, and bringing one little program at a time into memory as needed. One way to do this is to completely separate the two programs, executing the first program until you are done, then bringing in the second one with the following Applesoft statement:

9999 PRINT CHR\$(4); "RUN PROGRAM2"

In this statement, CHR\$(4) (control-D) is a call to the operating system, followed by the operating system command to RUN PROGRAM2. This method completely clears memory before it loads in PROGRAM2, giving PROGRAM2 full use of all the memory you have. Therefore, any communication needed between PROGRAM1 and PROGRAM2 will have to be done via disk or tape files.

A Real-World Example

I use this technique for Jeffrey S. Quinto and Company, a Kansas City commodities brokerage firm for whom I wrote Account Updater, and its subprogram Special Pairing. In this application, Jeff's staff inputs all the applicable closing prices on the commodities market today. Then the Apple updates each account with today's trades, figures commissions and fees, computes the current market value of this account's holdings, and prints out a statement to be mailed to each account holder. Each week Jeff Quinto thinks of more new ways to enhance the program.

We added a "special pairing" routine to handle unusual clients' transactions; we added a routine to keep track of Treasury Bills that a client might put on deposit with Jeff's company; we added special types of commissions to be used on what is termed a "spread" in the commodities business; and we put in the ability to enter prices in either decimal (12.5) or fractional $(12\frac{1}{2})$ form. As we added these and other features, the program grew more complicated and eventually grew too big to fit into his 64K Apple II Plus.

To solve the problem, I made the part of the program that reads in today's closing prices into a separate program. After we typed in all necessary closing prices as of the day's market closing, the Apple edited the input, and saved the new prices on disk. It then brought in the program that allows the user to enter the trades, and then computed the current market values (using the closing price file saved on disk) and printed out a statement. If we entered a trade for a commodity for which the disk file had no closing price, the program asked him to type in the closing price, which then was added to the file.

That temporarily solved our memory problems. We decided to add another program that prints out grand totals after all the account updating and statement printing is complete, and still another one that takes care of accounts involved in options trading. But once again, the main program (the one that updates each account and prints the statements) became too big to fit in memory.

This time, there wasn't any logical place to break it. The whole program works together, and there was just no way to split it up without seriously degrading the performance (speed!) of the system.

Communicating between Two Programs in Memory

To solve this problem, I took the large but infrequently used "special pairing" subroutine out of the account updating program and made it a separate subprogram. This subroutine must work with the rest of the program, using the current values of the many variables, so the first program must not clear the memory when it brings in the subprogram.

To accomplish this, the CHAIN utility program (on your Apple System Disk) must reside on your program disk. If it doesn't, copy it using the FID program on your System Disk. FID is quite easy to use—you should have no

Simplify your sorting and searching with

A General Database Management System designed for microcomputers to make information storage simpler, QUERY!² will help you keep records of your sales and service, names, addresses, stocks and bonds, inventory, notes, projects and any important facts.

MM

QUERY!² will enable you to: **1. CREATE** up to 255 fields with 255 characters each. So you can design your own record-keeping system. **2. ADD** as many records as your data disk can hold. **3. SORT** on any field by a merge sort. "To give you some idea of its speed, one file contains 253 of these 255 byte records. The sort routine put them in alpha or zipcode order in a mere 4 minutes and 55 seconds." Bob Rothman Palm Springs, Ca.

4. SEARCH on up to 40 conditions. , =, substring or first character can all be used in any combination of ands and ors. 8 Programs • CREATE • ADD • VIEW • SORT • PURGE • SEARCH • RECOVER • PRINTER

QUERY!² allows many output options. Send records to your disk, your CRT, the VIEW program for editing or your printer. The Special Mail List Option lets you make labels from the first seven fields. QUERY!² runs fast—It's written in assembly language. Simple prompts and a clear, detailed manual make it easy to store your facts fast, too. Now, you can select QUERY!² for your machine and operating system.

- APPLE IIe in DOS or CP/M
- Heath/Zenith in HDOS, ZDOS, CP/M
- TRS-80 Models I, III & IV in TRSDOS (LDOS & DOS + Compatible)
- Epson, Osborne, KayPro, Xerox 820 INCP-M
- IBM-PC or any 8088 MSDOS or CP/M

Satisfied customers say why: "Without a doubt, it's the best

item I own. Easy to use, fast and good documentation."


Jim Knerr, Tallahassee, FI "We can't begin to tell you how good this program is..."

Lloyd Dinkins Computer Farming Newletter "…**it worked perfectly.**"

Paul Perimutter, DMD.

"I've been using QUERY!² for a major medical project."

Ronald Walker, MD. QUERY!² will work. Your satisfaction guaranteed. If you feel the program is not worth the price, after using QUERY!² for as long as 30 days, then return it with a note stating you have erased any backup copies you made. Your money will be refunded. Send \$29.95



Call for VISA, MC OR COD orders or clip the coupon and mail to:

Dept. Al 716 S. Elam Avenue Greensboro, N.C. 27403 919 378-1050 YES! Send me QUERY!² to simplify my sorting and searching.

NAME	PHONE ()	· ·
ADDRESS	*	· · · · ·	2
CITY, STATE, ZIP	1 CALORIDA CAL		h n ⁿ n a
COMPUTER AND OPERATING	SYSTEM	x 0.000 (a	5
			Evoires

N.C. 27403

919 378-1050

NO MORE JUMPERS NO MORE SWITCHES! LET PSIO SIMPLIFY YOUR COMMUNICATION



YOU DU

O ITEMS MORE!

INTRA's PS

Turn your APPLE into an intelligent file transfer terminal for accessing applications on hosts and time sharing systems. Supporting keyboard selectable transfer rates to 9.6 kbit/s, the *PROGRAMMABLE SERIAL I/O BOARD, when used with Softronics Inc.'s Softerm lets your APPLE emulate IBM's 3101, DEC's VT100, DG's D-200, LSI's ADM-3A and ADM-5A, Hazeltine 1400 and 1500, ADDS Regent, and TeleVideo 900 Series Terminals.

ASCII EXPRESS

Give your APPLE the most versatile and accurate data transfer capabilities available. Combining the PSIO's programmable hardware options with the Editor, Directory, and Keyboard Macro features of SDS's ASCII EXPRESS: PROFESSIONAL, there is virtually NO Computer System it can't be used with. This is the only hardware/software combination available to offer 5-LEVEL BAUDOT CODE: CURRENT-LOOP capability; and all desireable RS-232 and ASCII UTILITIES for APPLE COMMUNICATIONS.



Listing continued.

9
3216 GOTO 3210
3220 VTAB 7: HTAB 1
3255 IF X\$ = "2" THEN PRINT D\$;
"RUN OPTION UPDATER"
3260 IF X\$ = "3" THEN PRINT D\$;
"RUN TOTAL PRINTER"
3270 IF X\$ = "4" THEN PRINT D\$;
"RUN FIX CLOSING"
9990 GOTO 32767
9999 REMSUBROU
TINE TO DISPLAY ERROR MSGS
10000 VTAB 23: HTAB 1
10005 INVERSE 10010 PRINT ERRMSG\$
10020 POKE 216,0: REM REMOVE ER
ROR TRAPS
10025 NORMAL
10026 ERRLINE\$ = 1
10030 RETURN
10048 :
10049 REMSUB TO CL
EAR ERR MSG OFF SCREEN
10050 VTAB 23: HTAB 1
10050 VTAB 23: HTAB 1 10060 Print SPC(39)
10070 ERRLINE% = 0
10080 RETURN
10098 :
11598 :
11599 REMS
PECIAL PAIRING

11600 HOME : VTAB 2: HTAB 1 11610 PRINT "REMOVE YOUR TOTALS DISK & PUT YOUR" PRINT "PROGRAM DISK IN DRI 11620 VE 1. D INPUT "HIT RETURN WHEN REA DY:";INPU\$ 11630 11640 PRINT D\$; "BLOAD CHAIN, A520 DI": REM BRING IN PGM CHAI NER 11650 CALL 520"SPECIAL PAIRING": REM CHAIN TO SPECIAL PAIRI NG SUBPROGRAM REM SPECIAL PAIRING WILL 11660 CHAIN BACK TO THIS LINE WHEN DONE. DUNE. 11670 CAMT = 0:PS = 0:NFEE = 0:EF EE = 0: IF TRXS\$ > 0 THEN GOSUB 11202: REM PAIRING SUB FIGU RES COMMISSIONS, FEES, ETC 10000 - UTAP 2: UTAP 2: UTAP 1. NORMAL 11680 HOME : VTAB 2: HTAB 1: NORMAL 11690 PRINT "REMOVE PROGRAM DISK & PUT YOUR TOTALS" 11700 PRINT "DISK BACK IN DRIVE 1. 11730 INPUT "HIT RETURN WHEN REA DY:";INPU\$ 11995 RETURN 12000 : 32767 END

5 REM ---SPECIAL PAIRING-----CHAIN TO ACCOUNT UPDATER 6 REM THIS SUBPROGRAM IS CALLED 2140 : 2150 : IN FROM ACCOUNT UPDATER WHE 11700 THIS SUB DOES THE SPE REM N 7 SPECIAL PAIRING IS NEEDED CIAL PAIRING CALCS REM 11710 PRINT "THIS IS THE SPECIAL PAIRING PROGRAM." 11720 PRINT "THE SUBROUTINE ALLO FOR AN ACCOUNT. REM WHEN ALL DONE, THIS SUBPR 8 OGRAM BRINGS BACK ACCOUNT UP WS THE USER TO" DATER. WRITTEN BY P. BURNETT 3/8 11730 PRINT "MODIFY THE WAY THE 9 REM TRADES ARE PAIRED." 11735 PRINT 11740 PRINT "HIT RETURN WHEN REA 3 FOR JEFFREY S. QUINTO & CO GOSUB 11700: REM SPECIAL PA 2110 DY TO RETURN TO" 11750 INPUT "THE MAIN PROGRAM: " IHING PRINT D\$; "BLOAD CHAIN, A520, D1": REM LOAD PGM CHAINER I NTO MEMORY AT 520 11790 INPU 11790 INPU\$ 2120 RETURN CALL 520"ACCOUNT UPDATER": REM 2130 32767 END

Listing 3b. Excerpts from the subprogram Special Pairing, which is called in by Account Updater (Listing 3a) only for special types of clients. trouble with it.

Once you have CHAIN on your program disk, the following two lines will load in the next program, erasing the first program from memory but leaving all your variables intact:

1000 PRINT CHR\$(4);

"BLOAD CHAIN, A520, D1" 1010 CALL 520"NEXT PROGRAM"


In line 1000, 520 is the address in memory into which CHAIN is loaded, and the optional parameter D1V indicates which drive CHAIN is on. Line 1010 actually loads and starts execution of NEXT PROGRAM. (Note that there can be no spaces before the quotation marks.) Listings 3a and 3b show the way these statements were used in our application, along with examples of most of the other techniques explained in this article.

Summary

In this article, I've covered several ways to make your programs fit into smaller amounts of memory. You can use less space for data, make your program itself smaller by combining statements on one line and deleting remarks, and you can split your programs up into separate smaller ones, calling them automatically as needed. Or, you can go out and buy more memory.

Circle 82 on Reader Service card.

Take the Risk Out of Mail-Order Software





Strictly Soft Ware Post Office Box 338 Granville, Ohio 43023 Phone Orders: 800-848-5253. Catalog requests, technical assistance, Ohio orders: 614-587-2938. Why gamble on software? Why risk disappointment with a program that doesn't meet your expectations, doesn't arrive on time, or is priced too high?

Don't leave your software needs to chance. Discover how **Strictly Soft Ware** takes the risk out of mail-order.


Our comprehensive catalog details software benefits and differences and we make sure all your questions are answered. We ship quickly, have great discount prices, and our streamlined ordering system guarantees that you get what you want, when you want it, at the price you want. Write for our free catalog. And

find out why Strictly Soft Ware is unchallenged as your best single source for software satisfaction.


Yes! Please rush me your catalog of [] Apple [] IBM-PC software.
Name
Address
City State Zip
Phone ()
[] I am interested in large-volume purchases for my company.
Please enclose \$2.50 for mailing to foreign IC



As you search for freedom, you will test your courage and challenge your problem solving ingenuity.



ALL SOFTWARE AVAILABLE FOR THE APPLE AT YOUR FAVORITE RETAILER.



A lesson in the balance of power.

Modern weapons have been transported back in time to World War II and both sides have mindboggling capabilities. There is no guaranteed winner this time around.

From a command chopper, you must coordinate your ground forces against a force as complex and strong as yours. You must mastermind a strategy with infantry, tanks, bunkers, bases, balloon mines and much more!

The fate of the world is in your hands as you struggle to liberate the European continent, and save the free world! Learn to develop your survival instincts and win over an equal enemy because right is on your side!

This terror filled adventure game begins on a dark, stormy night. You find refuge in the only available shelter-- an eerie mausoleum. Suddenly you are trapped in MEDEA's forbidden tomb.

All the dangers and horrors you ever imagined await you in the hidden passages and secret rooms of MEDEA's crypt. You strain your intellect and match wits with MEDEA's ghoulish obstacles and secrets of the deep passages. You may escape with your life... or face eternal entombment in the CRYPT OF MEDEA.







The WIZARDRY Phenomenon Continues!

Now, better than ever, the Wizardry adventure continues with LEGACY OF LLYLGAMYN. Cast spells, work your way through a 3-D maze and enjoy the thrill of Wizardry with our newest software innovation--WINDO-WIZARDRY™ Its Lisa-like windows help you play faster and more efficiently than ever before! All the information you'll ever need is at your fingertips' command. SOFTALK's Review Editor, Roe Adams, calls LOL "...an excellent game! It's a landmark in graphics advancement." LEGACY OF LLYLGAMYN is a new world of excitement!



Editor, SOFTALK

SIR-TECH SOFTWARE INC.

Apple is a registered trademark of Apple Computer, Inc. SIR-TECH SOFTWARE INC., 6 MAIN STREET, OGDENSBURG, NY 13669, (315) 393-6633

ALL SOFTWARE AVAILABLE FOR THE APPLE AT YOUR FAVORITE RETAILER.

When you're ready to add disk drives to your system, pick them carefully. Get all the options you need, but don't pay for features you'll never use.

You get that flexibility in Micro-Sci 5¼" floppy disk drives. Choose from a selection that includes everything from a beginner's first add-on to large capacity, high-speed subsystems right for the busiest office environment.

Micro-Sci^S Model A2 is a superbly crafted, 35-track drive which is completely compatible with all Apple II[®] and Apple IIe[®] hardware and software. It features a jumperselectable boot PROM and a price tag its competitors envy. Just right for the budget-conscious consumer!

Programmers and word processors rejoice! You need no longer sacrifice pre-packaged software compatibility in favor of large storage when you buy a disk drive for your Apple II or IIe. The new Model A82 from Micro-Sci combines a full 328K capacity—more than twice the space of a Disk II®— with the ability to read standard 35-track software.

Apple III[®] owners will crave the Model A3. It offers all the features and capabilities of the Disk III[®] at a fraction of the price. Ideal as a second drive!

At 286K, Micro-Sci's Model A73 provides Apple III users with twice the capacity of the Disk III, and it plugs right in to the built-in controller—no extra board or power cord!

The king of all Apple compatible drives is the Micro-Sci Model A143, the largest 5¼" floppy disk storage system available for the Apple III. 572K storage capacity and the 5msec access time make the A143 a powerful back-up device for hard disk systems.

One option you'll never see on a Micro-Sci drive is a princely price tag—we control your costs as carefully as we control our quality. So drive carefully to your nearest computer center for a demonstration of Micro-Sci craftsmanship and quality. Do it today!

A73

Circle 371 on Reader Service card.

CAR

MICRO-SCI MICRO-SCI IS A DIVISION OF STANDUN CONTROLS INC.

*Apple II, Apple IIe, Apple III, Disk II and Disk III are registered trademarks of Apple Computer Inc.

FUL

2158 SOUTH HATHAWAY STREET • SANTA ANA, CALIFORNIA 92705 • (714) 662-2801 • TELEX: 910-346-6739

SC

A3

DRIVE

-Hardware

System Security

Here's a lineup of gadgets to keep your computer system safe in a harsh world.

- by M. Andre Little -

Leaving your sliding glass door in shards, the intruder strides into your den and cackles with glee—your \$3000 Apple system seductively beckons the stranger. Swiftly, he glides up, placing gloved hands upon the keyboard. He pulls and pulls. Consternation gives way to anger as he struggles with the shell enclosing your Apple II. In silent frustration, the chastised thief settles on a nearby TI programmable calculator and departs.

An investment ranging into the thousands of dollars demands a reasonable amount of security. As the microcomputer becomes a more essential component in our growing technological world, the need for uninterrupted usage increases, and various forms of security are of greater concern.

Only in recent years have users of mainframe computers and minicomputers come to recognize the dangers associated with unrestricted access to their software and hardware. The business community has proven exceptionally susceptible to losses due to lapses in computer security. Indeed, significant advances in sophisticated security techniques have resulted from clever criminal acts and naive oversights, as the following cases reveal:

• After exchanging bank deposit slips on the counter in the bank with his own MICR-coded deposit slips, a depositor allowed several days for the deposits of other people to accumulate, withdrew over \$100,000 and has yet to be caught.

•A computer operator printed 200 extra copies of his check by simply pressing the repeat button on the printer and was arrested after trying to cash 37 checks all at the same bank.

• A disgruntled employee destroyed all on-line files, forcing his former employer into bankruptcy.

In just the last 18 months, the exploding microcomputer industry has generated a proliferation of security and protection devices. Microcomputer users are now becoming aware of the many threats to their computer's security. Programmers require a constant power supply without spikes and surges. Business users must guard against all unauthorized use. And all of the above must be concerned about the possible theft of their expensive, sometimes irreplaceable investment. Manufacturers are beginning to respond enthusiastically.

Microcomputer users are primarily interested in three areas of security: theft protection, access protection and protection against the environment (i.e., heat and power distortions).

Theft protection is generally accomplished by one of three methods: system enclosures that secure the microcomputer to a desk or other surface by means of a set of bolts; flexible cable security devices that lock the microcomputer, system enclosure or peripheral to some large fixture such as a wall or a desk; and adhesive security pads that secure the microcomputer or peripheral to a desk without the need for drilling or bolting.

Access protection is addressed by either a locking keyboard cover or a keylock control for the power supply. Some system enclosures include extra power outlets for the Apple, a monitor, and a fan or printer that allows simultaneous power-on from a single keylock built into the front of the enclosure.

Please send correspondence to M. Andre Little, 4415 Hazel Ave., Fair Oaks, CA 95628.

Security Systems			Iol	318	/	.5 /	/ /	
	Kour	Domer Con	Protection	Protection Deripherals Secured als	Supple	Domer Const	fan Include	Da
Micro Power Bench \$89	Yes	No	No	None	Optional \$40.00	Four**	Optional \$40	
Pro-Tech Security Pad \$135	No	Yes	No	None	No	-	No	
Anchor Pad Model 1416 \$112 uninstalled \$150 installed	No	Yes	No	Smaller Pads Available	No	-	No	
Station II \$129	Yes	Yes	Yes	4 Disk Drives, Apple Monitors and some other Monitors	Yes	Three**	Optional \$49	
Pro-Tech II \$155	No	Yes	No	3 Disk Drives and Monitor	No	-	No***	
Apple Center Model 10 \$179.95	No	Yes	No	2 Disk Drives and Monitor	No	-	No***	
Apple Center Model 12 \$239.95	Yes	Yes	Yes	2 Disk Drives and Monitor	Yes	Тwo	Yes	
Computer Security System \$295 uninstalled \$400 installed & delivered	No	Yes	No	3 Disk Drives and Monitor	No		No***	
Data-Mate Model 10500 \$375	No	Yes	Yes	All Disk Drives and Monitor	No	_	-	
					utilizes one of mpatible with	A	ted fans	_


As more expansion boards are added, heating problems can occur and cause unusual memory and data-handling problems. An internally or externally mounted fan relieves this problem. Over the last few years, the need for surge suppression has been demonstrated. Power surges can wipe out RAM and disk memory. Even momentary power losses can cause the loss of an on-line program, creating many extra hours of work. In spite of the protection features already built into the Apple, electronic device manufacturers are offering a variety of products to address these problems.

System Enclosures

The majority of Apple II support systems are system enclosures that not only offer some form of protection (theft, access or environmental), but also help to protect and organize peripherals as well. We all know the tedium and frustration involved in having to unstack and restack monitors and drives just to change a simple board. Most enclosures allow internal access to the Apple without such unstacking and restacking. Most enclosures also require drilling and bolting to a desktop. Cab-Tek's Micro Power Bench is inexpensive and functions primarily as an organizer; it offers nothing in the way of theft and access protection. I mention it here simply because an optional fan and surge suppressor are available, and the keylock control of four additional outlets is handy for those who feel they already have a secure environment for their Apple.

Probably the most value and functional variety for the money is offered by the Trace System's Station II. Formed into a structural high-impact plastic shell, Station II matches the Apple's creamy color; it fits snugly

Constitución	Menurecturer
Wood Grain Oak and Walnut \$30 additional	Cab-Tek Inc. 11 Riverside St. Nashua, NH 03062 (800) 343-4311
Adhesive, Steel	Segull Enterprises 88 Britannia St. P.O. Box 869 Taunton, MA 02780 (617) 823-9684
Foam Adhesive, Aluminum and Steel	Equipment Environments 57 Adelaine St. Hudson, NH 03061 (603) 883-9980
High-Impact Plastic	Trace Systems 1928-A Old Middlefield Way Mountain View, CA 94043 (415) 964-3115
Metal	Segull Enterprises (See Above)
Steel	Doss Industries 1224 Mariposa San Francisco, CA 94107 (415) 861-2223
Steel	Doss Industries (See Above)
	Equipment Environments (See Above)
Metal Stand with Plastic Cover	Maine Manufacturing Co. 46 Bridge St. P.O. Box 408 Nashua, NH 03061 (800) 258-1768



The Data-Mate 10500 is designed for use in schools and offices.

around the Apple II and comes with everything necessary to bolt it to a desk or any flat surface. An optional cable security kit allows minimal mobility without permanent mounting.

The promise of organization and security lured me into purchasing Station II. Station II can support a nineinch monitor (at a slight angle for more comfortable viewing) and a pair of disk drives. The keyboard's distance from the user is adjustable, and there is a built-in surge suppressor. My favorite aspect of the Station II is the keylock power control. The Apple II, along with two peripheral devices (usually, the monitor and optional fan), can be plugged into the shell's interior outlets allowing power-on with a single key from the front. Imagine not having to reach into the dreary nether regions at the rear of your computer anymore. Additionally, this setup allows you to lock the Apple into an off position; only those with a key have access.

Station II's primary disadvantage lies in the accumulation of cords at the rear interior. After pulling the Apple II out, reinsertion can prove to be difficult. Also, the keylock operates a cam, which rotates into one of the Apple's ventilation slots and effectively locks the Apple II within the shell. Many times I have found myself struggling to position my Apple so the cam would slip into a slot easily.

Segull Enterprises markets a system enclosure called Pro-Tech II. Pro-Tech II can be bolted down to secure an Apple II and up to three disk drives. A 21-inch security cable is supplied for securing a monitor to the enclosure. The Apple II is secured within the enclosure by a unique system of rear keylocks. An optional five-foot security cable is available but the \$50 price is a little high. No surge suppression is offered, but Pro-Tech II is compatible with side-mounted fans.

The Apple Center Models 10 and 12 by Doss Industries are metal system enclosures that can be bolted down and will protect two drives and a monitor. A Model 10S is available but the only apparent difference between it and the Model 10 is that the Model 10 is compatible with a side-mounted fan. The Model 10 is designed primarily as a theft protection unit with no provisions for surge protection nor any protection against access. For an additional \$60, the Model 12 offers a built-in cooling fan, surge protection and a front keylock to switch power on for the Apple II. All Apple Center models have a keylock to lock the Apple II within the enclosure. When unlocked, the top half of the enclosure lifts up for convenient access to the Apple II's interior.

The Data-Mate Model 10500 is an Apple II security work station designed for use in schools and offices. It consists of a choice of stationary or movable bases that support a woodgrain table top. A large plastic cover locks over the Apple, all drives and up to a 13-inch monitor. An optional steel cover may be purchased for an additional \$100. There are no provisions for surge protection or cooling, although Data-Mate will allow an internally mounted fan (side-mounted fans may be used but must be removed when locking down). Data-Mate is expensive (\$375 with the plastic cover) and is better categorized as computer furniture rather than as a simple enclosure.

Adhesive Pads

As nice as system enclosures are for organization, their effectiveness against access and theft is somewhat illusory. Recently, I was extolling the virtues of my Station II to a neighbor. With a paper clip, a great big smile, and less then 60 seconds of work, he proceeded to unlock and power-up my system. This demonstrated rather dramatically that security measures involving keylocks exist primarily to keep honest people honest. (Although startling, this revelation did not shake the belief that I got more than my money's worth with Station II's other fine assets.) Also, one doesn't need much experience with a crowbar to pry up a system enclosure from a desk. For these reasons

Fans	/	Leso	10	a la
	Month	Sector Sector	Outlets	We want to a second
Cab-Tek Fan \$40	Internal	Νο	None	Cab-Tek Inc. 11 Riverside St. Nashua, NH 03062 (800) 343-4311
Trace Systems Fan \$49	External	No	None	Trace Systems 1928-A Old Middlefield Way Mountain View, CA 94043 (415) 964-3115
Apple Cooler \$59	Internal	No	None	M R Engineering 4730 W. Addison Chicago, IL 60641 (312) 286-6606
Super Fan II \$74.95	External	Optional \$34.05	Two	R H Electronics Inc. 566 Irelan Buellton, CA 93427 (805) 688-2047
System Saver \$89.95	External	Yes	Two	Kensington Microware 919 Third Ave. New York, NY 10022 (212) 486-7707

I have taken a good hard look at adhesive pads.

Equipment Environments markets the premier adhesive pad—Anchor Pad. Established over ten years ago, Equipment Environments initially was concerned with securing electric typewriters and calculators. Now, over 80 percent of their sales are for securing personal computers.

Anchor Pad requires no drilling or bolting. Computers without tie-down holes are mounted with special adapter feet, which are then bolted to a 16-gauge galvanized steel plate. The adhesive mat is secured to the surface, and the steel plate is then locked to the mat by means of two heavy steel rods that are inserted with a special tool and secured by covering locks. After securing, Anchor Pad's adhesive mat can only be removed by a special heating process that is explained in the instructions.

Over 200 businesses, hospitals, schools, colleges and governmental agencies are presently using Anchor Pads to secure their equipment. With this kind of track record, Anchor Pad deserves careful consideration for those concerned with absolute security against theft.

Equipment Environments also has recently provided a Security Rack that attaches to Anchor Pad and secures several disk drives and a monitor. The Rack swivels a full 360 degrees. With no fan, surge suppression, or access protection, the steep price of \$295 will only attract those who are serious about their security.

Another advertised adhesive pad, the Pro-Tech Security Pad, is offered by Segull Enterprises. The cost is slightly less than Anchor Pad, and the materials are similar. This pad has yet to establish a reputation in the marketplace.

Fans

Lastly, we must consider those devices sold separately that address the environment of the Apple.

The two most advertised fans are the System Saver and the Super Fan II. Both fans are mounted externally and have built-in switches. Both also have two extra outlets so that the Apple, a monitor and another accessory may be powered up with the single built-in switch. The primary difference between the two is that the System Saver comes with a surge suppressor while the Super Fan II does not. (A surge suppressor can be purchased separately.) Both perform similarly, so the primary consideration would probably be price.

Another advertised fan is the Apple Cooling Fan, which costs less than the System Saver or the Super Fan II. The Apple Cooling Fan is mounted internally, drawing cool air from one side of the Apple interior and blowing it out the other. No extra outlets or surge suppression are supplied. This fan is perfect for use with system enclosures that are not compatible with externally mounted fans.


Electronic Protection Devices sells a series of surge protectors as well as EMI-RFI filter devices—the Lemon, Lime, Peach and Orange. Each is progressively more expensive. The Lemon plugs directly into any standard threewire duplex outlet and has two lights that go out in the event of circuit failure. The Lime is similar to the

"Today's trend is towards smaller computer systems."

Lemon; but it includes a $4\frac{1}{2}$ -ft power cord and a built-in power switch. The Peach offers electromagnetic and radio frequency interference protection as well as surge suppression. It plugs directly into a wall outlet. The Orange offers a combination of all of the above. All but the Peach offer protection for six peripherals. The Peach offers protection for three peripherals.

Another concern for programmers and on-line data handlers is the possibility of a brownout or power failure. Standby power devices are advertised but are quite expensive. RH Electronics Inc. offers the Guardian Angel, a standby power device that will supply power from six to fifteen minutes after a power failure. Guardian Angel can back up your Apple, a monitor, a printer and a disk drive.

Many other companies are coming out with a variety of products: plexiglass keyboard covers, special transportation cases, dust covers. One company even sells computer insurance. Today's trend is towards smaller computer systems or networks of interconnected microcomputers, and you can expect to see an increasing number of security related products. ■



A dot matrix printer that will improve your image.

Meet the Apple® Imagewriter, the newest dot matrix printer for your Apple Personal Computer.

And with all that it has going for it, just maybe the best dot matrix printer on the market.

Take legibility, for instance.

The Imagewriter crams 140 x 160 dots into each square inch. So you get text that's highly readable and high resolution graphics, besides.

And is it fast.

The Imagewriter cruises at an unbelievable 120 characters per second. And that's just in the text mode. It's even faster printing graphics. 180 characters per second, to be exact.

What's more, the graphics dump is up to 60% faster than other comparably priced dot matrix printers. And that makes the Imagewriter fast enough to handle the Lisa.™

Yet it's just as at home with an Apple III or Apple IIe. Thanks to Apple software experts who designed the control electronics to give the Imagewriter perfect compatibility. Not to mention some special capabilities like superscript and subscript, to name just two.

Vol. 1, No. 4

Inside Apple

4*PPLE*'PRES

ESENTS THE IMAGEWRITER APPLE PRESENT

THE IMAGEWRITER APPLE PRESENTS THE IMAGEWRITER APPL

Now, with all this high-speed performance, you'd expect the Imagewriter to make the Devil's Own Noise. It doesn't. In fact, the Imagewriter is specially constructed — with overlaid seams and special sounddeadening materials — to achieve a remarkable 53 dB. How loud is a remarkable 53 dB? You'd make more noise if you read this aloud.

The Imagewriter even has quiet good looks, since we designed it to look like the rest of the Apple Family.

Yet even with all its improvements, the Imagewriter is a better deal than any other dot matrix printer with comparable

performance. And you can print that.

EPR

Charge

Go out there and get the Apple Personal Computer System you really want. Now. Without laying out your extra cash. Without tying up your other lines of credit. With the Apple Card. The only consumer credit card reserved exclusively for the purchase of Apple Computers, peripherals and software.

Like all our products, it works simply:

Fill out an application (short, to the point and annotated in English) at an authorized Apple dealer honoring the Card. Your salesperson will call in the application and in most cases get an approval for you right on the spot.

You can then take your Apple system home. You don't even have to wait for the Card; we'll mail it out to you. And by the time you get it, you'll probably be well into doing whatever you bought your Apple system to do.

There is no annual fee for the Card, although a couple of restrictions do apply. The first purchase must include an Apple Personal Computer and you have to put 10% down. And subsequent purchases need to be at least \$100 if made with the Card. Oh, yes — you'll also have a credit limit.

When you use the Apple Card to make additional purchases, all you have to do is show the Card and sign the invoice. As long as it's within your credit limit, of course. Our dealers get a little nervous when someone signs for half their inventory. You understand. You'll also receive monthly statements that include the latest purchases, credit available, and the minimum payment due. You'll also be happy to know Apple Card credit terms are affordable and the payments can be spread out. It's all spelled out for you at the time your Card is approved.

So stop by a participating authorized Apple dealer and get an Apple Card. Just think of it as credit where credit is due.

Give your floppy disks the boot.

We call it the "floppy disk shuffle." It happens when you have two or more software programs on floppies and you need to work with both. What do you do? You put one disk in, boot it, do your work, take it out, put the other disk in, boot it, do your work — you get the idea.

Well, you can stop shuffling any time now.

Thanks to a unique new software program called Catalyst[™] from Quark, Inc. Specially designed for your Apple III and ProFile[™] hard disk.


Catalyst allows you to take a wide variety of software programs and store them on your ProFile. Once they're on your ProFile, you just select the program you want from the Catalyst menu that appears on your monitor — then Catalyst does the rest. You'll never have to boot those programs again.

What kinds of programs will work with ProFile and Catalyst?

Almost anything written for the Apple III including copy-protected programs like VisiCalc[®], Quick File[™] and Apple Writer III. Or languages like Pascal, BASIC, or COBOL.


And once you've loaded these programs into your ProFile, the only diskette you may ever need is the Catalyst.

So if you have an Apple III and a ProFile and more floppies than you care to flip through, get yourself a Catalyst. And boot those disks for good.



Apple Computer Inc., 20525 Mariani Ave., Cupertino, CA 95014. For the authorized Apple dealer nearest you, call (800) 538-9696. In Canada, call (800) 268-7796 or (800) 268-7637. © 1983 Apple Computer Inc.

VisiCalc is a trademark of VisiCorp, Inc. Catalyst is a trademark of Quark, Inc. Apple, the Apple logo, Quick File and ProFile are trademarks of Apple Computer Inc.



Locksmith 5.0[™]... Before It's Too Late.

If something can go wrong, it will. At the worst possible moment.

That's why you can count on a vital disk failing just when you need it most. Maybe it simply wore out . . . or was damaged by static electricity . . . or spilled cola rendered the disk unusable. Without a backup copy, you'll quickly find yourself at the end of your rope.

Fortunately, there is the new, state-of-the-art **Locksmith 5.0.**

Two years of research went into this updated version of the undisputed leader in software backup programs.

The new **Locksmith 5.0** deciphers the latest, most sophisticated copy protection devices. So you can make backups of virtually **all** Applecompatible programs*—more than any other nibble copier now available.



222 S. RIVERSIDE PLAZA CHICAGO, IL 60606 (312) 648-4844

*Note: Locksmith 5.0 copies **everything** from your original program, including all copyright notices and serial numbers.

Locksmith is a trademark of Omega MicroWare, Inc. Apple Computer is a registered trademark of Apple Computer, Inc. © Omega MicroWare, Inc. 1983

Circle 226 on Reader Service card.

And, with the **Locksmith 5.0**, backups will be **easy** to make. It offers you a new, highly detailed owner's manual that clearly takes you step-by-step through each operation.

The cost? **Locksmith 5.0** retails for just \$99.95. And the deal is even sweeter if you own an earlier Locksmith version. Locksmith 4.X owners can upgrade for only \$24.95—3.X owners for only \$39.95 (direct from Omega).

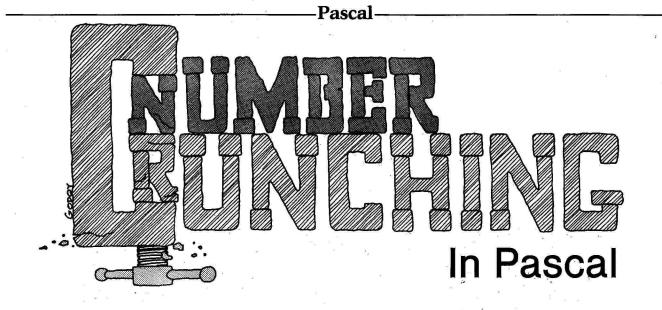
When your disks fail, don't be left hanging. Back them up

with **Locksmith 5.0.** It's available from your nearest dealer **now**. If he's out of stock, order direct from Omega MicroWare, Inc. by calling toll free:

1-800-835-2246

(Kansas residents call 1-800-362-2421). Or simply send \$99.95 plus \$3.50 for shipping and handling charges to OMEGA MICROWARE INC.

Apple IIE-compatible



-by James R. Florini-

Listing 1. Pascal version of TTEST.

(**5+*) PROGRAM RUN TTEST: (If you entered the "Entries" unit as described in the January 1983 issue of Enclose, you can omit everything between the dotted lines below and just ENTRIES in the USES declaration} USES TRANSCEND; CONST MAXNUM=50; {Can be as big as you want it} TYPE RIGHT_DNES=SET OF CHAR; DATATYPE=PACKED ARRAYLO. . MAXNUMJ OF REAL VAR MEANS, DEVIATIONS, ALLSAME, PRINTED: BODLEAN; J, ALL_N, N1, N2, DF: INTEGER; P, MEANI, SD1, SEM1, MEAN2, SD2, SEM2, T: REAL; CUDE: COMPARISON (Comparison) CHOICE : CHAR; PRINTOUT: TEXT: -----Everything between these lines is in the ENTRIES unit -----All this can be replaced by "USES ENTRIES" if you have that Unit installed in your SYSTEM.LIBRARY 5 FUNCTION GET_CHAR (PROMPT1, PROMPT2:STRING; ACCEPTABLE: RIGHT_ONES): CHAR; VAR CH, ENTRY: CHAR; BEGIN REPEAT WRITE (PROMPT1); IF PROMPT2 <> '' THEN BEGIN WRITELN; WRITE (PROMPT2); END;

 AT FIGUR 12 (1);
 (Clear type-ahead buffer)

 READ (ENTRY);
 IF ENTRY = CHR(27) THEN EXIT (PROGRAM);

 IF ENTRY IN ['a'..'z'] THEN ENTRY:=CHR(ORD(ENTRY) - 32);

 IF NOT (ENTRY IN ACCEPTABLE) THEN BEGIN WRITELN; WRITELN; WRITELN; WRITELN; WRITELN; WRITELN; WRITELN ('"',ENTRY,'" is not an acceptable entry.', CHR(7));WRITELN; FOR CH:=CHR(33) TO 'Z' DO IF CH IN ACCEPTABLE THEN WRITE ('"',CH,'", IF ' 'IN ACCEPTABLE THEN WRITE (' and <SPACE> '); WRITELN (' are appropriate entries at this point.'); WRITELN; END: UNTIL ENTRY IN ACCEPTABLE; WRITELN; GET_CHAR: =ENTRY; END: (GET-CHAR) FUNCTION VALUE (ENTRY: STRING): REAL; VAR I, COMMA, NUMDIGITS, POINT, POWER, MAGNITUDE: INTEGER; STOREENTRY:STRINGL10]; DIGIT: STRING[1]; NUMBER: PACKED ARRAY [1..10] OF INTEGER; LESSTHAN1, EXPONENT, NEGATIVE: BOOLEAN; DENOM, TEMP: REAL; PROCEDURE SHOW ERROR: BEGIN WRITELN (CHR(7),STOREENTRY,' has a magnitude of ',MAGNITUDE, ', which is outside the acceptable range.'); WRITELN ('Enter a correct number (with a magnitude between +37 AND -37)'); READLN(ENTRY); VALUE:=VALUE(ENTRY); EXIT(VALUE); END: PROCEDURE CHECK_LENGTH; (Avoid value range error with NUMBER array) VAR L: INTEGER; BEGIN REPEAT L:=LENGTH (ENTRY); IF L > 10 THEN REGIN Listing continued.

Y ou may think that "playing the odds" is an activity that occurs only in Las Vegas and Atlantic City, but there are many other situations in which people need an idea of the chances that something or other is true. From this need has grown the field of statistics, the mathematical manipulation of data to predict such probabilities.

Long experience, much argument and considerable theory have gone into the development of accepted techniques for comparing groups of data and coming to conclusions from them. To illustrate one of these, as well as for my own use in the lab, I've written the programs in Listings 1 and 2 to calculate probability values using the student t test. Listing 1 is a Pascal version, and Listing 2 is in Applesoft, to allow a direct comparison between features of the two leading Apple languages. To a neophyte, the statistical terms might look pretty imposing; just keep in mind they are a way of indicating how sure you are that two sets of values are really different.

Theoretical Background

Most people are aware that measurements are not absolutely reproducible—they will vary from one time to the next. There is also variation within a population. For example, different people of the same

Address correspondence to Dr. James R. Florini, Biology Dept., Syracuse University, 108 College Place, Syracuse, NY 13210.

Listing continued.

```
WRITELN (CHR(7),'The entry is ',L-10,' digits too long.');
WRITELN ('Make a shorter entry.'); READLN (ENTRY);
       END;
UNTIL L<=10;
            (CHECK-LENGTH)
   END:
    PROCEDURE CHECK NUMERALS:
                                            {Check for non-numeric characters}
    VAR 1: INTEGER;
    REGIN
       FOR Is=1 TO LENGTH (ENTRY) DO
       BEGIN
          IF NOT (ENTRY[1] IN ['0'...'9', '..', '-', '+', ',', 'E']) THEN
          REGIN
            UNITELN (ENTRY,' contains a non-numeric character, '
WRITELN (ENTRY), 'Please enter a corrected number. ');
READLN (ENTRY); CHECK_LENGTH;
CHECK_NUMERALS; EXIT (CHECK_NUMERALS);
                                                                                            '.ENTRY[1],'.');
         END:
       END;
   END:
   PROCEDURE GET EXPONENT:
    VAR E, L: INTEGER;
NUM: STRING[5];
    BEGIN
      EGIN

EXPONENT:=TRUE;E:=POS('E',ENTRY);

LESSTHAN1:=COPY(ENTRY,E+1,1)='-';

L:=LENGTH(ENTRY); NUM:=COPY(ENTRY,E+1,L-E);

POWER:=ROUND(ABS(VALUE(NUM))); DELETE(ENTRY,E,L-E+1);

= CONTRACT MACHTINE:=COPYNT=1
       IF POINT(>0 THEN MAGNITUDE:=POINT-1
           ELSE MAGNITUDE: =LENGTH (ENTRY) -1;
       IF LESSTHAN1 THEN MAGNITUDE:=MAGNITUDE-POWER
ELSE MAGNITUDE:=MAGNITUDE+POWER;
      IF (MAGNITUDE > 37) OR (MAGNITUDE < -37) THEN SHOW_ERROR;;
    END:
    GIN (MAIN VALUE FUNCTION)
IF ENTRY='' THEN
BEGIN
    BEGIN
      WRITELN (CHR(7), 'ND ENTRY WAS MADE!'); VALUE:=0; EXIT (VALUE);
    END:
    CHECK_LENGTH; CHECK_NUMERALS; STOREENTRY:=ENTRY; NEGATIVE:=ENTRY[1]='-';
   POINT:=POS ('.', ENTRY);
IF POINT <> 0 THEN DELETE (ENTRY, POINT, 1);
IF POS('E',ENTRY)<>0 THEN GET_EXPONENT ELSE EXPONENT:=FALSE;
   REPEAT
COMMA:=POS (',', ENTRY);
IF COMMA<>0 THEN DELETE(ENTRY,COMMA,1);
    UNTIL COMMA=0;
   NUMDIGITS: = ENGTH (ENTRY) .
   FOR I:=1 TO NUMDIGITS DO
    BEGIN
      DIGIT:=COPY(ENTRY, I, 1); NUMBER[I]:=POS (DIGIT, '123456789');
   END:
    TEMP:=0; FOR I:=1 TO NUMDIGITS DO
      TEMP:=TEMP + NUMBER[1] & PWROFTEN (NUMDIGITS -
                                                                               1.1
   IF POINT <> 0 THEN DENOM:=(PWRDFTEN (NUMDIGITS - POINT + 1))
ELSE DENOM:=1;
   TEMP: =TEMP /DENOM; IF NEGATIVE THEN TEMP; = -1 * TEMP;
    IF EXPONENT THEN
    BEGIN
        IF LESSTHAN1 THEN
        BEGIN
           WHILE POWER > 38 DO
           BEGIN
              POWER:=POWER-1; TEMP:=TEMP/10;
           END;
           TEMP:=TEMP/PWROFTEN (POWER)
        END ELSE TEMP:=TEMP*PWROFTEN(POWER);
   END:
   VALUE: =TEMP;
END;
           (VALUE)
       --- Everything between the lines is in Vol 1 No 1 of inCider -
FUNCTION POWER (X, EXPONENT: REAL): REAL;
 { X to the nth power = antilog of N times log (base 10) of X) }
VAR NUMBER: REAL;
BEGIN
   NUMBER:=LOG (X); NUMBER:=EXPONENT * NUMBER;
NUMBER:=EXP (2.302582 * NUMBER);
   POWER: =NUMBER;
END:
PROCEDURE INTRODUCE PROGRAM:
BEGIN
  WRITELN ('T TEST':15); WRITELN;
WRITELN ('This program calculat
                   This program calculates p values');
   WRITELN ('(using the Student t test) for data');
WRITELN ('entered either as individual values or
  WRITELN ('entered either as individual values or'
WRITELN ('as means, standard deviations (or SEM)'
WRITELN ('and number of replicate data. At');
WRITELN ('present, up to ',MAXNUM,' replicates');
WRITELN ('can be entered, but that number can');
WRITELN ('be changed by simply changing MAXNUM');
WRITELN ('be changed by simply changing MAXNUM');
                                                                        SEM) ');
  WRITELN ('at the beginning of the program.');
WRITELN ('The program will accept (and print out)');
WRITELN ('data until a "Q" is entered.');; WRITELN;
WRITELN ('Press <RETURN> to continue'); READLN;
   WRITE (CHR(12), CHR(26));
END
PROCEDURE MAKE_CHOICES;
                                                                                                     Listing continued.
```

height do not necessarily weigh the same amount. However, it does seem likely that people over six feet tall will weigh more than those under five feet six. How likely is it? What are the odds?

To help answer questions like these, statisticians have developed ways of describing the "spread" of the data. In using these techniques it is often not possible, or even necessary, to measure every individual item in a large population. Instead, the population can be sampled in a random way. Then the results are analyzed mathematically to establish the extent to which the individual items differ from each other-that is, how much the various responses differ from the average for all of those tested. The standard deviation of the sample is a description of this spread. People who work with such numbers develop a feeling for their meaning in the way a baseball fan learns that 500 is an incredible batting average and a lousy fielding average.

It is important to determine the validity of any apparent difference between the averages for populations being compared. It seems logical that by repeating measurements you would approach more closely the "true" value of an average. Obviously, if you want to know whether A and B are *really* different, your chances of being correct are improved as the reliability (repeatability) of your estimates of A and B gets better. The extent to which your measured average corresponds to the actual value (which, presumably, only God knows) is described by a quantity known as the standard error of the mean, or SEM.

Some of these numbers can be mixed in rather complex calculations to yield t and p values. The former is of interest primarily to statisticians, but the latter is a rather handy (if somewhat backwards) number that expresses, in decimal form, the likelihood that A and B are really the same. (As statisticians put it, is the "null hypothesis" true?) A p value of 0.05 means that there is a 95 percent chance that A and B are really different—that the apparent difference doesn't just result from bad luck in



*APPLE is a Registered Trade Mark of You-Know-Who

APPLE MECHANIC SHAPE-WRITER / BYTE-ZAP UTILITY by BERT KERSEY

SHAPE EDITOR: Keyboard-draw shapes for animation in your programs. Create **Proportionally-Spaced** Typefaces with special characters. Six fonts included. Listable Applesoft demos show you how to animate graphics and create professional Charts and Graphs.

BYTE-ZAP: Rewrite any byte on a disk for repair or alteration. Load entire sectors on the screen for inspection. Hex/Dec/Ascil displays and input. Educational instructions include experiments for making trick file names, restoring deleted files, changing DOS, etc.

MORE: Useful music, text and hi-res tricks for your programs. Clear educational documentation.

(\$29.50: Includes Peeks/Pokes Chart & Tip Book #5)

APPLE MECHANIC TYPEFACES

26 NEW FONTS for use with Apple Mechanic programs. Many sizes of fully-editable characters. BEAGLE MENU: Display only the file names you want from your disks (for example, only Apples of files or only Locked files) for fast one-key cursor selection. Ne (\$20.00: Includes Peeks & Pokes Chart)



LPHA PLOT HI-RES GRAPHICS/TEXT UTILITY by BERT KERSEY and JACK CASSIDY

DRAW IN HI-RES on both pages using keyboard OR paddles/joystick. View lines before plotting. Use mixed-colors and Reverse (background opposite) plotting. Fast hi-res circles, boxes and ellipses; filled or outlined.

Compress HI-Res Images to 1/3 Disk-Space. Super-impose hi-res pages 1 and 2 or re-locate any rectangular image area anywhere on either hi-res page.

Proportionally-Spaced Hi-Res Type with adjustable character size and color. Upper and lower case with no htab/vtab limits. Sideways typing for graphs too. (\$39.50: Includes Peeks/Pokes Chart & Tip Book #4)

DOS BOSS DISK COMMAND EDITOR by BERT KERSEY and JACK CASSIDY

RENAME DOS COMMANDS and Error Messages. "Catalog" can be "Cat", "Syntax Error" can be "Oops" or anything. **Protect your program**—An unauthorized Save-attempt can produce a "Not Copyable" message, or any message you want. Also List-Prevention and one-key program-execution from catalog.

Customize DOS. Change the Disk Volume heading to our message or title. Omit or alter catalog file codes. Fascinating documentation, tips and experiments.

ANYONE using your disks (booted or not) will be formatting DOS the way YOU designed it. (\$24.00: Includes Peeks/Pokes Chart & Tip Book #2)

TIP DISK #1 by BERT KERSEY

100 LISTABLE PROGRAMS from Beagle Bros Tip Books 1–4. Make your Apple do things it's never donel All 100 programs are changeable for experimentation. Includes Apple COMMAND CHART with all Applesoft, Integer Basic & DOS Commands and Descriptions! (\$20.00: With 2 Charts: Peeks/Pokes & Commands)



619-296-6400

UTILITY CITY 21 USEFUL UTILITIES by BERT KERSEY

LIST FORMATTER prints each program statement on a new line. Loops indented with printer Page Breaks. great Applesoft program de-bugger! Also...

Multi-Column Catalogs for printouts, auto-post Run-number & Date in programs, put invisible commands in programs, create invisible File Names, alphabetize/store info on disk, convert dec to hex or Integer to FP, protect and append programs, dump text to printer...

MORE TOO: 21 Programs Total, a best-seller! (\$29.50: Includes Peeks/Pokes Chart & Tip Book #3)

	PRONTO-DOS
1	HIGH-SPEED DOS / DOS-MOVE UTILITY by TOM WEISHAAR
	HIGH-SPEED DOS in your Apple's normal memory,

Function	Normal	Pronto
BLOAD HI-RES IMAGE	10 sec.	3 sec.
LOAD 60-SECTOR PROGRAM	16 sec.	4 sec.
SAVE 60-SECTOR PROGRAM	24 sec.	9 sec.
BLOAD LANGUAGE CARD	13 sec.	4 sec.
(Text Files: No Chance	ae)	

Boot the Pronto disk or your updated disks, created with the normal INIT command. Compatible with ALL DOS Commands, GPLE® and most of your programs.

Move DOS to your Language Card or Apple Ile stan-dard high-memory, freeing up **10,000** Extra Bytes! **15 Extra Sectors** per disk, Catalog Free-Space dis-play, new "TYPE" Command reveals Text File contents...

(\$29.50: Includes Peeks & Pokes Chart)



FLEX TEXT 20/40/56/70-COLUMNS WITHOUT HARDWARE

by MARK SIMONSEN

PRINT VARIABLE-WIDTH TEXT on both hi-res screens with normal Applesoft commands (including Htab 1-70), Normal, expanded & compressed text with no hardware. 70-columns requires b/w monitor (not tv).

Add Graphics to Text or Text to Graphics. Run your existing Applesoft programs under Flex Text control. Fast, easy to use and Compatible with GPLE.®

DOS Tool Kit® font compatibility, or use the supplied Flex Text typefaces. Select up to 9 fonts with control-key commands. Custom text character editor included. (\$29.50: Includes Peeks & Pokes Chart)



MAKE PROFESSIONAL PRESENTATIONS of exist-ing hi-res, lo-res and text frames. FAST hi-res loads in 2½-seconds! Paddle or Keyboard-advance frames. Unattended Shows are optional with each picture

arranged and pre-programmed to display from 1 to 99 seconds. Text Screen Editor lets you create black-andwhite text "slides" and add type "live" from the keyboard during shows. Mail copies of presentations on disk to friends and associates (or home to Mom!).

(\$29.50: Includes Peeks & Pokes Chart)

New! **BEAGLE BASIC** APPLESOFT ENHANCER by MARK SIMONSEN

Requires Apple IIe (or II/II+ with RAM Card) RENAME ANY APPLESOFT COMMAND or Error Message to any word, for program clarification or en-cryption. Plus add optional NEW COMMANDS-

 ELSE follows If-Then's (as in IF X=2 THEN PRINT "Yes": ELSE PRINT "No"). SWAP X,Y exchanges 2 varia-bles' values. Use TONE command to write music with no messy pokes & calls. HSCRN reads the color (off/on) of

Also – GOTO or GOSUB may precede variables (as in "GOSUB FIX" or "GOTO 4+X". Escape-mode indi-cated by special ESC CURSOR. Replace Apple's awkward Graphics Screen Switch pokes with one-word commands. Change ctrl-G Beep to any tone. INVERSE REM STATEMENTS too! All GPLE® compatible.

These new functions occupy ZERO extra memory! (\$34.95: Includes Peeks/Pokes Chart & Tip Book #6)



COMPARE BEAGLE BAG with any single-game locked-up disk on the market today. All 12 games are a blast, the price is right, the instructions are crystal clear, and the disk is COPYABLE. You can even *change* the programs or list them to learn by seeing how they work. Twelve Games from the Applesoft Ace, Bert Kersey-TextTrain, Wowzo, Buzzword, Magic Pack & more...

Excellent Reviews- (see Jan-83 Softalk, page 148). BEAGLE MENU too: Description under "Typefaces".



OR mail U.S.Check, Money-Order or Visa/MC# to BEAGLE BROS, 12th Floor 4315 SIERRA VISTA, SAN DIEGO, CA 92103

Add \$1.50 First Class Shipping, Any-Size Order. erseas add \$4.00. COD add \$3.00. California add 6% Ov ALL ORDERS SHIPPED IMMEDIATELY.

ರ

GOLEM	
COMPUTER	S
30% OFF	2
APPLE SOFTWARE	a alla alla alla
LIST	GOLEM
ARCADE PRIČE ZAXXON	27.97
CHOPLIFTER	24.47 24.47 27.97
AZTEC	27.97 41.97
SEA FOX	20.97 20.97 28.00
ADVENTURE	20.00
ZORK I	27.97 27.97 27.97
A CONTRACT OF A	34.97
STRATEGY FLIGHT SIMULATOR	23.45 20.97
CASTLE WOLFENSTEIN	20.97 24,47 41.95
FANTASY	
WIZARDRY	34.97 41.97 24.47
TEMPLE OF ASPHA 1	27.97 23.07
HOBBY GRAPHICS MAGICIAN	41.97
UTILITY CITY 29.50	20.65 27.97
ZOOM GRAPHICS	24.47 20.97 27.97
PRONTO DOS 29.95	20.97 16.80
DOS BOSS	48.97
HOME ACCOUNTANT	52.47 90.97
HOME ACCOUNTANT	69.30 45.47 62.30
MICRO/TERMINAL84.95	59.47
HOME EDUCATION MASTER TYPE	27.97
TYPING TUTOR	17.47 31.47 31.47
TYPE ATTACK	27.97 34.97
WORD PROCESSOR BANK STREET WRITER	48.97
SCREEN WRITER II	90.97 346.50
SENSIBLE SPELLER 125.00	104.30 87.50 105.00
FORMATII 150.00 PIE WRITER 149.95 SUPER TEXT PRO 175.00	104.97 122.50
BUSINESS VISICALC	175.00
MULTIPLAN	87.50 192.50
PFS: REPORT	66.50 160.30 87.50
ALL ITEMS SUBJECT TO AVAILABIL	ITY
PRICES SUBJECT TO CHANGE WITHOUT	***
To order send check, money order, or cash Personal and company checks allow 10 days to clear. Specify if to backorder or to	ier check. working
fund. California residents add 6% sales county 6% %). Include phone # with order. and handling: Continental U.S. add \$2.00 items, 4 to 6 items add \$4.00 Alaska, Ha	tax (L.A. Shipping
and handling: Continental U.S. add \$2.00 items, 4 to 6 items add \$4.00 Alaska, Ha Canada add \$2.00 per item Business packa	tor 1 to 3 awali and loss \$5.00
Canada add \$2.00 per item. Business packa per item. 2nd day air add \$1.50. Foreign o 10% and include check drawn on U.S. bar orders add \$1.65 for free catalog or C.O.D. TOLL FREE (800) 345-8112, in PA (800) 66	rders add nk. C.O.D.
orders add \$1.65 for free catalog or C.O.D. TOLL FREE (800) 345-8112, in PA (800) 66 mail orders to:	order call 2-2444 or
GOLEM COMPUTERS P.O. BOX 6698	8
WESTLAKE VILLAGE, CA 91 Apple is a trademark of Apple Compute	

Listing continued. VAR CHOICE: CHAR: ENTRY: STRING[10]; REGIN PRINTED:=TRUE; CHOICE:=GET_CHAR CASE CHOICE OF 'P': REWRITE (PRINTOUT, 'PRINTER:'); 'C', 'S': PRINTED:=FALSE; D; (CASE STATEMENT) END: WRITELN; MEANS:=GET_CHAR ('Enter data as I)ndividual values or ','as M)eans of sets? ', ['I','M'])='M'; WRITELN; TE MEANS THEN BEGIN DEVIATIONS:=GET_CHAR ('Will Standard D)eviations or E)rrors ', 'be entered? ',['D','E'])='D'; WRITELN; ALLSAME:=GET_CHAR('Do all groups contain the same number','of samples? ', ['Y','N'])='Y'; WRITELN; IF ALLSAME THEN DETAIL BEGIN WRITELN ('How many samples in each group? '); READLN(ENTRY); ALL_N:=ROUND(VALUE (ENTRY)); WRITELN; N1:=ALL_N; N2:=ALL_N; END; Nn: (If means) END; {If means; ND; {MAKE-CHOICES} END; PROCEDURE MAKE_ENTRIES (WHICH: STRING; VAR MEAN, SD, SEM: REAL; VAR N; INTEGER); VAR I: INTEGER; ENTRY: STRING; X: DATATYPE: PROCEDURE CALC_MEAN (X: DATATYPE; VAR MEAN, SD, SEM: REAL; N: INTEGER); (Uses provisional mean method to minimize rounding errors. See p 92 in COMPUTE!, Sept., 1982) VAR SQUARES, DIFFERENCE: REAL; I: INTEGER; BEGIN ASE N OF {get rid of trivial cases} 0: BEGIN MEAN:=0; SD:=0; SEM:=0; END; 1: BEGIN MEAN:=X[1]; SD:=MEAN; SEM:=MEAN; END; CASE N OF END; IF N<2 THEN EXIT (CALC_MEAN); MEAN:=0; SQUARES:=0; FOR I:=1 TO N DO BEGIN DIFFERENCE:=X[I]-MEAN; MEAN:=MEAN+DIFFERENCE/I; SQUARES:=SQUARES+DIFFERENCE*(X[I]-MEAN); END SD:=SQRT(SQUARES/(N-1)); SEM:=SD/SQRT(N); END; (CALC-MEAN) BEGIN (MAIN MAKE-ENTRIES) IF MEANS THEN (Means and SD or SEM being entered) BEGIN WRITELN; WRITE('Enter the mean of the ',WHICH,' set: '); READLN(ENTRY); MEAN:=VALUE(ENTRY); IF DEVIATIONS THEN BEGIN WRITE (' ':3,'Enter the SD of the ',WHICH,' set: ');READLN (ENTRY); SD:=VALUE (ENTRY); END ELSE BEGIN WRITE (' ':6,'Enter the SEM of the ',WHICH,' set: '); READLN (ENTRY); SEM: =VALUE (ENTRY) ; END: IF ALL_SAME THEN N:=ALL_N ELSE BEGIN WRITE (' ':9,'Enter N for the ',WHICH,' set: '); READLN (ENTRY) N:=ROUND (VALUE (ENTRY)); END; IF DEVIATIONS THEN SEM: = SD/SQRT(N) ELSE SD: = SEM + SQRT(N) : END ELSE (Individual data points being entered) REGIN WRITELN; N:=0; WRITELN ('(Enter "C" when complete)'); WRITELN ('Enter the ',which,' set of data:'); REPEAT REPEAT N:=N+1; REPEAT (Avoid accidental end of entries) WRITE ('Datum #',N,': ');READLN (ENTRY); UNTIL ENTRY(>''; IF NOT (ENTRY(1) IN ['C','c']) THEN X[N]:=VALUE(ENTRY); UNTIL ENTRY[1] IN ['C','c']; N:=N-1; (Remove "C" entry) CALC_MEAN (X, MEAN, SD, SEM, N); IF PRINTED THEN IF PRINTED THEN BEGIN MRITELN (PRINTOUT, 'Computation #',J); J:=J+1; IF WHICH = 'first' THEN WRITE(PRINTOUT, 'First set: '); IF WHICH = 'second' THEN WRITE(PRINTOUT, 'Second set: '); FOR I:=1 TO N DO BEGIN WRITE (PRINTOUT, XII]:9:3,', '); IF I MOD 6=0 THEN WRITELN (PRINTOUT); END; WRITELN (PRINTOUT); END; END: END; PROCEDURE T_TEST; (Derived from BASIC version in "Some Common BASIC Programs" by Listing continued.

at the

Small In Price, Big In Performance

FILER

You could save lots of money by purchasing our Apple Compatible floppy drives when you buy your computer—but don't despair, even if you have already bought your Apple or Apple compatible computer, our add-on floppy drives will still save you dollars.

Our drives are not only small in price and size but they are big in performance. Our half-high drive (41 millimeters high) is half the size of the standard Apple drive. The half-high drive provides a big 160K bytes of dual density storage running either DOS 3.2 or 3.3. Our contemporary slim line styling, cooling louvers, auto eject of diskette for operator convenience, a unique quick-release controller cable, and a fast 12 milliseconds head access time are features that you won't find at any price.

Small price, small size and big performance is not all that you get. Our 8000 hour Mean Time Between Failures is one of the highest reliability factors in the industry. That means trouble free operation!

The **WTI Half Track**TM is available in both the first and second drives. The first drive comes with software, controller card, cable and a complete instruction manual. The second drive priced lower than the first, comes with cable and instruction manual. Both drives are available right now.

Apple is a trademark of Apple Computer Inc. Half Track is a trademark of WTI Computer & Peripheral Products

For more information, see your local computer dealer or call or write:



Listing continued.

Poole, Borchers, and Cook. Osborne/McGraw-Hill, Berk CONST A1=0.196854; A2=0.115194; A3=3.44E-04; A4=0.019527; VAR S, DF, R, Y, Z, J, K, L, TSQ, TEMP: REAL; Berkelev, 1981) PROCEDURE LEAVE IT: (Avoid divide by zero errors) BEGIN T:=1: P:=1: FXIT(T TEST): END; PROCEDURE CALC_T; VAR NUM1, DENOM1, DENOM2: REAL; BEGIN

SBIN
DF:=N1+N2-2;
NUM1:=(MEAN1 - MEAN2) * (MEAN1 - MEAN2);
DENOM1:=(N1 - 1) * SD1*SD1 + (N2 - 1) * SD2*SD2;
IF DENOM1=0 THEN LEAVE_IT;
TSQ:=ABS((NUM1/DENOM1) * (DF/ (N1 + N2)) * (N1 * N2));

END:

PROCEDURE RANGE_TSQ; BEGIN

GIN IF TSQ=O THEN LEAVE_IT; IF TSQ < 1 THEN BEGIN S:=DF; R:=Y; Z:=1/TSQ; END ELSE BEGIN S:=Y; R:=DF; Z:=TSQ; END; END:

BEGIN (I don't know where Poole et al. found these equations, but they work!) Pi=1; Y:=1; CALC_T; RANGE_TSQ; IF (S=0) OR (R=0) THEN LEAVE_IT; J:=2/9/S; K:=2/9/R; L:=ABS ((1-K)* POWER (Z, 1/3) - 1 + J)/ SQRT (K * POWER (Z, 2/3) + J); L:=ABS ((1-K)* POWER (Z, 1/3) - 1 + J)/ SQRT (K * POWER (Z, 2/3) + J); IF R < 4 THEN L:=L * (1 + 0.08 * POWER (L, 4)/ POWER (R,3)); TEMP:=1 + L*(A1 + L *(A2 + L * (A3 + L * A4))); P:=0.50 / POWER (TEMP, 4); END: PROCEDURE SHOW RESULTS: BEGIN EGIN WRITE (CHR(26),CHR(12)); WRITELN; WRITELN; WRITELN ('SET #1':19,'SET#2':14); WRITELN; WRITELN ('MEAN',MEAN1:15:4, MEAN2:15:4); WRITELN ('SEM ',SEM1:15:4, SEM2:15:4); WRITELN ('SEM ',SEM1:15:4, SEM2:15:4); WRITELN ('N ',N1:12, N2:15); WRITELN ('N ',N1:12, N2:15); WRITELN ('P =':20,P:9:7); WRITELN; WRITELN ('P =':20,P:9:7); WRITELN; WRITELN ('This indicates a ',(100-100#P):5:3,' % likelihood'); WRITELN ('That the two populations are different.'); WRITELN; WRITE ('Most statisticians would consider this '); IE (PNO (SET THEN ('NI')); IF (P>0.05) THEN WRITELN ('NDT significant.'); IF (P<=0.05) AND (P>0.01) THEN WRITELN ('significant'); IF (P<=0.01) THEN WRITELN ('HIGHLY significant.'); END: PROCEDURE PRINT_RESULTS; VAR TEMP: REAL; M: INTEGER: {order of magnitude of means} BEGIN (Find magnitude of means to give reasonable print format without lots of extra blanks in front of the numbers - can't do this in APPLESOFT) M:=1; TEMP:=MEAN1+MEAN2; WHILE TRUNC (TEMP)>1 DO BEGIN TEMP: = TEMP/10; M: = M+1; END; END; WRITELN (PRINTOUT, 'MEAN #1 = ',MEAN1:M+3:3,', SD #1 = ',SD1:M+2:3, ', SEM #1 = ',SEM1:M+2:3,'; FOR ',N1,' SAMPLES.'); WRITELN (PRINTOUT, 'MEAN #2 = ',MEAN2:M+3:3,', SD #2 = ',SD2:M+2:3, ', SEM #2 = ',SEM2:M+2:3,'; FOR ',N2,' SAMPLES.'); WRITELN (PRINTOUT, 'For these data, t = ':20,T:M+4:5,' and p = ',P:9:S, ' with ',N1+N2-2,' degrees of freedom'); WRITELN(PRINTOUT); WRITELN(PRINTOUT); IF J MOD 10=0 THEN WRITE (PRINTOUT, CHR(12)); (FORM-FEED to start new page) WD END: BEGIN (main program) WRITE (CHR(12), CHR(26)); {Clears screen on Apple or TVI monitor) INTRODUCE_PROGRAM; MAKE_CHOICES; PRINTED THEN REGIN WRITELN (PRINTOUT); WRITELN (PRINTOUT); WRITELN (PRINTOUT,' CALCULATIONS OF t AND p VALUES:'); WRITELN(PRINTOUT); J:=1; END; REPÉAT WRITELN; MAKE_ENTRIES ('first', MEAN1,SD1,S MAKE_ENTRIES ('second', MEAN2,SD2,SEM2,N2); MEAN1, SD1, SEM1, N1); T_TEST; WRITELN: SHOW_RESULTS; WRITELN; www.itelw; SHOW_RESULIS; WRITELN; IF PRINTED THEN PRINT_RESULTS; CHOICE:=GET_CHAR ('PRESS <SPACE BAR> TO CONTINUE,', ''S" TO START OVER, OR "Q" TO QUIT: ',[' ','S','Q']); IF CHOICE = 'S' THEN DECIM: BEGIN CLOSE (PRINTOUT); RUN_TTEST; EXIT(PROGRAM); END; WRITE (CHR(26), CHR(12)); UNTIL CHDICE='Q' FND.

sampling. If you are trying to prove that two populations are different, the smaller the value of p, the more likely you are right. To make things easier for people who don't do this kind of thing every day, I have added a few lines to the program to illustrate the usual interpretation of such data.

Caution: If you use this program for serious data analysis, please keep in mind that a thorough knowledge of the underlying assumptions and limitations of the t test is necessary to avoid making mistakes in interpreting the results. That's why courses in statistics take at least a full semester.

How the Program Works

Now, how does the program calculate these things? First, it prints a little introduction to explain what it can do. It invites you to choose the kinds of input and output to be used this time, and directs entry of the appropriate numbers. Then come the calculations themselves.

In statistics books, standard deviations are generally introduced by calculating the average and then going back and determining the amount that each value differs from that average. This difference, expressed as something like $(X-x_i)$, is then squared, and all these squares added to give the sum of squares. This sum is divided by (N-1), where N is the number of numbers that were averaged. Finally, the standard deviation is the square root of that quotient. Mathematically, this is expressed as follows:

$$SD = \frac{(X-x_i)^2}{(N-1)}$$

This is not the best method for use in a computer, because it requires two passes through the data. Various other approaches have been devised over the years. Unfortunately, some of them can introduce substantial errors when differences between rather large numbers are being calculated in a system (like Apple Pascal) that carries real numbers to only five or six significant digits. The provisional mean method used here was devised to avoid that kind of error, and (as



Now you can get all the help you need to improve your Apple* computing skills...in one place. inCider gives you more practical information on Apple products and programming than any other source. Every issue covers the field for you with these instructive columns:

- The Applesoft Adviser discloses the subtleties of programming in Applesoft Basic.
- The Assembly Advantage reveals the power of Assembly language programming.
- Bent on Business explains the best ways to increase office productivity with your Apple.
- Fudge It! shows you how to add eyecatching color, hi-res, and sprite graphics to your print-outs and games.
- Interaction-A Child's World gives you fun programs to introduce your children to computing.
- III's Company unlocks the hardware & software secrets of the Apple III.
- Hints 'n' Techniques offers affordable solutions to everyday computing problems.

That's not all. Every month over a dozen easy-to-understand articles bring you the latest hardware projects, utilities,

applications, games, and Pascal & Logo programs & tips. Now you can:

- · make every purchase a sound investment with the candid buyer's guides and product reviews.
- use the colorful ads to comparison-shop from home.
- read about new products before they reach the stores.

With all this at your fingertips, you could save the cost of your subscription with one wise purchase.

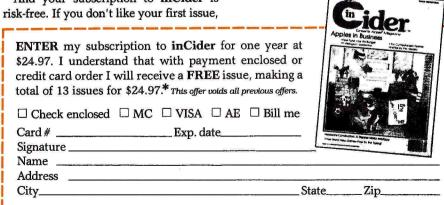
And your subscription to inCider is

just write "cancel" across the invoice and return it to us. You won't owe a thing.


Subscribe to inCider today. A full year is only \$24.97. Fill out the coupon below or the attached order card right now, and return it to: inCider Subscription Department, PO Box 911, Farmingdale NY 11737. For even faster service, call toll free:

1 (800) 258-5473

Get a 13th issue FREE when you enclose payment or charge it on your Mastercard, Visa, or American Express. *Apple is a registered trademark of Apple Computer Inc.



Canada and Mexico \$27.97, 1 year only, US funds drawn on US bank. Foreign surface \$44.97, 1 year only, US funds drawn on US bank. Please allow 6-8 weeks for delivery. Foreign airmail please inquire.





* School P.O. & Qty. Discounts Available * 10 Day Money Back Guarantee

monitor and for maximum security, hard-

Endorsed by Schools and Colleges Nationwide.

25

Segull Enterprises Chervl Koch - P.O. Box 1194, Taunton, MA 02784 (617) 823-9684

illustrated by PROCEDURE CALC_ MEAN) it is very easy to code. It looks a little weird, but really does work correctly.

Calculation of t and p values is a good deal more complicated. In the equation below, MEAN1, SD1, and N1 are the mean (average), standard deviation, and number of samples in the first group, while MEAN2, SD2, and N2 are the corresponding values for the second. Procedure CALC_T is a rather plodding solution of this long but uncomplicated equation in the Figure.

Once t has been calculated, p can be determined. This one is really messy; it is so tedious that statisticians long ago got into the habit of simply putting t and df (for degrees of freedom, which is N1 + N2 - 2, if you are interested) in tables that give limiting values of p for a range of t's. That's why p is usually presented as <0.05 or <<0.001, rather than as a specific decimal. The method used here is derived from the corresponding Basic program published by Poole, Borchers, and Cook (Some Common Basic Programs, Osborne/McGraw-Hill, Berkeley, 1981); I'm glad I didn't have to program it from scratch.

Once the equations are solved, the results are shown on the screen, and, if that selection has been made, printed out as well. There are also a few explanatory comments added for the benefit of people who aren't used to interpreting p values.

Comparison of the Basic And Pascal Programs

I tried to parallel the Pascal program with the Basic as closely as possible, even using REM statements to indicate the areas corresponding to the specified Pascal procedures. At first glance the Pascal program seems a lot longer than the Basic, but that is not true of the version that uses the ENTRIES Library unit. It seems to me that the Pascal program is a little easier to follow, but that may be because I do most of my programming in Pascal.

The Applesoft offers ready-made several convenient features (such as the EXPONENT and VAL functions)

OUR APPLE CORPS

Basic Apple™



BASIC Apple¹^m BASIC (Coan) A complete

guide to Applesoft BASIC. Takes you from beginning concepts to more advanced ones —and covers alternate programming techniques in Apple Integer BASIC. Offers over 80 programs—all con-

veniently indexed. Lo-Res and Hi-Res graphics are fully covered. **#5626**, **\$14.95**

Pascal Programs for Business

(Swan) A library of 28 essential business programs written in UCSD Apple Pascal. Programs range from basic statistics to spreadsheets, word processing, and data security. Offers a unique extended li-



brary of new Pascal procedures and functions, plus a standard reference of Apple Pascal functions and procedures. **#6270, \$16.95**



Pascal Programs for Games and Graphics

(Swan) Helps users realize the full potential of Apple Pascal. Contains 22 Pascal programs for video enjoyment—generate exciting displays of light, try your hand at nerve-wracking

games like controlling traffic at a busy moonport. The graphics editor allows you to custom design character sets, save and change pictures up to full screen, and print a hard copy of the finished product on most printers. **#6271**, **\$15.95**



Pascal Programs

(Gilder and Barrus)

Contains 112 Apple Pascal programs (writ-

ten in UCSD Pascal)

that help solve prob-

lems confronting stu-

dents, scientists, and

engineers. Programs

cover general math,

#6265, \$18.95

calculations in basic electricity and elec-

tronics, computer-aided design of ampli-

fiers, power supplies, active and passive

filters, communication lines, and more. All

programs are ready to run and easy to modify.

in Science and


Engineering

Data Base Management for the Apple™ (Wadsworth) Explains

the basics of storing and organizing information on your Apple II Plus or Apple IIe home computer. Includes DATA BASE, a functional, cross-referenced data base man-

agement program written in Applesoft BASIC. DATA BASE techniques can simplify household chores such as checkbook balancing, organizing appointments, tracking investment portfolios, and more. Helps small businesses sort mailing lists, track inventories, and much more. **#6282**, **\$12.95**

Apple is a trademark of Apple Computer, Inc. Apple is not affiliated with Hayden Book Company.



I Speak BASIC to My Apple™

(Jones) A classic computer literacy course for both students and teachers. Requires no previous computer experience on the teacher's part. Offers a comprehensive introduction to BASIC on the



Apple. The student text contains detailed lessons focusing on learning objectives, definitions of key terms, programming exercises —everything needed to give students a fascinating insight into the Apple. Teacher's manual adds special tips for lesson planning and fine-tuning your teaching method, as well as answers to guizzes.

Teacher's manual **#6165**, **\$18.75** Student text, **#6175**, **\$9.75**

Exams available on spirit duplicating masters. All educators entitled to special 20% discount.

Order By Phone 1-800-631-0856

operator IND3 In NJ call (201) 843-0550, Book Sales Dept.

Mail to: Hayden Book Company, Inc. Dept. IND3 10 Mulholland Drive Hasbrouck Hts., NJ 07604

Please send me the book(s) indicated below by code number. If I am not completely satisfied, I may return the book(s) undamaged within 10 days for a complete refund. I am enclosing \$2.00 to cover postage and

handling.

Bill my 🗌 Visa 🗆 MasterCard

, 	
Name	
Address	
City	3
State/Zip	
Visa/MasterCard #	Exp.
Signature	

"Overall, the choice of language for an application like this seems to rest on the programmer's prior leaning. For myself, I'll take Pascal most of the time."

Listing continued. VTAB 22 PRINT "<SPACE> TO CONTINUE, <S> TO START OVER, <0> TO QUIT.": GET A\$ 190 200 IF (A\$ < > "0") AND (A\$ < > "S") AND (A\$ < > "S") AND (A\$ < > " ") THEN HOME : GOTO 200 IF A\$ = "S" THEN HOME : GOTO 40 IF A\$ = "Q" THEN HOME : GOTO 250 210 220 230 HOME : GOTO 50 240 250 END 999 REM ************************* 1000 FROCEDURE INTRODUCE_PROGRAM REM 1001 REM 1010 HOME 1020 PRINT " T TEST": PRINT PRINT "THIS PROGRAM CALCULATES P VALUES" 1030 PRINT "(USING THE STUDENT T TEST) FOR DATA" PRINT "ENTERED EITHER AS INDIVIDUAL VALUES OR" 1040 1050 PRINT "ENTERED EITHER AS INDIVIDUAL VALUES OR PRINT "AS MEANS, STANDARD DEVIDATIONS (OR SEM)" PRINT "AND NUMBER OF REPLICATE DATA." FRINT "AND NUMBER OF REPLICATE DATA." FRINT "CAN BE ENTERED, BUT THAT NUMBER CAN BE" FRINT "CHANGED SIMPLY BY CHANGING THE ARRAY" 1060 1070 1080 1090 1100 PRINT "CHANGED SIMPLY BY CHANGING THE PRINT "DIMENSION IN INSTRUCTION #30." PRINT : PRINT "THE PROGRAM CONTINUES UNTIL A 'Q' IS" PRINT "ENTERED TO STOP IT.": PRINT INPUT "PRESS <RETURN> TO CONTINUE";A\$ 1110 1120 1130 1140 1141 HOME 1149 REM ********** 1150 PROCEDURE MAKE CHOICES REM PRINT 1180 1180 FRINT "ENTER I)NDIVIDUAL VALUES OR M)EANS?": GET A\$ 1200 IF (A\$ $\langle \rangle$ "I") AND (A\$ $\langle \rangle$ "M") THEN HOME : GOTO 1190 1210 MEANZ = 0: IF A\$ = "M" THEN MEANZ = 1 1220 IF MEANZ = 0 THEN RETURN 1230 FRINT : PRINT "ENTER STANDARD D)EVIATIONS DR E)RRORS?": GET A\$ 1240 IF (A\$ < > "D") AND (A\$ < > "E") THEN HOME : GOTO 1230 1250 DEV% = 0: IF A\$ = "D" THEN DEV% = 1 1260 PRINT : PRINT "SAME NUMBER IN ALL GROUPS? ": GET A\$ 1270 IF (A\$ < > "Y") AND (A\$ < > "N") THEN HOME : GOTO 1260 1280 SAMEX = 0: IF A\$ = "Y" THEN SAMEZ = 1 1290 IF NOT SAME% THEN RETURN 1300 PRINT : INPUT "HOW MANY SAMPLES PER GROUP? "; A\$ 1310 N = VAL (A\$):N1 = N:N2 = N 1220 IF MEAN% = 0 THEN RETURN 1310 N = VAL (A\$):N1 = N:N2 = N1320 1999 RETURN 2000 REM 2001 REM 2010 PR# 1 PRINT " CALCULATION OF T AND P VALUES": PR# 0 2020 2030 RETURN ***** 2499 REM 2500 REM PRINTOUT OF INDIVIDUAL ENTRIES 2501 2505 2515 К FOR I = 1 TO N PRINT X(I);" 2525 2535 2535 FRINT X(1); "; 2544 REM THE NEXT LINE SIMULATES "IF I MOD 6 = 0 THEN PRINT" 2545 K = K + 1: IF K > = 6 THEN K = 0: PRINT : PRINT " . 2555 NEXT PR# 0: RETURN 2565 2999 3000 REM REM 3001 3020 3020 PRINT : PRINT 3030 IF MEANZ THEN 3160 3040 I = 1:M = 0:SD = 0:SE = 0:SO = 0 3050 PRINT "ENTER 'C' WHEN DONE.": PRINT 3060 PRINT "ENTER 'P1\$; "GROUP:": PRINT 3070 PRINT "ENTER PDINT #";I;":": INPUT AM 5070 PRINT "ENTER PDINT #";I; ":": INPUT AM Solo PRINT TENTER POINT #",1;":";: INFOT HA 3080 IF A\$ = "" THEN PRINT CHR\$ (7): PRINT : GOTO 3070 3085 IF A\$ = "C" THEN 3110 3090 X(1) = VAL (A\$) 3100 I = I + 1: GOTO 3070 3110 N = I - 1: FOR I = 1 TO N 3120 DI = X(I) - M:M = M + DI / I:SQ = SQ + DI (X(I) - M)3135 IF PT% THEN GOSUB 2500 3140 SD = SQR (SD / SQR (SQ / (N - 1)); SEM = SD / SQR (N)RETURN PRINT "ENTER ";F1\$;"MEAN ";: INPUT M 3150 3160 3170 IF DEV% THEN 3210 HTAB 5 3180 PRINT "ENTER ";P1\$;"SEM ";: INPUT SEM: 3190 GOTO 3220 3200 PRINT "ENTER ";P1\$;"STD DEV IF SAME% THEN GOTO 3240 ";: INFUT SD 3210 3220 PRINT "NUMBER OF POINTS IN ";;P1\$;" GROUP? ";: INPUT N: 3230 3240 IF DEV% THEN 3260 3250 SD = SEM ***** SQR (N): RETURN 3260 SEM = SD / SQR (N): RETURN ****** 3999 REM Listing continued.

that a Pascal programmer must write. But once they are written, they are always available, and I like being able to tailor these things to my own preferences. It's a bit like using a manual gear shift rather than automatic transmission when driving.

In these programs, the greater execution speed of Pascal doesn't make much difference. It may take a second longer for the Basic program to calculate the p values, but that's not noticeable—everything happens a great deal faster than I can type in the numbers, anyway!

The most important difference is the greater control of program output and formatting provided by Pascal. The necessity in Applesoft of shifting between PR#1 and PR#0 when the results are being printed is cumbersome. It is also easier in Pascal to present the results in a satisfactory format. The data line up better with a more reasonable selection of the length of numbers. Presumably Basic systems that include PRINT USING could handle this better than Applesoft, but it's hard to beat the twosemicolon format (to specify total length and digits following the decimal) used to format real number output in Pascal.

Several authors have written that Basic is best for relatively short programs that will be used for short periods of time, while Pascal is better for more complex programs to be used (and changed) over extended periods. It seems to me that the TTEST programs are on the borderline here. The Basic version is sufficiently short and simple that it is not difficult to follow, and there are not enough similar variables for the two-significant-letter limitation on Applesoft names to cause problems. (On the other hand, it really is nice to have Pascal variable names that say exactly what they mean.) Boolean variables can be simulated easily in Applesoft, and these programs don't require sets, so some of the extra features of Pascal are not missed here.

Overall, the choice of language for an application like this seems to rest on the programmer's prior leaning. For myself, I'll take Pascal—most of the time.





Orders: 800-621-3744 (In CA 415-525-4901)

7027

7029

7030

7031

7035

7040

7041

7042

7043

REM

REM

REM

REM

REM

REM

REM

REM

REM

A\$

STRING VARIABLES

PROCESSED

SUBROUTINE

P1% - PROMPT SPECIFYING THE FIRST OR SECOND GROUP OF DATA IS BEING

- GENERAL VARIABLE USED TO RECEIVE ANSERS IN THE MAKE-CHOICE

Listing continued. 4000 REM PROCEDURE T_TEST 4001 REM ********************** 4010 REM 4019 REM THE FOLLOWING CONSTANTS ARE USED IN CALCULATION OF THE P VALUE 4019 REM THE FOLL 4020 A1 = 0.196054 4030 A2 = 0.115194 4040 A3 = 3.44E - 0 4050 A4 = 0.019527 4060 GDTD 4100 4070 REM EXIT SUBROUTINE 4080 T = 1:P = 1: RETURN 4090 REM CALCULATE 4100 DF = N1 + N2 - 2 4110 P = 1:Y = 1 GOTO 4230 4200 4210 S = DF:R = Y:Z = 1 / T2 4220 P = 1:Y = 14280 RETURN 4999 REM ************************************* PROCEDURE SHOW_RESULTS (ALSO PRINTS) 5000 REM 5001 REM 5010 REM 5020 5030 IF PT% THEN GOSUB 6000 HOME : VTAB 2 5035 FRINT HTAB 10: PRINT "SET #1";: HTAB 25: PRINT "SET #2": PRINT 5040 PRINT "SEM";: HTAB 12: PRINT M1;: HTAB 27: PRINT M2 PRINT "SD";: HTAB 12: PRINT S1;: HTAB 27: PRINT M2 PRINT "SEM";: HTAB 12: PRINT S1;: HTAB 27: PRINT S2 PRINT "SEM";: HTAB 12: PRINT E1;: HTAB 27: PRINT E2 PRINT " N";: HTAB 12: PRINT N1;: HTAB 27: PRINT N2 5050 5060 5070 5080 5090 PRINT PRINT "T = ";T;" WITH ";N1 + N2 - 2;" DEGREES OF FREEDOM." HTAB 14: PRINT "P = ";P 5100 5110 5120 5130 FRINT PRINT "THIS INDICATES A "; (100 - 100 * P);" % LIKLIHOOD" 5135 PRINT "THAT THE TWO POPULATIONS ARE DIFFERENT PRINT : PRINT "MOST STATISTICIANS ARE DIFFERENT PRINT : PRINT "MOST STATISTICIANS WOULD CONSIDER THIS" IF P > 0.05 THEN PRINT "NOT SIGNIFICANT." IF P < = 0.01 THEN PRINT "HIGHLY SIGNIFICANT." 5140 5150 = 0.01 THEN PRINT "HIGHLY SIGNIFICANT." = 0.05) AND (P > 0.01) THEN PRINT "SIG 5160 "SIGNIFICANT." IF (P < 5170 5190 PR# 0 5200 RETURN 5908 REM 6000 REM PRINTER TURN-ON, SINGLE SFACING SETTINGS FOR MY MX-80/APPLE INTERFACE; YOUR SYSTEM MAY TAKE DIFFERENT CODES 6001 REM 6002 6010 REM PR# 1: PRINT CHR\$ (4); CHR\$ (9); CHR\$ (75): RETURN 6020 REM 7000 REM 7001 REM VARIABLE CATALOG ***** 7002 REM >> INTEGERS (AND REALS TREATED AS INTEGERS - I DIDN'T BOTHER TYPING THE % ALL THE TIME) 7003 REM NUMBER OF COMPUTATIONS DONE; 7004 REM I.K.N - COUNTERS IN VARIOUS PARTS OF THE PROGRAM 7005 REM 7006 7007 REM >> INTEGERS USED AS BOOLEAN VARIABLES - TRUE IF EQUAL 1, FALSE IF 7008 REM EQUAL 0 PT% - RESULTS TO BE PRINTED OUT? 7009 REM MEANZ - DATA ENTERED AS MEANS? (OTHERWISE AS INDIVIDUAL POINTS) DEVX - STANDARD DEVIATIONS BEING ENTERED? IF NOT, STANDARD ERRORS WILL BE ENTERED. 7010 REM 7011 REM SAME% - SAME NUMBER OF POINTS IN BOTH GROUPS? 7012 REM REM 7013 7015 REM >> REAL NUMBER VARIABLES - I.E., WITH DECIMAL POINTS M1, M2 - MEANS OF GROUPS 1 AND 2 S1,S2 - STANDARD DEVIATIONS OF GROUPS 1 AND 2 E1,E2 - STANDARD ERRORS OF THE MEAN OF GROUPS 1 AND 2 N1, N2 - NUMBER OF POINTS AVERAGED IN GROUPS 1 AND 2 (STRICTLY SPEAVING THESE OF INTEGEDE) 7020 REM 7021 7022 REM REM 7023 REM 7024 REM (STRICTLY SPEAKING, THESE ARE INTEGERS) (STRICTLY SPEAKING, THESE ARE INTEGERS) M, SD, SEM, N - TEMPORARY VALUES FOR MEAN, ETC., USING IN CALCULATING THE RESULTS IN THE CALC_MEAN SUBROUTINE DI,SU - INTERMEDIATE VALUES FOR DIFFERENCE, SUM OF SQUARE 7025 REM 7026 REM D1,SQ - INTERMEDIATE VALUES FOR DIFFERENCE, SUM OF SQUARE THE PROVISIOAL MEAN PROCEDURE T - STUDENT'S T VALUE P - FROBABILITY THAT THE "NULL HYPOTHESIS" IS VALID DF - DEGREES OF FREEDOM (THIS IS ACTUALLY AN INTEGER) L, S,R,J,K,Y,T,TEMP, NUM,DENOM - TEMPORARY VALUES USED IN CALCULATING T AND P. THE GLOBAL NATURE OF SUCH VARIABLES IN BASIC CAN CAUSE SOME UNEXPECTED RESULTS IN OTHER PARTS OF THE PROGRAM. NOTE, FOR EXAMPLE, THE USE OF K TO COUNT THE NUMBER OF POINTS PRINTED IN LINES 2515-2545. S USING THE

SUPER COM-STAR T/F 15" PRINTER SALE \$37900

NOW YOU CAN BUY A TRACTOR-FRICTION 15" CARRIAGE PRINTER FOR AN INCREDIBLE \$379°°

	Stor COMSTAR 15"	EPSON* MX-100/Type III	OKIDATA* MICROLINE 83A
Warranty This refers to standard warranties. Coverage varies by manufacturer Complete information is available at your place of purchase.	180 day	90 day	90 day
Buffer	2.3 K	1 Line	1 Line
CPS	100	80	120
СРІ	10.12.17	10.17	10.17
Over 80 Type Fonts	Yes	No	No
Block Graphics	Yes	No	No
Special Character Sets Available	Yes	No	No
Roll Paper Holder Standard	Yes	No	No
Suggested Retail Price Prices shown are based on data from each manufacturer. Actual retail prices may vary	\$599.	\$749. [:]	\$899. /ł
Special Price	\$379.		

Now you can save big on the Com-Star 15" dot matrix printer from Protecto, while they last!

It's the $15\frac{1}{2}$ " carriage printer that combines the most advanced features with a price that's better than ever. And component by component, Com-Star 15" is so reliable, Protecto can warranty it for up to twice as long as its major competitors.

The popular Com-Star 15". A great printer at a truly great price. When you add it up, it figures to be a super sale.

• LOWEST PRICES • 15 DAY FREE TRIAL • 90 DAY FREE REPLACEMENT WARRANTY • BEST SERVICE IN U.S.A. • ONE DAY EXPRESS MAIL • FREE CATALOGS

Add \$17.50 for shipping, handling and insurance. Illinois residents please add 6% tax. Add \$35.00 for CANADA, PUERTO RICO, HAWAII orders. WE DO NOT EXPORT TO OTHER COUNTRIES.

Enclose Cashiers Check, Money Order or Personal Check. Allow 14 days for delivery, 2 to 7 days for phone orders, 1 day express mail! Canada orders must be in U.S. dollars. VISA — MASTER CARD — C.O.D.

PROTECTO ENTERPRIZES (WE LOVE OUR CUSTOMERS) BOX 550, BARRINGTON, ILLINOIS 60010 Phone 312/382-5244 to order

m-15



Circle 274 on Reader Service card.



9" Data Monitor

• 80 Columns × 24 lines

- Green text display
- East to read no eye strain
- Up front brightness control
- High resolution graphics
- Quick start no preheating
- Regulated power supply
- Attractive metal cabinet
- UL and FCC approved
- 15 Day Free Trial 90 Day Immediate Replacement Warranty
 - 9" Screen Green Text Display\$ 79.0012" Screen Green Text Display (anti-reflective screen)\$ 99.0012" Screen Amber Text Display (anti-reflective screen)\$ 119.0014" Screen Color Monitor (national brand)\$ 249.00

Display Monitors From Sanyo

With the need for computing power growing every day, Sanyo has stepped in to meet the demand with a whole new line of low cost, high quality data monitors. Designed for commercial and personal computer use. All models come with an array of features, including upfront brightness and contrast controls. The capacity 5×7 dot characters as the input is 24 lines of characters with up to 80 characters per line.

Equally important, all are built with Sanyo's commitment to technological excellence. In the world of Audio/Video, Sanyo is synonymous with reliability and performance. And Sanyo quality is reflected in our reputation. Unlike some suppliers, Sanyo designs, manufactures and tests virtually all the parts that go into our products, from cameras to stereos. That's an assurance not everybody can give you!



LOWEST PRICES • 15 DAY FREE TRIAL • 90 DAY FREE REPLACEMENT WARRANTY
 BEST SERVICE IN U.S.A. • ONE DAY EXPRESS MAIL • OVER 500 PROGRAMS • FREE CATALOGS

Add \$10.00 for shipping, handling and insurance. Illinois residents please add 6% tax. Add \$20.00 for CANADA, PUERTO RICO, HAWAII orders. WE DO NOT EXPORT TO OTHER COUNTRIES.

Enclose Cashiers Check, Money Order or Personal Check. Allow 14 days for delivery, 2 to 7 days for phone orders, 1 day express mail! Canada orders must be in U.S. dollars. Visa - MasterCard - C.O.D. PROTECTO ENTERPRIZES (WE LOVE OUR CUSTOMERS) BOX 550, BARRINGTON, ILLINOIS 60010 Phone 312/382-5244 to order

80 COLUMN PRINTER SALE-\$149.00*



*STX-80 COLUMN PRINTER-\$149.00

Prints full 80 columns. Super silent operation, 60 CPS, prints Hi-resolution graphics and block graphics, expanded character set. exceptionally clear characters, fantastic print quality, uses inexpensive thermal roll paper!

DELUXE COMSTAR T/F PRINTER-\$219.00

The Comstar T/F is an excellent addition to any micro-computer system. (Interfaces are available for Apple, VIC-20, Commodore-64, Pet, Atari 400 and 800, and Hewlett Packard). At only \$219 the Comstar gives you print quality and features found only on printers costing twice as much. Compare these features.

· BI-DIRECTIONAL PRINTING with a LOGIC SEEKING CARRIAGE CONTROL for higher through-put in actual text printing. 80 characters per second.

• PRINTING VERSATILITY: standard 96 ASCII character set plus block graphics and interna-tional scripts. An EPROM character generator includes up to 224 characters.

• INTERFACE FLEXIBILITY: Centronics is standard. Options include EIA RS232C, 20mA Current Loop.

 LONG LIFE PRINT HEAD: 100 million character life expectancy.

• THREE SELECTABLE LINE SPACINGS: 6, 8 or 12 lines per inch.

SUPER-10"

• THREE SELECTABLE CHARACTER PITCHES: • 10, 12 or 16.5 characters per inch. 132 columns maximum. Double-width font also is standard for each character pitch.

List your programs
 Print out data from modem services

PROGRAMMABLE LINE FEED: program-mable length from 1/144 to 255/144 inches.

• VERTICAL FORMAT CONTROL: programmable form length up to 127 lines, useful for short or over-sized preprinted forms.

FRICTION AND TRACTOR FEED: will accept single sheet paper.

• 224 TOTAL CHARACTERS

USES STANDARD SIZE PAPER

if you want more try ----

Premium Quality COMSTAR T/F SUPER-10X PRINTER-\$299.00 More Features Than RX-80

For \$299 you get all of the features of the Comstar T/F plus 10" carriage 120 cps, 9 x 9 dot matrix with double strike capability for 18 x 18 dot matrix. High resolution bit image (120 x 144 dot matrix), underlining, backspacing, left and right margin settings, true lower descenders, with super and subscripts, and prints standard, Italic, Block Graphics, special characters, plus 2K of user definable characters. For the ultimate in price performance the Comstar T/F Super 10" leads the pack!

Double Immediate Replacement Warranty

We have doubled the normal 90 day warranty to 180 days. Therefore if your printer fails within "180 days" from the date of purchase you simply send your printer to us via United Parcel Service, prepaid. We will IMMEDIATELY send you a replacement printer at no charge via United Parcel Service, prepaid. This warranty, once again, proves that WE LOVE OUR CUSTOMERS!

15 DAY FREE TRIAL

OTHER OPTIONS

Extra Ribbons	•				•	•	•	•	•	•	•	•	•			5.95
Roll Paper Holder																
Roll Paper																
5000 Labels																
1100 Sheets Fan F																

Add \$17.50 shipping, handling and insurance. Illinois residents please add 6% tax. Add \$40.00 for CANADA, PUERTO RICO, HAWAII, ALASKA orders. WE DO NOT EXPORT TO OTHER COUNTRIES. Enclose cashiers check, money order or personal check. Allow 14 days for delivery, 2 to 7 days for phone orders. 1 day express mail available!! Canada orders must be in U.S. dollars.

PROTECT ENTERPRIZES (WE LOVE OUR CUSTOMEF

BOX 550, BARRINGTON, ILLINOIS 60010 Phone 312/382-5244 to order

ABCDEFGHIJKLMNOPQRSTUVWXYZ ABCDEFGHIJKLMNOPORSTUVWXYZ 1234567890

GRAFSTAR (Apple interface card - "Like Grappler Plus") SALE \$69.00.

A Type Command for DOS

This modification, when slipped into an empty space in DOS, enables you to display text files by typing one command.

One deficiency of Apple DOS is the lack of a command to display text files on an output device such as the screen or a printer. CP/M has the TYPE command and Pascal has T(ransfer, but Apple DOS lacks this useful feature. Currently, the only way to view the contents of a text file is to write a program to read and display it.

Modifications to DOS have been published previously (for instance, *Call-A.P.P.L.E.*, June 1982). However, these efforts have produced some undesirable side effects, the most serious of which is sacrificing an existing DOS command to implement a new one. This is thought to be necessary since the table DOS uses to decode and execute commands are already full.

Another shortcoming of previously

- by William G. Wright

published methods is that they only work correctly for sequential files. With a little work and some false starts, I struck upon an idea for implementing a command that displays text files and preserves the current DOS commands, requires no additional memory (it occupies 32 unused bytes in the current DOS), and works for most random access files, as well as all sequential text files. The modification will work on both the Apple II Plus and Apple IIe.

TYPE is a Modification

The new command, called TYPE, is actually a modification of the existing VERIFY command, which confirms that a file is readable. It operates on any file type and, although the *DOS Manual* does not reveal the fact, it is

\$B5E1 ;Check last sector read BCDF-AD E1 B5 LDA ;If not first, skip ;Send C/R to output BCE2-10 03 BPI \$BCF7 20 8E FD JSR \$FD8E BCE4-;Call RWTS to read next sector ;If end-of-file, return BCE7-20 B6 B0 JSR \$B0B6 B0 12 BCS \$BCFE BCEA-AD F6 B5 29 7F :Load file type BCEC-LDA \$85F6 BCEF-#\$7F Disregard LOCK bit AND ;If not text file (type 00), return ;Zero Y-register as byte counter ;Get next character from input buffer BCF1-DO OB BNE \$BCFE TAY BCF3-A8 B1 42 F0 03 BCF4-LDA BEQ (\$42),Y JF null (00), skip ;If null (00), skip ;Call COUT to display it ;Increment byte counter ;If not back to zero, loop ;Return to VERIFY command handler BCF6-\$BCFB 20 ED FD BCF8-JSR **\$FDED** BCFB-C8 INY \$BCF4 BCFC-D0 F6 BNE BCFE-RTS 60

Listing 1. Type routine.

invoked by DOS after every SAVE and BSAVE command. This modification to VERIFY affects only text type files (which are never saved or bsaved) and thus preserves the use of VERIFY for other file types. Indeed, you can still verify text files; you just get to view them as you do so!

Some background information may be helpful here. DOS 3.3 is written in 6502 machine language and its modification requires more information than Apple divulges in the *DOS Manual*. Fortunately, there is an excellent book entitled *Beneath Apple DOS* by Don Worth and Pieter Lechner that provides the technical information necessary to implement the TYPE command.

The format of a text type file is relatively simple. A sequential text file consists of groups (records) of ASCII (displayable) characters separated by return characters. A random access text file may have embedded ASCII 00 (null) characters that must be skipped when displaying the file.

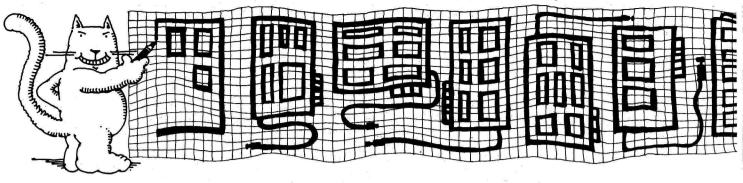
VERIFY Command Steps

Getting down to specifics, the VERIFY command performs the following steps:

1. Opens the specified file. If the file is not there, displays FILE NOT FOUND and exits.

Address correspondence to William G. Wright, 4591 Jamboree, Oceanside, CA 92056.

Circle 215 on Reader Service card.



INTRODUCING WILDCARD PLUS. THE COPYCARD THAT'S MORE THAN A COPYCAT.

Manufacturers protect their software. WILDCARD PLUS protects yours.

You have invested a lot of money in software for your Apple[®] Wildcard Plus makes sure that this investment is protected by making invaluable archival copies.

Rather than copying disks track by track, Wildcard Plus copies your total load programs right from the computer's memory. This creates an accurate and undetectable copy of the original program.

Now you can back up twice as much in half the time. Because Wildcard Plus doesn't stop at 48K or even 64K, but copies all the way up to 128K on an Apple[®] IIe. And does it in less than 30 seconds.

In addition, back ups can be quickly booted with or without Wildcard Plus and without messy packing or complicated parameter settings.

No other card is faster, easier to use, or more powerful.

WILDCARD PLUS

unlocks the potential of your Apple.

Wildcard Plus offers a unique system that combines ROM and RAM. ROM allows for fast, easy copies using a simple menu driven system. The RAM permits utility modules to be loaded onto the card. This extends Wildcard's function far beyond that of a mere copycard.

WILDCARD PLUS. A name that speaks for itself.

Wildcard is the name that stands for uncompromising quality. Which is not surprising when you consider that Wildcard is the runaway leader in the field.

Others compare themselves to the Wildcard, some even copy us. But other copycards can't match the Wildcard's capabilities and reputation.

When you're looking for a copycard you can rely on, look to Wildcard and Wildcard Plus. They are the back up cards that stack the deck in your favor.

Wildcard Plus is available for \$189.95. Wildcard for \$139.95. Order by phone, (212) 355-2860 or complete the coupon below and send your check, money order, Visa or Mastercard No. to East Side Software Co., 344 E. 63 Street, Suite 14-A, New York City 10021. Dealer inquiries welcome.

Please send Include \$4.00 for		D(S), \$139.95 ea ling. Outside co	
Check enclose	ed 🗆 Visa 🗆 Ma	ster card	
Card No.		Expires	
Name on Card	7	3.4	
Name	5-1		2 R L
Address (UPS de	livery)		
City	State	Zip	Phone
East Side Softv 344 E. 63 Stree New York, NY	et, Suite 14-A	V	VILDCARD IIIIIPLUS

IMPORTANT NOTICE: The WILDCARD is offered for the purpose of enabling you to make archival copies only. Under the Copyright Law you, as the owner of a copy of a computer program, are entitled to make a new copy for archival purposes only and the WILDCARD will enable you to do so. The WILDCARD is offered for no other purpose and you are not permitted to utilize it for any other use, other than specified. Software is not copy protected. System requirements: Apple II, II Plus or Apple IIe and DOS 3.3. Franklin Ace also supported.

Wildcard and Wildcard Plus are trademarks of East Side Software Co.

BA69-	AD	E1	B5	LDA	\$B5E1	;Check last sector read
BA6C-	10	08		BPL	\$BA76	;If not first, skip
BA6E-	A9	16		LDA	#\$16	;Init line count
BA70-	8D	9D	B3	STA	\$B39D	;Store it
BA73-	20	8E	FD	JSR	\$FD8E	;Send C/R to output
BA76-	20	B6	BO	JSR	\$B0B6	Call RWTS to read next sector
BA79-	B0	12		BCS	\$BA8D	;If end-of-file, return
BA7B-	AD	F6	85	LDA	\$B5F6	Load file type
BA7E-	29	7F		AND	#\$7F	Disregard LOCK bit
BA80-	DO	0B		BNE	\$BA8D	;If not text file (type 00), return
BA82-	A8			TAY		Zero Y-register as byte counter
BA83-	B1	42		LDA	(\$42),Y	;Get next character from input buffer
BA85-	F0	03		BEQ	\$BA8A	If null (00), skip
BA87-	20	E0	BC	JSR	\$BCE0	Call Part 2 to check line count
BA8A-	C 8			INY		Increment byte counter
BA8B-	DO	F6		BNE	\$BA83	; If not back to zero, loop
BA8D-	60			RTS		Return to VERIFY command handler

Listing 2. Alternative modification (Part 1).

2. Reads one data sector (256 bytes) into memory via a call to Read/Write Track/ Sector (RWTS), the portion of DOS that accesses the disk. If RWTS gets an input/output error while reading, it displays I/O ERROR and exits DOS.

3. If step 2 is successful, increments the sector count and repeats step 2. Otherwise, RWTS has returned an end-of-file indication and VERIFY exits DOS.

TYPE Implementation

Implementation of the TYPE command involves adding four steps between steps 2 and 3, as follows: 2a. If this is the first sector read, send a return character to the output device to drop down from the command line, since DOS does not display the return typed at the end of a command.

2b. If RWTS indicated end-of-file, go to step 3.

2c. If the file type is not text (as identified by a byte in the file's directory entry), go to step 3.

2d. Pass the data sector to the output device one character at a time. This is accomplished through repeated calls to the monitor's character output (COUT) routine until the entire sector has been displayed. ASCII 00 (null) characters are not sent to the output device since they are merely fillers in a random access file.

The machine language routine to implement the four additional steps requires only 32 bytes. Thanks again to Beneath Apple DOS, I found an unused area in DOS that was 32 bytes long. After patching in the routine, the only other required modification was a patch to the VERIFY command handler to call my routine instead of RWTS. My routine then does the required RWTS call. A nice, but not necessary, modification changes the name of the VERIFY command to TYPE, or to any other name with six characters or less. This does not affect the SAVE or BSAVE commands that do not call VERIFY by name, but will affect any Basic programs that call VERIFY internally.

Circle 228 on Reader Service card.

PIRACY PRUF

PIRACY PRUF stops all copy programs now available. It protects every single copy of a program differently. **PIRACY PRUF** randomly generates **BILLIONS** of unique protection schemes. This is the only way to guard against copy parameters. Other protection systems merely make identical copies. For example, disks protected by **Lock-It-Up**[™] Double-Gold Software, a program which claims to make disks "uncopyable", can easily be copied using the same nibble copy parameter used to copy an unprotected disk. Should you use this system or any system which makes identical copies, parameters can be published to copy your program.

Lock-It-Up[™] users: switch to a system which keeps up with current developments. For a limited time only, get a \$100.00 credit towards purchase of **PIRACY PRUF**. Call or write for more information and a comparison.

PIRACY PRUF detects the use of all hardware boards by two independent methods.

- Add a disk checking routine to your programs—Broken programs
- will not run-detects hardware boards.Add a language card checking routine to detect the use of
- hardware boards-detects breaking attempts
- Encrypt basic programs and convert them to unlistable binary files which are BRUN. These files will only decode and run themselves on a protected disk.
- Use a faster DOS to decrease disk access time by as much as 50%



DEFEAT ALL HARDWARE BOARDS STOP ALL NIBBLE COPIERS

- Erase memory and reboot if program execution stops
- Erase memory and reboot on Reset
- Store Catalog on track 35 (a track not normally used)
- Change DOS commands and error messages
- Clear keyboard to make programs unstoppable which begin
 with Onerr statements.
- Read and Write between normal and protected disks from
- within your program
- Scan source disk's VTOC for maximum speed
- Personalize disk with name or serial number of purchaser
- Stop keyboard entry of DOS commands
- Edit DOS commands and error messages
- Autorun Applesoft Programs
- Define hello type (Exec, Binary, Basic)
- Require the Autostart Rom
- Support up to 14 drives

PIRACY PRUF leaves all sectors usable, and supports the DOS INIT command to allow your program to create protected data disks for data expansion.

PIRACY PRUF provides you with easy to use, state of the art protection, a back-up copy and a complete manual. We thoroughly support our users. PIRACY PRUF requires 48K, Applesoft, and two DOS 3.3 drives. Protected disks require 48K Apple II w/DOS 3.3 or Apple III in emulation mode, Fully Apple IIe compatible.

The price is \$250. A PASCAL version is also available. N.Y.S. residents add sales tax. Send check or money order or for C.O.D. Call collect at 914-576-6738.



Modifications Needed

The following instructions allow you to make the necessary DOS modifications to implement the TYPE command. The addresses provided are for DOS 3.3 on a 48K Apple. If you have less than 48K, you will have to adjust the addresses for your machine (stepby-step instructions are provided in Appendix A).

1. Boot the system with a DOS 3.3 disk.

2. Enter the monitor and change the instruction at \$AD1B from ISR \$B0B6 (20 B6 B0) to ISR \$BCDF (20 DF BC). This change replaces the call to RWTS with a call to the TYPE routine which is added next.

3. Insert the code shown in Listing 1 starting at \$BCDF. This is the actual TYPE routine.

4. (optional) Change locations \$A902 to \$A907 from 56 45 52 49 46 D9 (VERIFY) to 54

1.5		ц		-	<i>2</i>	
BCE0-	C9	8D		CMP	#\$8D	;Is char a return?
BCE2-	F0	03		BEQ	\$BCE7	;Yes, check line count
BCE4-	4C	ED	FD	JMP	\$FDED	;No, output char and return
BCE7-	98			TYA		
BCE8-	48			PHA		Save Y-register
BCE9-	20	2F	AE	JSR	\$AE2F	;Call CATALOG end-of-page routine
BCEC-	68			PLA		
BCED-	A8			TAY		Restore Y-register
BCEE-	60			RTS		;Return
				Listing 3.	Alternativ	e modification (Part 2).
						5 ()


59 50 C5 00 00 (TYPE). This changes the name of the VERIFY command to TYPE. If you choose your own name, enter the ASCII representation at this address, setting the high bit of the last character.

Changes Saved

The changes just described will be in effect until DOS is rebooted, since they are patches to the image of DOS in memory. One method of implementing the TYPE command would be to translate the patches to POKE instructions and include them in your Hello program. This method has the advantage of not permanently modifying DOS, but does increase the size and complexity of your Hello program.

If you prefer to save the changes permanently as a part of DOS, I suggest you try the new command first on a text file. Having verified that it works, the modification can be made permanent using one of the following methods:

Circle 204 on Reader Service card



ET YOUR APPLE SEE THE WORLI

The DS-65 Digisector® opens up a whole new world for your Apple II. Your computer can now be a part of the action, taking pictures to amuse your friends, watching your house while you're away, taking computer portraits ... the applications abound! The DS-65 is a random access video digitizer. It converts a TV camera's output into digital information your computer can process. The DS-65 features:

 High Resolution — a 256 × 256 picture element scan Precision — 64 levels of grey scale

 Versatility — Accepts either NTSC or industrial video input Economy — A professional tool priced for the hobbyist

The DS-65 is an intelligent peripheral card with on-board software in 2708 EPROM. Check these software features:

- Full screen scans directly to Apple Hi-Res screen
- Easy random access digitizing by Basic programs
- Line-scan digitizing for reading charts or tracking objects
- · Utility functions for clearing and copying the Hi-Res screen



HI-RES PICTURE USING THE DS-65 AND PICTURE SCANNER SOFTWARE

Use the DS-65 for precision security systems; computer portraiture; robotics; fast to slow scan conversion; moving target indicators; reading UPC codes, musical scores and paper tape and more! GIVE YOUR APPLE THE GIFT OF SIGHT! DS-65 Price: \$349.95 / FSI Camera Price: \$299.00 / Combination Price: \$599.00

ADDITIONAL SOFTWARE FOR THE DS-65

-Picture Scanner: An applications tool for processing video images for display on the Hi-Res screen. A variety of dithering algorithms are provided, for compressing the digitized image into the Hi-Res screen and simulating grey scales. Price: \$39.95

-Superscan: Enables you to enhance the DS-65's Hi-Res pictures with colors! Choose from 21 different colors and assign them to grey scale values, modify pictures, zoom, enhance contrast, etc. Includes print routines for Anadex 9500 or 9501; Epson MX-80GFT and MX-100; and IDS 460 Paper Tiger*. Written for The Micro Works by Magna Soft. Price: \$79.95

P.O. BOX 1110 DEL MAR, CA 92014

*Paper Tiger is a trademark of Integral Data Systems, Inc.

California Residents add 6% Tax MasterCharge/Visa Accepted

619-942-2400

Appendix A Step-by-Step DOS Modification Instructions

1. With the patched DOS loaded, use the INIT command, as described in the DOS Manual, to create a new slave disk. Make sure you use a blank or unwanted disk, since this destroys all the information previously stored on the disk.

2. Using a disk zap program, you can apply the above changes directly to the DOS image on the first three tracks of a DOS disk. This method requires a thorough knowledge of the zap procedure and great care must be taken to ensure that the changes are applied at the correct locations.

The advantage of this method is that you can change DOS on an existing disk without losing existing files. *Beneath Apple DOS* provides both a disk zap program and the information necessary to compute the exact locations on the disk for the required patches.

3. Another method that allows you to modify DOS on a master disk without losing existing files involves the use of the Master Create program supplied on the DOS 3.3 System Master disk.

Warning: If you apply the above changes to a master disk, the resulting DOS is no longer relocatable since the changes use absolute addresses computed for a 48K Apple! This is no problem unless you try to boot your modified DOS on a 36K or smaller machine.

With this warning in mind, you can BLOAD MASTER CREATE and enter the monitor with a CALL-151. Store a \$00 at location \$810 (810:00) and execute Master Create with 800G. When the program stops, check the value of the displayed P-register. If it is even (probably 32), then DOS was loaded successfully. If not, the disk is probably a slave disk rather than a master. If the load was successful, you can apply the changes to the DOS image loaded by Master Create. Instead of the addresses given in steps 2 to 4 above, make the modifications at \$2E1B instead of \$AD1B, \$1669 instead of \$BA69 and \$2A02 instead of \$A902. The patches themselves are identical.

After making the patches, restart Master Create at \$82D (82DG). You can write the modified DOS to as many disks as desired at this point. In the future, you can run Master Create from a modified disk with no changes By performing the following steps and checking the data typed *before* hitting the return key, the inexperienced programmer can make the modifications required to implement the TYPE command. For the beginner, I recommend the use of pokes or the INIT command to make the changes permanent. Remember not to reboot before making the changes permanent if you want to save them.

Step 1. Boot the system with a DOS 3.3 disk. Step 2. Type CAL-151(return). You should get the * prompt indicating that you are now in the monitor.

Step 3. Type AD1B.AD1D(return). You should see AD1B- 20 B6 B0.

Step 4. Type AD1C:DF BC(return). You should get the * back.

Step 5. Type AD1B.AD1D(return). You should see AD1B- 20 DF BC.

Step 6. Checking your input carefully before hitting return, type in each of the following lines:

BCDF:AD E1 B5 10 03 20 8E FD 20

B6(return)

BCE9:B0 B0 12 AD F6 B5 29 7F D0 0B(return)

BCF3:A8 B1 42 F0 03 20 ED FD C8 D0(return)

BCFD:F6 60(return)

Step 7. Type BCDFL(return). You should see a listing like Listing 1, without the English comments. If there are any differences, return to step 6 and retype the line that does not agree.

Step 8. (optional) Perform this step only if you want to change the name of the VERIFY command to TYPE.

a. Type A902.A907(return). You should see A902-56 45 52 49 46 D9.

b. Type A902:54 59 50 C5 00 00(return). c. Type A902.A907(return). You should see A902- 54 59 50 C5 00 00.

Step 9. Type control-C(return) to exit the monitor.

Appendix B Alternative Modifications To Add a Pause

The alternative modifications described below make the displayed output pause at the end of each screenful. To resume listing, press any key. Apple IIe owners should not use this alternative.

In step 2 of the modification procedure described in this article, change the instruction at \$AD1B from JSR \$B0B6 (20 B6 B0) to JSR \$BA69 (20 69 BA). In step 3, instead of inserting the code in Listing 1 at \$BCDF, insert the code in Listing 2 at \$BA69 and the code in Listing 3 at \$BCE0. The other steps are the same as described. needed to write the modified DOS to additional disks.

TYPE Command Use

To display a text file on the screen or verify a non-text file, assuming you've changed the command name to TYPE, enter the following command:

TYPE f [,Ss] [,Dd] [,Vv]

(Example: TYPE APPLE PROMS, D2)

where f is a required filename and s, d and v are optional slot, drive and volume numbers, respectively. If file f is of type text, you should then see the contents displayed on the screen. If the file is over one screen in length, the Stop-List feature (control-S) stops the listing. Another control-S continues the listing. If file f is a non-text file and is read successfully, you should get the prompt character for the Basic you are using. To send the output to the printer, issue the PR#1 command prior to the TYPE command.

I have included alternative changes in Appendix B which make the output pause at the end of each screenful of data as the CATALOG command does. The modifications described there replace those made in steps 2 and 3 of the above procedure. I did not implement this feature initially, since many of my file dumps are to the printer and I hate having to sit at the keyboard and type characters every 22 lines to get the file printed. I have provided this version for those who may want the pause feature. Apple IIe owners should not use this alternative since their DOS uses the area at \$BA69.

In conclusion, through maximum use of existing DOS commands and routines, a new and useful command was added to DOS with no loss of current capability. The only problem with the new command occurs when displaying certain random access text files. The VERIFY command handler quits reading the file when the first zero Track/Sector List entry is encountered. Since some random access files do not have contiguous Track/Sector List entries, this may cause an incomplete dump. This differs from the previously mentioned occurrence of null (00) bytes within a data sector. The latter more common characteristic of random access files is handled correctly.

ASSEMBLY LINES: THE BOOK

This book is one of the best ways for anyone interested in learning machine language to get started. The book is a collection of the first 18 articles by Roger Wagner first published in the Assembly Lines" column of Softalk magazine. Also included are many charts and tables not published in the monthly column. In addition to teaching you the beginning points of machine language programming, the book covers disk access, sound generation, screen techniques and morel \$19.95

FREE

Southwestern Data Systems programs Many come with a different sample issue of "SOFT-DISK", a disk-based magazine with lots of nifty programs.

LIFE IS LIKE

MERLIN The Assembler of Choice of many leading software companiesi

MERLIN is an extremely powerful 6502 macro assembler with complete 80 column support (with an optional soft-70 display if you don't have a card). MERLIN is easy to use for the beginner, yet powerful enough for the professional. As our #1 selling utility, MERLIN is nationally recognized as the best assembler available for the Apple! Features include macros, assembly to disk, use of linked source files, and word processor features like search and replace. Best of all, MERLIN is completely co-resident with a 16K RAM card so as to be always available, even while you're testing the created programs! MERLIN also supports the new 65C02 microprocessor and is hard disk compatible. MERLIN is also available for the Commodore 64.

FREE! The Apple MERLIN assembler also includes a complete, assemblable source listing of Applesoft BASICI

MUNCH-A-BUG

This special utility is used by machine language programmers to actually watch the Apple computer running a machine language program. Not only is it very instructional to trace through programs in this way, MUNCH-A-BUG is an invaluable tool for finding bugs in machine language programs which would otherwise be difficult to fix. FREE SOFT-DISK \$30 05

SPECIAL!

GET ALL THREE PRODUCTS AT A SUPER DISCOUNT BY GETTING THE "MERLIN COMBO' (REGULAR \$124.95)

IT'S IMPORTANT TO OWN THE RIGHT UTILITIES!

THE ROUTINE MACHINE

Better than Compilersi Better than Program Generators Better than Modified BASICSI That's right THE ROUTINE MACHINE is the newest programming breakthrough from Southwestern Data Systems that allows even the beginning program-mer to put professional, high-speed and compact machine language routines into any Applesoft program.

THE POLITINE MACHINE IS BETTER than compilers because your program gets SMALLER with Routine Machine, NOT LARGER like all compilers. In addition, the machine code is not just shortcut BASIC, it's professionally-written and optimized for FAST execution and minimum memory use!

THE ROUTINE MACHINE IS BETTER than program generators because you can create many different types of programs using the Routine Machine approach, from educational software to scientific applications, not just different variations on the same database. In addition, the code added is a single machine language routine, not many redundant blocks of inefficient BASIC like most program generators.

THE ROUTINE MACHINE IS BETTER than modified BASICs or other sets of limited routines that load onto a language card or into a block of memory somewhere. Because a RAM card is not needed, you can use a relocated DOS for maximum memory capacity. Because you choose just the routines you want, you keep memory use to a minimum. Because the library of routines is unlimited, you can also continue to add routines from magazines or your own special routines with no concerns at all for memory conflicts. The Routine Machine can also be used in any Apple II, II+, or IIe with or without RAM cards. Programs that use the Routine Machine can also be sold commercially (many are already!).

(includes 31 routines and a complete disk of demosi)

THE ROUTINE MACHINE LIBRARY

- nuescer

FOUR GREAT LIBRARY DISKS are already available for the Routine Machinel Depending on the particular type of program you are writing or altering, you can choose the Routine Machine Library disk that's right for you

ARBAY: If your program uses Applesoft arrays then this package is a must! You can speed up sorting and searching, even read and write entire arrays in a single program statement. Imagine being able to delete an array when it is no longer needed, or re-dimension it with no loss of data. If you've ever had a program stop for minutes at a time for no apparent reason, this package can cure that problem tool

CHART: For programs that graph or plot data, this package will let you do in a single statement what would otherwise take an entire subroutine in BASIC.

Automatically sets up screen plotting according to your own custom scaling, complete with clipping, optional logarithmic scaling and more! There are even routines to automatically split your program around the Hi-Res pages and to convert 3D data to 2D projected displays with control over rotation, perspective, etc.! FREE SOFT-DISK

ASCREEN: An entire collection of text screen management routines. Includes INPUT USING, CURSOR MOUSE CONTROL, 4-WAY SCROLLING, SCREEN DUMPS and morel Also includes the SCREEN GENERATOR, a special utility to design text screens with a minimum of effort. The completed screen is entirely executed in one ampersand (&) statement, whether input or output!

LER I: A collection of assorted routines that are useful in a wide variety of programs. Of particular interest are the disk access routines that allow you

to read an entire catalog into an Applesoft array, read/write any sector, set slot, drive and volume without doing a CATALOG, and directly after the disk bit map of available sectors. In addition there are many other routines like IF-THEN-ELSE, string manipulation aids like FILL and OVERLAY, APPLESOFT SPEED-UP, and more!

Print High Resolution graphics

screens on virtually any printer, even screens from commercial software

like arcade games and plotting programs. The PRINTOGRAPHER

makes all this easy with simple menu-

driven options that cover regular and

reverse printing, custom cropping of

the picture, variable magnifications,

addition of text to screen images

using special fonts and more! You

can even put The Printographer

graphics printer drivers in your own

programs so you'll be able to print any picture immediately without

having to save the picture to disk

first. The Printographer even supports

many COLOR printers!

\$49.95

£

RAPH

Ŏ

PRINT

ш

T


OUR GUARANTEE: IF YOU'RE NOT SATISFIED WITH ANY SOUTHWESTERN DATA SYSTEMS PRODUCT, SIMPLY RETURN THE PRODUCT IN GOOD CONDITION WITHIN 30 DAYS FOR A COMPLETE REFUNDI

PLEASE ADD \$3.00 FOR SHIPPING. (CALIFORNIA RESIDENTS ADD 6% SALES TAX.)

SEE YOUR LOCAL DEALER FOR DETAILS OR CON-TACT US DIRECTLY FOR MORE INFORMATION.

10761 Woodside Avenue • Suite E • P.O. Box 582-I • Santee, California 92071 • Telephone: 619/562-3221

NOW, AN APPLE WORD PROCESSOR THAT DOESN'T JUST TALK TO ITSELF...



Write Away is the fastest, most versatile Apple word processor available today. Whether you are a novice or advanced professional you'll appreciate Write Away's speed, ease of use and powerful features. Written specifically for the Apple I/e, Write Away will also run faster than any other word processor on 48-64K Apple II+ and Apple compatable systems.*

Write Away is easy to learn and use. The manual is tabbed and organized by functions with three written and two screen tutorials. Command reference sections include carefully explained examples, a handy reference card, a help screen, and a complete index. You'll use single keystrokes for inserting, deleting, searching, cursor movements and other commands. Write Away uses standard Apple DOS text files for easy interfacing. The Write Away system includes a mail/merge function and special utilities for creating a mailing list from popular data bases. Write Away automatically uses all popular II + and I/e 80-column boards and will work with any printer.

> Write Away . . . Awarded the seal of approval by the Professional Software Programmers Association.

> > WRITE AWAY



RITE AWAY Midwest Software Associates CALL TOLL FREE 1-800-835-2246/EXT. 467 1-800-362-2421/EXt. 467 P.O. BOX 301 Apple and Apple Jle are registered trademarks of Ap-ple and Apple Jle are registered trademarks of Ap-ple Computer. Inc. Frankin Computer Cor-registered trademarks of the Frankin Computer Cor-portion Basis (No is a registered trademark of Basis, portion Basis (No is a registered trademark of Basis, portion Basis (No is a registered trademark of Basis, portion Basis (No is a registered trademark of Basis, portion Basis (No is a registered trademark of Basis, portion Basis (No is a registered trademark of Basis, portion Basis (No is a registered trademark of Basis, portion Basis (No is a registered trademark of Basis, portion Basis (No is a registered trademark of Basis) portion Basis

Circle 50 on Reader Service card.

Write Away supports 80-column + Videx Videoterm + Videx Ultraterm +ALS Smarterm and Smarterm II + Wesper Microsystems Wizard 80 + Bit 3 Full-View 80 + M & R Sup 'R Term •STB STB-80 •Vista Vision 80 •Apple Ile Both 80-column boards •Saturn Systems Neptune 64K 80-column •Quadram 80-column 64K Ram Card •Microtek MAG-80 80-column Video •Microtek MAG-me 80-column 64K Card •Plus all other 80-column boards for the Apple Ile

WRITE AWAY TALKS TO YOUR POPULAR PROGRAMS...

PFS

Write Away talks to your PFS files: Write Away comes with a coupon entitling PFS owners to a FREE PFS conversion utility to generate Write Away-compatible text files from PFS data files. Now PFS data can be edited, manipulated, printed and transmitted...all by Write Away.

TERMINAL

Write Away talks to the Source, CompuServe, Dow Jones, Dialog and other easily accessible services: TERMINAL, a complete communications program is integrated into the Write Away system. Auto Answer, Auto Dial, Auto Logon, Delayed Transmission, Capture and Transmit are but a few of Terminal's many features.

DB MASTER

Write Away talks to your DB Master files: Write Away includes a DIF FILE CONVERTER which enables the user to generate Write Away-compatible text files from DB Master DIF files. At last you can generate a useable mailing list from your DB Master data.

VIDEX ULTRATERM Write Away talks to your Ultraterm

Write Away taiks to your Ultraterm board: Now you can create that extra-wide document and see the whole thing. Write Away plus Ultraterm — the accountant's dream. And Ultraterm's interlaced displays give your documents real class on the screen.

VISICALC

Write Away talks to your VisiCalc files: Write Away's DIF FILE CON-VERTER allows you to access that valuable VisiCalc data and manipulate it with ease. You can also inspect your VisiCalc text files and list the contents of all "cells" without a separate utility.

NETWORK/ HARD DISK

Write Away talks to everyone on your local area network (LAN) from your hard disk: A special version of Write Away is available to schools and other institutional users with Local Area Networks. And you can mount Write Away on your hard disk. Write Away plus your hard disk...the fastest is now faster.

PLUS...Write Away interfaces with any DOS text file including random access files.

	WRITE AWAY	PIE WRITER	WORD STAR	ZARDAX	SCREEN- WRITER	SUPER- TEXT	WORD HANDLER	APPLE- WRITER
Single Keystroke Movement	-	т. Т					a	
Single Keystroke Deletion	-							
Search and Replace	~							
• Single	-							
• Selection	-						u .	
• Giobal	-							
User-Definable Macro Commands	-							
"Soft" Hyphens	-							
"Widow Line" Avoidance	~						- B	
"Help" Screen	-					are		
Headers & Footers						E	dir.	1
(right/center/left)	-			a a a a a	53		01 5010	1
Automatic Adjustable Word Wrap	-			ALST M	A\$	61 00	ier or soft Ne o s30.00 ned only with olid only with olid only with Directors not s30.00 discor-	
Solid Underlining	1			T.N.	C. O.F.	d conice	Ned OIL	
Word Underlining	1		in a	15 .		Nonorice.		/_`
Boldface	-		2		to to AW	atolit P		1
Superscript	-	1 MIX	AU -	coup	ler NT5.00	ni.	210	order one
Print to Disk	~	1		e this of the	neinform	inte	chose	unt Plus
Form Letter & Mailing List Merging	~			OFCOUNTOWIN	Nome	50	your purdiscu	
Logical Operators & Conditional Text	~		i,	te this coupe the this coupe of estore of the discount of the the followin Customer Customer	·//	1 onv	in sign	
Full Terminal Communications	~		1	the customes	1	his coupling		
40 or 80 Columns	~			ACIN	phone phone edlars: Submit edlars: Submit edlar	on count	In your purchase	
Supports ALL Printers	-			1010	Olers I recent			
Supports ALL Interface Cards	-				Voumol	a a a a a a		

PFS is a Trademark of Software Publishing Corp., Ultraterm is a Trademark of Videx, Inc., VisiCalc is a Trademark of VisiCorp, DB Master is a Trademark of Stoneware, Inc.

Interactions - A Child's World

Count on this program to capture your child's imagination—and help with his or her numbers, too.

by Douglas and Laura Werner

Firefly Frolic

Do you remember those hot summer nights when you and your friends counted fireflies or caught them in jars? Remembering what fun it was and wanting to help my five-year-old daughter, Laura, with school difficulties, prompted me to write Fireflies. Now your kids can enjoy this sport anytime with an Apple, and learn something in the process.

The idea for Fireflies came from Laura. I was looking for an idea for a game program and asked my kids for help. Laura suggested catching insects in a net. When her counting and number recognition problems began, I changed her idea to counting insects rather than catching insects.

Fireflies is written in Applesoft Basic and runs on an Apple II Plus or an Apple II with Applesoft Basic. The program needs approximately 11K to run. A small routine for sound generation is poked into locations \$0302 to \$0319 by the program. After keying in the program, type SAVE FIREFLIES to write it to disk.

The Fireflies program uses lo-res

Address correspondence to Douglas Werner, 20 Seymour St., Torrington, CT 06790. graphics to draw a jar on the screen. From one to twelve fireflies are displayed above the jar. Originally, I displayed eleven fireflies, but a teacher suggested the twelve, since there are twelve numbers on the clock dial. This teaches kids how to count and recognize the numbers they will use first.

Playing Fireflies

Fireflies gives four- to seven-yearolds practice in counting and number recognition. It also boosts preschoolers' abilities in these areas.

When Fireflies starts, you are asked if you would like instructions. Answering Y(es) prints the instructions. A N(o) answer skips the instructions.

Next, you are asked if you want noisy or quiet fireflies. Selecting noisy fireflies by pressing any key except return is easier for a child to use. An adult override feature (the return key) muzzles those noisy little insects.

The program then calls the lo-res graphics mode. A blue jar is drawn in the center of the screen. From one to twelve yellow fireflies appear above the jar. You count the fireflies and enter the number from the keyboard. The number then appears next to the jar in a 3×5 lo-res matrix.

The entered number is checked by the Apple for correctness. A correct answer produces a rising tone through the Apple speaker and light is added to the jar.

A wrong answer results in the message GUESS AGAIN and a speaker beep. You are given another try to answer correctly. Another wrong answer produces a falling tone and light is removed from the jar. If correct, the answer is printed at the bottom of the screen and a new problem is presented.

After fifteen counting sessions, thejar is full. The Apple then displays YOU WIN in lo-res graphics and plays the opening bars of "The Sun Will Come Out Tomorrow" from the play/movie "Annie."

Pressing the letter Q quits the program from any screen. You can program any letter you wish if Q doesn't meet your needs.

REM 10 REM 15 *************** 20 25 30 35 40 REM FIREFLIES REM REM BY REM 45 REM * DOUGLAS R.WERNER * 50 REM 20 SEYMOUR ST. TORRINGTON, CT 55 * REM 60 REM 65 REM 06790 70 75 80 REM *COPYRIGHT 03/12/82* REM REM ****************** 85 REM 90 95 100 REM REM TEXT : HOME : VTAB 5: PRINT TAB(16)"FIREFLIES": FOR DLY = 1 TO 500: NEXT : VTAB 8: PRINT TAB(11)"BY DOUGLAS R. WERNER": FO DLY = 1 TO 500: NEXT : VTAB 1 1: PRINT TAB(12)"COPYRIGHT (C) 1982": FOR DLY = 1 TO 500 . FOR : NEXT VTAB 17: PRINT "DO YOU WANT I 110 NSTRUCTIONS (Y/N) "; GET AN\$: IF AN\$ = "Y" THEN GOSUB 1890: GOTO 150 120 130 IF AN\$ = "i : GOTO 150 "N" THEN GOSUB 2020 140 GOTO 120 150 HOME HOME DIM X(20),Y(20) POKE - 16368,0 FOR EL = 1 TO 20: READ X(EL): NEXT EL 160 170 180 = 1 TO 20: READ Y(EL): FOR EL = NEXT EL 190 FOR AD = 770 TO 793: READ DT: 200 POKE AD, DT: NEXT COLOR= 22: VLIN 19,34 AT 14: HLIN 14,25 AT 34: VLIN 19,34 AT 25 210 220 230 FLIES = INT (13 * RND (1)) IF FLIES = 0 THEN FLIES = 1 FLIES\$ = STR\$ (FLIES) 240 250 VTAB 22: PRINT 260 COLOR= 13: GOSUB 320 GOSUB 550 270 280 COLOR= 0: GOSUB 800 300 GOSUB 550 GOTO 270 310 00 FLIES GOTO 520,510,500,490 ,480,470,460,450,440,430,420, 410,400,390,380,370,360,350,3 320 Ho, 300 PLOT X(20), X(20) PLOT X(19), Y(19) PLOT X(18), Y(18) PLOT X(17), X(17) PLOT X(17), X(17) PLOT X(15), Y(15) PLOT X(15), Y(15) PLOT X(12), Y(14) PLOT X(11), X(11) PLOT X(10), Y(10) PLOT X(8), Y(12) PLOT X(8), Y(12) PLOT X(8), Y(12) PLOT X(6), Y(6) PLOT X(5), Y(5) PLOT X(4), Y(4) PLOT X(3), Y(3) 40.330 330 340 350 360 370 380 390 400 410 420 430 440 450 460 470 480 490 PLOT X(3),Y(3) PLOT X(2),Y(2) PLOT X(2),Y(2) PLOT X(1),Y(1) FOR X = 1 TO 30: NEXT X 500 510 520 530 540 RETURN TF NXTKEY = 1 THEN GOTO 66 K1 = PEEK (- 16384): POKE 16368,0 IF K1 < 127 THEN RETURN IF - TW-TN - 132: COSUM 1870 GOTO 660 550 560 K1 = 570 570 IF KI (27) THEN RETURN 580 TS = TN:TN = 133: GOSUB 1870:T N = TS 590 IF K1 = 209 THEN GOTO 1880 600 IF K1 < 177 OR K1 > 185 THEN IF LEN (FLIES\$) = 2 AND K1 > 177 THEN RETURN 610 IF 177 THEN RETURN IM\$ = CHR\$ (K1 - 1 (NM\$): GOSUB 1540 128):NM = VAL 620 NM\$ IF LEN (FLIES\$) = 2 THEN NXT KEY = 1: RETURN 630 IF

Program listing. Fireflies.

640 CMP1 = ASC (FLIES\$): IF CMP1 = (K1 - 128) THEN GOTO 1020 650 GOTO 750 PEEK (- 16384): POKE -660 K2 = 16368,0 670 IF K2 < 127 THEN RETURN 680 IF K2 < 176 OR K2 > 185 THEN RETURN 690 TS = TN:TN = 133: GOSUB 1870:T N = TS CHR\$ (K2 - 128):NM = VAL 700 NM\$ = (NM\$): GOSUB 1540 (NM\$): 00502 ... 710 NXTKEY = 0 720 C1\$ = CHR\$ (K1 - 128):C2\$ = CHR\$ (K2 - 128):ST\$ = C1\$ + C2\$ 730 K1CMP = VAL (FLIES\$):K2CMP = 740 IF K1CMP = K2CMP THEN GOTO 1 020 750 WF = WF + 1: IF WF = 2 THEN GOTO 1130

 1130

 VTAB 22: PRINT "GUESS AGAIN"

 PRINT CHR\$ (7): RETURN

 DATA 16,19,22,18,21,16,19,22

 18,21,16,19,22,18,21,16,19,2

 2,18,21

 DATA 2,2,2,5,5,7,7,0,0,11

 760 770 780 , 18, 21, 16, 19, 22, 18, 21, 16, 19, 2 2, 18, 21 DATA 3, 3, 3, 5, 5, 7, 7, 7, 9, 9, 11, 11, 11, 13, 13, 15, 15, 15, 17, 17 PLOT X(20), Y(20) PLOT X(13), Y(13) PLOT X(1, 1), Y(1) PLOT X(1, 1), Y(1) PLOT X(15), Y(15) PLOT X(15), Y(16) PLOT X(10), Y(10) PLOT X(12), Y(2) PLOT X(12), Y(2) PLOT X(12), Y(12) PLOT X(11), Y(11) PLOT X(14), Y(14) PLOT X(14), Y(14) PLOT X(14), Y(16) PLOT X(14), Y(16) PLOT X(16), Y(16) PLOT X(14), Y(17) PLOT X(17), Y(17) PLOT X(9), Y(9) 0 GOSUB 1820: GOSUB 1820 790 800 810 820 830 840 850 860 870 880 890 900 910 920 930 940 950 960 970 080 990 1000 GOSUB 1820: GOSUB 1820 RETURN 1010 1020 COLOR= 13: HLIN 15,24 AT BTY 1030 GUSUB 1110 1040 BTY = BTY = 1 1050 IF BTY = 18 THEN 1100 1060 COLORE 0: FOR R = 15 TO 19: HLIN 4,11 AT R: NEXT N: COLORE 13 1070 WF = 0 1080 POP GOTO 230 1090 1100 WF = 0: GOTO 1250 1110 WF = 0: GOTO 1250 1110 TS = TN:TM = 40: FOR TN = 85 TO 61 STEP = 3 61 STEP - 3 GOSUB 1870: NEXT TN:TN = TS: 1120 TM = 20: RETURN 1130 BTY = BTY + 1 1140 WF = 0 1150 IF BTY = 34 THEN BTY = 33 1160 COLOR= 0: HLIN 15,24 AT BTY 1170 FOR R = 15 TO 19: HLIN 4,11 AT POT = 15R: NEXT R 1180 COLOR= 13 1190 TS = TN:TM = 40: FOR TN = 61 TO 85 STEP 3 1200 GOSUB 1870: NEXT TN:TN = TS: TM = 20 HOME : VTAB 22: PRINT 1210 TAB(13)"THE ANSWER WAS ";: FLASH : PRINT FLIES: NORMAL FOR DLY = 1 TO 1750: NEXT DL Y: HOME 1220 1230 POP GOTO 270 COLOR= 13: HLIN 14,25 AT 18 POKE 768,20 1240 1250 1260 1270 SUB = 0: GOSUB 1280: GOTO 137 1280 FOR I = 18 TO 34 1290 FOR J = 1 TO (I - 17) * 3 / 1300 PLOT 14 - J,I: PLOT 25 + J,I 1310 POKE 769,5: CALL 770 1320 NEXT TF SUB = 1 THEN 1350 1330 COLOR= 0: HLIN 15,24 AT 33 -(I - 18): COLOR= 13 1340 Listing continued.

Interactions -

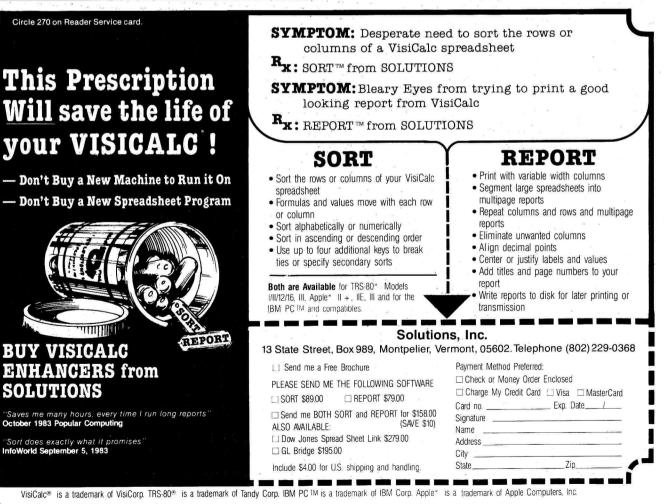
	ANS\$	Answer
	BTY	Current bottom of jar (Y axis)
	C1\$	First entry of two input numbers
	C2\$	Second entry of two input numbers
*	CL	Column for screen fill upon winning
	CMP1	Numeric value of flies for comparison
	COLOR	Current lo-res color selected
	D	Duration of tone for sound routine
	DLY	Delay
	F	Frequency of tone for sound routine
	FLIES	Current number of flies
	FLIES\$	String equivalent of FLIES
	FS	Saves current frequency
	K1	First key input
	K2	Second key input
	K1CMP	Value of FLIES ^{\$} for two entry compare
	K2CMP	Value of ST\$ for two entry compare
	KY\$	Key input for end of game questions
	NM	Numeric equivalent of NM\$ for lo-res graphics display
	NM\$	Number entered via keyboard as string
	NS	No sound switch
	NXTKEY	Second keystroke flag
	R	Row for number erase
	ST\$	Concatenation of C1\$ and C2\$ for two entry numbers
	Т	Toggle for noisy fireflies alternate tone
	WF	Number of wrong attempts (2 maximum)
2	X	Array for storing vertical firefly screen positions
	Y	Array for storing horizontal firefly screen positions
		Table. List of variables used in Fireflies.

How the Program Works

After typing RUN, lines 95 to 100 execute a couple of subroutines that print or do not print the instructions. Lines 120 and 130 clear the screen and reset the keyboard strobe to prepare the Apple keyboard for input. The firefly position array is filled and the machine language sound routine is poked into memory from lines 135 through 145.

The lo-res graphics mode is entered, the screen is cleared, the jar bottom coordinate is initialized and the jar is drawn in lines 150 and 155. The random fly generator is located in lines 160 to 170.

The main program loop consists of five lines (180 to 200) that call subroutines. These subroutines get and validate keystrokes and blink the fireflies. A routine located in lines 205 to 315 turns the fireflies on. All key-



stroke input and error checking are accomplished from lines 320 to 425. The data for firefly placement is located at lines 430 and 435. Lines 440 to 545 set up X-Y coordinates for random blinking and turning the fireflies

"These subroutines get and validate keystrokes and blink the fireflies."

off. Line 540 calls the firefly sound routine.

Lines 550 to 600 add light to the jar, sound a rising tone, check for a win, reset all flags, erase the displayed 3×5 number and return to select a new number of fireflies.

After a second wrong answer, lines

	RETURN	
1370		1
	5,18	
1380		1
	1400	1
1390		3
	I AT 14 - I: VLIN 35,35 - I AT	1
	25 + I: POKE 769,2: CALL 770:	1
	NEXT : RETURN	1
	COLOR= 0	1.000
	SUB = 1: GOSUB 1280 .	1
	COLOR= 0: GOSUB 1390	1
1430	FOR $I = 1$ TO 1000: NEXT	1
1440	COLOR= 15: FOR CL = 0 TO 39: HLIN 0,39 AT CL: NEXT CL	1.6
1450	COLOR= 1: PLOT 11,3: PLOT 15	4
1450		1
	,3: PLOT 12,4: PLOT 14,4: VLIN 5,9 AT 13: VLIN 3,9 AT 17: HLIN	1
	17:31 AT 3. HITN 17 31 AT 0. VITN	1.00
	17,21 AT 3: HLIN 17,21 AT 9: VLIN 3,9 AT 21: VLIN 3,9 AT 24: HLIN	11
	24,28 AT 9: VLIN 3,9 AT 28	1.0
1160	HLIN 13,17 AT 21: VLIN 15,21	1
1400	AT 13: VLIN 15,21 AT 15: VLIN	11
	15,21 AT 17: VLIN 15,21 AT 19	1.
	: VLIN 15,21 AT 21: PLOT 22,1	
	6: VLIN 17,20 AT 23: PLOT 24.	
	21: VLIN 15,21 AT 25: VLIN 15	1 10
	19 AT 28: PLOT 28,21	1
1470	GOSUB 1530	
	HOME : VTAB 22; PRINT "TO PL	110
	AY AGAIN, PRESS ANY KEY ": PRINT	1
	"TO QUIT, PRESS Q'";	1
1490	GET KY\$	116
	IF ASC (KY\$) < > 81 THEN GOTO	
	210	
1510	IF ASC (KY\$) = 81 THEN GOTO	16
	1880	1
1520	GOTO 1480	
1530	TS = TN:TN = 76:TM = 140: GOSUB	17
	1870:TN = 90:TM = 133: GOSUB	
	1870:TN = 84:TM = 40: GOSUB 1	
	870:TN = 76:TM = 90: GOSUB 18	1.17
	e realized a realized sector and a sector of the sector of	
	a	

I

Listing continued.

1350 NEXT

		70:TN = 50: GUSUB 1070:TN = 4	
		5: GOSUB 1870:TN = 50: GOSUB	
- 1		1870:TN = 56:TM = 220: GOSUB	
		1870:TN = TS: HETURN	
	1540	IF NXTKEY = 1 GOTO 1570	<u> </u>
		COLOR= D: FOR R = 15 TO 19: HLIN	
	10000	4,11 AT R: NEXT R	
	1560	COLOR= 9; GOTO 1580	
- 6	1570	COLOR= 9: GOTO 1590	
- 8	1580	ON NM GOTO 1620, 1640, 1660, 16	
8	1500	80,1700,1720,1740,1760,1780	
	1590		
	1600	UN NM GUTO 1030, 1050, 1070, 10	
- 1		90, 1710, 1730, 1750, 1770, 1790	
	1610	HLIN 9,11 AT 15: VLIN 15,19 AT 9: VLIN 15,19 AT 11: HLIN 9,1	
-1		9: VLIN 15, 19 AT 11: HLIN 9,1	
- 1		1 AT 19: COLOR= 13: RETURN	٤.
- 1	1620	VLIN 15,19 AT 5: COLOR= 13: RETURN VLIN 15,19 AT 10: COLOR= 13:	
	1630	VLIN 15,19 AT 10: COLOR= 13:	
		RETURN	
- 3	1640		
		4,6 AT 17: PLOT 4,18: HLIN 4,	
- 1		6 AT 19: COLOR= 13: RETURN	
- 1	1650	HLIN 9.11 AT 15: PLOT 11.16:	
_ [HLIN 9,11 AT 17: PLOT 9,18: HLIN	
		9,11 AT 19: COLOR= 13: RETURN	
		A 10. 5 67 8 1000000	
-1	1660	HLIN 4,6 AT 15: HLIN 5,6 AT	
- 1		17: HLIN 4,6 AT 19: VLIN 15,1	
		9 AT 6: COLOR= 13: RETURN	
	1670	HLIN 9.11 AT 15: HLIN 10.11 AT	
		HLIN 9,11 AT 15: HLIN 10,11 AT 17: HLIN 9,11 AT 19: VLIN 15,	
		19 AT 11: COLOR= 13: RETURN	
- 1	1680	VLIN 15,17 AT 4: HLIN 4,6 AT	
		17: VLIN 15, 19 AT 6: COLOR= 1	
		3: RETURN	
	1600	VLIN 15,17 AT 9: HLIN 9,11 AT	
	1090	17: VLIN 15,19 AT 11: COLOR=	
		13: RETURN	
	1700		
	1700		
		4,6 AT 17: PLOT 6,18: HLIN 4,	
		6 AT 19: COLOR= 13: RETURN	
1	1710	HLIN 9,11 AT 15: PLOT 9,16: HLIN	
		Listing continued.	
		Daning commuteur	

70:TN = 56: GOSUB 1870:TN = 4

Circle 332 on Reader Service card Why Your Apple Needs DAVID-DOS[™]

Your Apple is easier to use and runs much faster with this new, licensed by Apple, DOS 3.3 update.

DAVID-DOS (rhymes with moss), is rated AA, (top of its class), by the highly respected software review magazine PEELINGS II.

Novices and Pros

DAVID-DOS is licensed by programmers for inclusion in the software they sell. 30 out of 60 bought it on the spot when DAVID-DOS was demonstrated at the Original Apple Corps, UCLA. DAVID-DOS receives applause from Apple novices. That's why you need DAVID-DOS.

What's Going On

Every Apple II/IIe boots up with DOS 3.3 software.* DOS 3.3 is right there on the first three tracks of all your program disks. Your Apple is supervised constantly by DOS 3.3.

Easier and 5 Times Faster

Our Installation Program goes in and makes specific permanant improvements to DOS 3.3 on all your disks in a few seconds. (The programs on your disks are not touched). From then on your programs load up to 5 times faster. And you have new features that make your Apple easier to use.

*Exceptions are Pascal & CPM Operating Systems. Apple II and Applesoft are trademarks of Apple Computer inc.

100 Sectors in 7 Seconds


Speed Load Applesoft, Integer & Binary 100 sector programs in 7 seconds. Tload Random and Sequential Text Files at the same speed with a simple command.

Automatic Card Support

Automatically supports an Integer or Applesoft Rom Card in Any slot (without configuring). Single key stroke Catalog and Catalog Abort. Shows Free Sectors Left on each Catalog.

Nine New DOS Commands

- 1. TLOAD speeds loads all Text Files.
- 2. TLIST lists all Random/Sequential Text Files.
- 3. DUMP Binary/Ascii to screen or printer.
- 4. DISA dissembles Binary to screen/printer.
- 5. AL prints program Address & Length.
- 6. / Single keystroke, second Catalog command.
- 7. HIDOS moves DOS to the Language Card.
- 8. FIND hex group in 64K memory in 3 seconds. 9. DATE prints out. Use with Mtn. clock card.
- Commands 8 & 9 in Hidos only.



10K More Memory

These nine commands operate identical to existing DOS commands. Use A or A\$ for address and L or L\$ for length, Enter new commands on the Keyboard and use them in Basic programs with the familiar D\$. Use HIDOS in Hello program for turnkey startup, adding 10K free memory.

Variable Speed Scrolling

TLIST, DUMP, and DISA Features are: 1. Print with PR#.

- 2. Key operated variable speed control.
- 3. Instant pause with Space Bar.
- 4. Exit anytime with Return Key.

Compatible

All DOS entry addresses have been preserved. DOS is Same length and compatible with most software. David-Dos is copyable and creates fully copyable updated disks. Init areas were used for David-Dos. Works with all Apple IIs including Ile 80 Col. Requires 48K. Complete documentation for screen or printing and many utilities are on the disk.

> California residents add 61/2% sales tax.



12021 WILSHIRE BLVD., SUITE 212G LOS ANGELES, CA 90025 (213) 478-7865

-Interactions

Listing continued.

	9,11 AT 17: PLOT 11,18: HLIN 9,11 AT 19: COLOR= 13: RETURN
1720	VLIN 15,19 AT 4: HLIN 4,6 AT
	17: HLIN 4,6 AT 19: VLIN 17,1
	9 AT 6: COLOR= 13: RETURN
1730	VLIN 15,19 AT 9: HLIN 9,11 AT 17: HLIN 9,11 AT 19: VLIN 17,
	10 AT 11. COLOD- 12. DETUDN
1740	19 AT 11: COLOR= 13: RETURN HLIN 4,6 AT 15: VLIN 15,19 AT
1(40	6. COLOR- 12. DETURN
1750	6: COLOR= 13: RETURN HLIN 9,11 AT 15: VLIN 15,19 AT
1750	11: COLOR= 13: RETURN
1760	HLIN 4,6 AT 15: VLIN 15,19 AT
31.20	4: VLIN 15,19 AT 6: HLIN 4,6 AT
	19: PLOT 5, 17: COLOR= 13: RETURN
	ter seeps en tra trans. Her
1770	HLIN 9,11 AT 15: VLIN 15,19 AT
	9: VLIN 15,19 AT 11: HLIN 9,1 1 AT 19: PLOT 10,17: COLOR= 1
	1 AT 19: PLOT 10,17: COLOR= 1
	3. RETURN
1780	HLIN 4,6 AT 15: VLIN 15,17 AT
	4: HLIN 4,6 AT 17: VLIN 15,19
	AT 6: COLOR= 13: RETURN HLIN 9,11 AT 15: VLIN 15,17 AT
1790	HLIN 9,11 AT 15: VLIN 15,17 AT
	HIN 9, 11 AT 17: VLIN 15,1 9 AT 11: COLOR= 13: RETURN HLIN 4,6 AT 15: VLIN 15,17 AT N4: HLIN 4,6 AT 17: VLIN 15,1 9 AT 6: COLOR= 13: RETURN 13:
1800	9 AT THE COLORE 13: RETURN
1000	HLIN 4,0 AT 15: VLIN 15,17 AT
	0 AT 6. COLOR- 12. DETURN 12.
	RETURN
1810	
1820	END IF NS = 1 THEN RETURN
1820	POKE 768, TN: POKE 769, TM: CALL
1030	770
1840	IF $T = 1$ THEN GOTO 1860
1850	T = 1:TN = 19: RETURN
	T = 0:TN = 22: RETURN
	POKE 768, TN: POKE 769, TM: CALL
	770: RETURN
1880	
	FOR THE GAME!!": END
	a
	, , , , , , , , , , , , , , , , , , ,

	182
	HOME
1900	PRINT TAB(15);: FLASH : PRINT
-	"FIREFLIES": NORMAL
1910	PRINT : PRINT : PRINT "FIREF
	LIES IS A COUNTING GAME. A N
	UMBER"
1920	
1920	APPEARS ABOVE A JAR. YOU"
1930	PRINT . PRINT "COUNT THE FIR
1550	PRINT : PRINT "COUNT THE FIR EFLIES AND KEY IN THE NUM-"
1040	PRINT : PRINT "BER YOU COUNT
1940	ED TE YOU'RE STORT THE
1050	ED. IF YOU'RE RIGHT, THE" PRINT : PRINT "JAR FILLS WIT
1900	H THE LIGHT FROM THE FIRE-"
1060	DDINT . DDINT NOT THE FIRE-
1900	DETNE . DETNE I TE YOU'DE
1910	PRINT : PRINT "FLIES." PRINT : PRINT " IF YOU'RE WRONG, YOU GET ONE MORE"
1980	PRINT : PRINT "CHANCE. IF Y
1900	PRINT : PRINT "CHANCE. IF I
1000	OU RE WRONG AGAIN, YOU"
1990	PRINT : PRINT "LOOSE SOME LI
	GHT FROM THE JAR. "
2000	VTAB 24: PRINT "GOOD LUCK! -
	PRESS ANY KEY ";
	GET ANS\$
2020	HOME : PRINT : PRINT "FOR QU
	IET FIREFLIES PRESS <return>.</return>
	B
2030	PRINT : PRINT "FOR NOISY FIR
	EFLIES PRESS ANY OTHER KEY."
2040	PRINT : PRINT "PRESS Q' TO
	QUIT AT ANY TIME ";
2050	GET ANS\$
2060	IF ASC (ANS\$) = 13 THEN GOTO
1000 O O	2090
2070	IF ASC (ANS\$) = 81 THEN GOTO
	1880
2080	RETURN
	NS = 1
	RETURN
2110	DATA 174,0,3,173,43,192,136
2110	,208,5,206,1,3,240,9,202,208,
	245,174,0,3,76,5,3,96
	0,
	6 B



605 to 660 remove light from the jar, sound a falling tone, reveal the correct answer, and return to display the same number of fireflies.

Lines 665 to 710 display YOU WIN in lo-res graphics, play the song and

"According to Laura's teacher, her number recognition and counting have improved remarkably."

allow you to quit or continue.

The lo-res number routine that displays numbers in a 3×5 matrix on the screen is located from lines 715 to 850.

Lines 855 to 875 are where the firefly sound is or is not generated, depending on your selection. Line 880 has the sound routine and line 885 contains the end game routine.

Lines 890 and 990 give instructions for you and the computer (noisy or quiet fireflies). Last, but not least, is the decimal data for the sound routine on line 995.

To display any other number of fireflies, change 13 in line 160 to the number you want to display plus one. For example, to display 15 fireflies, change 13 to 16. The new line 160 will read FLIES = INT(16 * RND (1)). If you decide to display 20 fireflies, change line 350 to IF LEN(FLIES\$) = 2 AND K1 > 178 THEN RETURN.

This program meets all the requirements for a fun children's game—is easy to use, makes noises, flashes lights, provides a challenge for children and uses positive feedback.

Fireflies was fun to write and Laura enjoys playing it. According to Laura's teacher, her number recognition and counting have improved remarkably. Mission accomplished!

I hope that your children enjoy Fireflies as much as mine do. If you have any interesting enhancements or suggestions, please feel free to contact me. Laura and I will appreciate it.

NEVADA FORTRAN

"If you want to learn or teach someone FORTRAN, this is the package to buy." ACCESS, March/April 1983.

Perfect for teaching FORTRAN. Perfect for learning FOR-TRAN. Perfect for Scientists and Engineers. Based upon the ANSI-66 standards (FORTRAN IV), advanced features include IF...THEN...ELSE constructs, COPY statement, CHAINing with COMMON, TRACE style debugging and 150 verbal error messages. What's more, you can intermix in-line FORTRAN and Assembly Language statements for those special Micro needs! Get yours today. Diskette comes with 214-page manual.

NEVADA



Why has Nevada PILOT become so popular? It's definitely easier to learn than BASIC. The documentation (114 pages) by Professor Starkweather is exceptional! And, it meets all the PILOT-73 standards with many new features, including a built in full-screen text editor.

Perfect for training, testing, virtually all programmed instruction and word puzzle games. Order yours now! Diskette and manual come with 10 FREE programs.

NEVADA



"A well-thought-out product with excellent documentation and an astoundingly low price." *Microcomputing*, May 1983.

Now, high quality text editing for micros. Nevada EDIT is great for program editing, as it was designed specifically to create COBOL, BASIC, and FORTRAN programs. It's a character-oriented full-screen video display text editor.

Simple to configure. You can customize tab stops, default file type, keyboard control key layout, and CRT by menu selection.

CP'M is a registered trademark of Digital Research. Inc. TRS-80 is a registered trademark of Tandy Corp. Apple II is a trademark of Apple Computer. Inc. Osborne is a registered trademark of Osborne Computer Corp. Xerox 820 is a trademark of Xerox Corp. Kaypro is a trademark of Non-linear Sys. Heath Zenith is a trademark of Heath Corp. IBM is a trademark of International Business Machines. Corp. Nevada COBOL. Nevada FORTRAN, Nevada PILOT. Nevata EDIT and Ellis Computing are trademarks of Ellis Computing. Inc. # 1983 Ellis Computing. Inc.

Circle 289 on Reader Service card.



COBOL

Nevada COBOL is based upon the ANSI-74 standards with many advanced features. It's field-proven with thousands of users world-wide in Business, Government and Education. The excellent documentation (165 pages) is used as a classroom text at a number of colleges.

Because of Nevada COBOL's superior design, it requires about half the memory of competitive COBOL compilers. This major advantage is just one reason many business programmers are switching to Nevada COBOL.

And, lots of students are using Nevada COBOL because it's the affordable, easy-to-use COBOL! Order yours now!

Also available: COBOL Application Packages, Book 1, \$9.95.

Nevada FORTRAN and Nevada COBOL are now available for the Commodore-64 from Commodore Business Machines, Inc.

To make our software available to even more micro users, we've slashed our prices. What's more, we're offering a money back guarantee. If for any reason you're not completely satisfied, just return the package—in good condition with the sealed diskette unopened—within 30 days and we'll refund your money.

This is a limited time offer, so order yours today!



MAIL TODAY! To: Ellis Computing, Inc. 3917 Noriega Street San Francisco, CA 94122

San Francisco, CA 94122 (415) 753-0186

The CP/M® Operating System, an 8080/8085/Z80 microprocessor, and 32K RAM are required.

Software Packages: COBOL	D PILOT	
Diskette Format: 8" SSSD (Stan 51/4" Apple CP/M Xerox 82		
Televideo Micropolis Mod		North Star SD

TRS-80 Mod I with CP/M (a 4200 hex TRS-80 Mod I/Mapper Heath Hard (Z-89) Heath Soft (Z-90) Superbrain DD DOS 3.X (512 Byte sectors)

Shipping/Handling Fees. Add \$4.00 for the first package and \$2.00 for each additional package. OVERSEAS add \$15.00 for the first package and \$5.00 for each additional package Checks must be in U.S. funds and drawn on a U.S. bank!

Send my order for pack	ges @ \$29.95 each Total
COBOL Applications pac	kage @ \$9.95 each Total
	In CA add sales tax
Check enclosed	Shipping/handling
MasterCard Visa	Totai
#	Exp. Date
Signature)
Ship to:	
Name	
Street	
City/State/Zip	



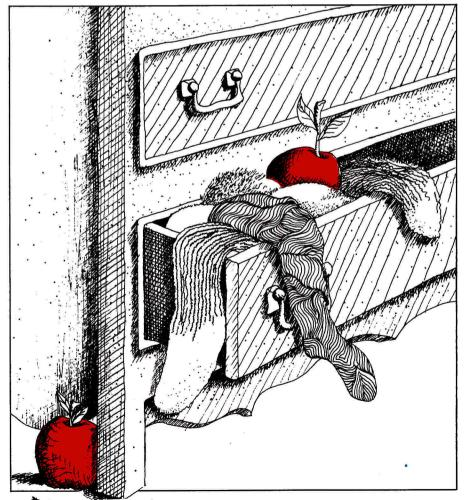
Over forty leading software companies are producing programs encoded for Mockingboard including Music Construction Set, Exodus: Ultima III, Zaxxon, Maze Craze, Lancaster and Bouncing Kamongas.



KNOCK YOUR SOCKS OFF. Soon your ears will be lost without a listening device called Mockingboard. It's from a company named Sweet, and we're making computers utter strange and beautiful sounds. You'll be hearing a lot about us. Sweet Micro Systems, Cranston, RI 02910. (800) 341-8001. MOCKINGBOARD[™]

Match 'Em-

Here's a game that combines fun, mental exercise and an interesting programming technique, all in one neat package.



-by Robert R. Devine-

f you liked Concentration, you'll love Match 'Em! In this game, two players compete by locating pairs of hidden objects. Each object appears in different colors and rotations on the screen. Should each player make the same number of matches, the one who matches the hidden apples is the winner.

In addition to the game, I'll present an interesting technique to save and load the shape table. You may want to employ this technique in other programs.

One problem I have with computer board games is the need to enter many horizontal and vertical coordinates to specify a certain square. In Match 'Em, however, you simply use the I, J, K and M keys to move a flashing cursor until it is on the coordinates you want, and then select that box with the space bar. Selecting illegal coordinates, is not possible since the cursor will flash only if the box you're on has not been matched.

Entering the Program

First, enter the shape table (Listing

Address correspondence to Robert R. Devine, PO Box 10, Adona, AR 72001. Listing 1. The Match 'Em Applesoft program listing.

RND (- PEEK (78) - PEEK (79) * 256): REM

SE:

5 X =

2), because you will need it in memory in order to debug the Applesoft program. To get the shape table into memory enter the monitor with CALL -151. Now, type 14E4: 07 00 10 00 1D 00, etc., until you have filled about four lines on the screen. Now hit return, enter another colon and type in another four lines. Repeat this process until you have entered the entire table. After checking the shape table's contents, return to Applesoft with 3D0G and save it with BSAVE MSHAPES, A\$14E4, L\$14C. Details on entering and examining shape tables are found on page 96 of the Applesoft reference manual. The BSAVE command is covered on page 92 of the DOS manual.

Once the shape table is on disk, enter the Applesoft program (Listing 1). Try to enter the program exactly as it appears here. You don't want the program to get any longer than it is already.

Once you have entered the program, check its length to make sure it does not run into the shape table. To do so, enter the monitor and type AF.BO. As long as a value less than BO 14 (\$14BO) is returned, you should be all right. (The value will probably be around \$1409.)

Next, debug the program. You must add two lines:

1 LOMEM:18000

2 PRINT CHR\$(4); "BLOAD MSHAPES"

Now, run the program and get all those bugs out!

Once the program is running properly, you can consider your task complete and save Match 'Em, or you can continue to read this article and discover a way to fool your Apple into incorporating the shape table directly into your program file. You will learn something about how your computer works in the process.

Fooling the Apple

At this point, you should have the Applesoft program in memory and the shape table on disk. Now, delete lines 1 and 2 from the program and BLOAD MSHAPES into memory. Now you can fool your Apple into saving both the Applesoft program and the shape table as one complete disk file.

ED THE RANDOM TABLE 7 TEXT 10 HOME : VTAB 12: HTAB 16: PRINT "MATCH-EM": VTAB 14 : HTAB 13: PRINT "COPYRIGHT 1981": VTAB 16: HTAB 12: PRINT "ROBERT R. DEVINE": VTAB 18: HTAB 13: PRINT "ADONA ARKANSAS" VTAB 22: INPUT "INSTRUCTIONS ? ";A\$: IF LEFT\$ (A\$ 15 ,1) < > "Y" THEN 100 HOME : PRINT " MATCH-EM IS A TWO PLAYER GAME. 20 TH E": PRINT : PRINT "OBJECT TO TO LOCATE MATCHING P AIRS OF": PRINT : PRINT "OBJECT TO TO LOCATE MATCHING P AIRS OF": PRINT : PRINT "OBJECTS ON A 6X6 GRID. USE THE I,J,K,": PRINT : PRINT "AND M KEYS TO MOV E THE CURSOR WHERE YOU" PRINT : PRINT "WANT, AND THE SPACE BAR TO TURN IT OVER.": PRINT " IF A MATCH IS MADE, THAT PLAYER 30 GOES ": PRINT "AGAIN." PRINT : PRINT " 40 THE GAME ENDS WHEN ALL MATCHES A RE": PRINT : PRINT "FOUND. PLAYER 1 IS BLUE. PLAY ER 2 IS": PRINT : PRINT "RED. IN CASE OF A TIE, T HE PLAYER WHO" PRINT : PRINT "MATCHES APPLES IS THE WINNER. ": PRINT 50 : PRINT "TOUCH ANY KEY TO BEGIN";: GET A\$: PRINT 100 POKE 232,228: POKE 233,20: HOME : VTAB 12: PRINT "PARDON ME WHILE I SET UP THE BOARD": GOTO 5000 110 GOSUB 7000: REM SETUP THE GAME 199 REM MAIN PROGRAM 200 X = 1:X1 = 0:Y = 1:Y1 = 0:PL = PL + 1: IF PL = 3 THEN PL = 1HOME : VTAB 22: HTAB 8: PRINT "PLAYER "PL"'S TURN 210 220 GOSUB 399: DRAW CH AT XC, YC: XO = XC: YO = YC: X1 = X:Y1 = Y: REMFIRST SQUARE TURNED 230 GOSUB 399: DRAW CH AT XC, YC: REM SECOND SQUARE T URNED 240 IF N(X,Y) < > N(X1,Y1) THEN FOR B = 1 TO 600: NEXT B: HCOLOR= 0: GOSUB 290:XC = XO:YC = YO: GOSUB 29 0: GOTO 200: REM NO MATCH TURN SQUARE BACK OVER 250 B = 66: IF PL = 2 THEN B = 99: REM SET FLAG FOR P LAYERS SQUARE 260 SQ = SQ + 2: IF N(X,Y) = 18 THEN AP = PL: REM SET APPLE FLAG 265 N(X,Y) = B:N(X1,Y1) = B:B = 2: IF PL = 2 THEN B =5: REM AWARD SQUARE TO PLAYER-SET PLAYERS COLOR HCOLOR= B: FOR X = YC - 10 TO YC + 10: HPLOT XC -270 12,X TO XC + 12,X: NEXT X: FOR X = YO - 10 TO YO + 10: HPLOT XO - 12,X TO XO + 12,X: NEXT X: REM FI LL SQUARES WITH PLAYERS COLOR 275 IF SQ = 36 THEN 600: REM ALL SQUARES USED ? 280 VTAB 23: HTAB 8: PRINT "PLAYER "PL" GOES AGAIN": GOTO 220 290 FOR Y = YC - 7 TO YC + 7: HPLOT XC - 7, Y TO XC + 77,Y: NEXT Y: RETURN : REM ERASE SHAPE READ KEYBOARD PEEK (- 16384): POKE - 16368,0 399 REM 400 P = 420 IF P = 205 THEN 450 IF P < > 201 THEN 455 430 440 Y = Y - 1: IF Y = 0 THEN Y = 6445 GOTO 455 450 Y = Y +455 IF Y > 6 THEN Y = 1 460 YC = 13 + (Y - 1) * 26:A = Y * 42 470 IF P = 202 THEN 500 480 IF P < > 203 THEN 495 490 X = X +IF X > 6 THEN X = 1495 497 GOTO 510 500 X = X - 1: IF X = 0 THEN X = 6 510 XC = 65 + (X - 1) * 31VTAB 22: HTAB 30: PRINT "("X","Y")": IF N(X,Y) < > 66 AND N(X,Y) < > 99 AND (X1 < > X OR Y1 < 520 > Y) THEN 540: REM ONLY FLASH AVAILABLE SQUARES 530 GOTO 400 540 SCALE= 1: ROT= 0: HCOLOR= 3: DRAW 1 AT XC, YC: FOR Listing continued. Listing continued.

When you examined AF.B0, you were checking the flags the Apple uses to point to the end of the Applesoft program in memory. These flags are constantly changing as you enter and modify the Applesoft program. You want to change these flags so the Apple thinks the program ends at the end of the shape table. While you are still in the monitor, enter AF:2F 16 to change these pointers to an address beyond the shape table. Finally, reenter Applesoft (with 3D0G) and save Match 'Em to disk.

Now when you run Match 'Em, the Applesoft program loads and so does the shape table! Here's the strange part: When you list the program, there's no hint that the shape table is tacked onto the end. The program will list normally and stop after displaying the last Applesoft statement. The only drawback to this technique is that in a program with lots of variables, the variable table might overflow onto the hi-res screen, because variable storage begins at the address stored in AF.BO. This minor problem can be overcome without affecting program pointers by resetting LOMEM to a point above the hires screens. Normally, LOMEM (69.6A) is set just like AF.BO.


B = 1 TO 50: NEXT B: XDRAW 1 AT XC, YC: REM FLA SH CURSOR 550 IF P < > 160 THEN 400 VAL (LEFT\$ (C\$(N(X,Y)),1)): REM 560 GET C HCOLOR= OLOR OF SHAPE 570 CH = VAL (MID\$ (C\$(N(X,Y)),2,1)): REM GET SHAP E NUMBER 580 ROT= VAL (RIGHT\$ (C\$(N(X,Y)),2)): RETURN : REM GET ROTATION OF SHAPE 599 GAME OVER-FIND THE WINNER REM FOR X = 1 TO 6: FOR Y = 1 TO 6: IF N(X, Y) = 66 THEN 600 W1 = W1 + 1610 IF N(X,Y) = 99 THEN W2 = W2 + 1NEXT Y,X: HOME : VTAB 23 615 IF W1 > W2 THEN PRINT "PLAYER 1 WINS, "W1 / 2" M 620 ATCHES TO "W2 / 2: GOTO 9000. IF W1 = W2 THEN PRINT "IT'S A DRAW....": PRINT "P 625 LAYER "AP" FOUND THE APPLES AND WINS!!": GOTO 900 PRINT "PLAYER 2 WINS, "W2 / 2" MATCHES TO "W1 / 2 630 : GOTO 9000 CLEAR : DIM A(18), N(6,6), C\$(18): REM CLEAR OUT 5000 OLD GAME - SETUP STARTING BOARD 5003 TEXT INT (RND (1) # 18 + 1): REM SET-UP RANDOM 5005 A =SEQUENCE 5010 FOR X = 1 TO 18: ON (A(X) = A) GOTO 5005 5015 IF A(X) = 0 THEN A(X) = A: IF X < 18 THEN 5005 5020 NEXT X FOR A = 1 TO 18:B = 0: REM NOW GIVE THEM ARRAY 5025 SUBSCRIPTS 5030 X = INT (RND (1) * 6 + 1):Y = INT (RND (1) *6 + 1IF N(X,Y) = 0 THEN N(X,Y) = A(A):B = B + 1: GOTO 5035 5045 5040 GOTO 5030 ON (B < 2) GOTO 5030: NEXT A 5045 FOR X = 1 TO 18: READ C\$(X): NEXT X: GOTO 110: REM 5050 READ SHAPE TRANSLATION TABLE DATA "1200", "2216", "3232", "5248", "1300", "2316", "3332", "5348", "2400", "3416", "1432", "3448", "3500", "2516", "3532", "5548", "3600", "3700" HGR : HCOLOR= 3: FOR X = 0 TO 156 STEP 26: HPLOT 50, X TO 236, X: NEXT X: FOR X = 50 TO 236 STEP 31: 5060 7000 HPLOT X,0 TO X,156: NEXT X: RETURN FOR X = 1 TO 6000: NEXT X: HOME : VTAB 22: INPUT 9000 "WANT ANOTHER GAME?"; A\$: IF LEFT\$ (A\$,1) = "Y" THEN 100 TEXT : HOME : PRINT CHR\$ (4)"CATALOG": END 9010

1580- 24 20 00 36 36 3E 24 24 1588- 24 3F 3E 36 37 27 20 30 *4E4.162F 3E 14E4- 07 00 10 00 1590- 2C 25 6F 2D 35 2D 2E 36 35 25 3C 2C 3C 3C 3C 3C 3C 3E 3E 17 2D 25 1598-14E8- 1D 00 45 00 70 00 9E 00 3C 14F0- C7 00 FE 00 25 35 3F 36 15A0-2D 15A8- 35 AD 06 00 92 2D 2C 24 14F8- 25 24 3F 3F 36 36 2D 2D ₩500- 04 00 2D 2D 35 3F 3F 36 1580- 24 3C 3C 3F 3F 3E 36 36 1508- 36 27 24 24 2C 2D 2D 3C 1588- 2E 2E 35 2D 2D 2C 24 24 1510- 3F 27 1518- 3C 36 36 27 15C0- 24 3C 3C 3F 15C8- 36 36 2E 2E 3F 3F 3E 35 2D 2D 24 3C 36 24 36 2D 36 2E 36 36 36 3F 3F 76 1520- 2C 3C 2C 3C 2C 1C 24 24 15D0- 28 20 24 24 24 10 10 1528- 20 2E 15D8-3F 3F BF 17 36 36 36 00 2E 2E 2E 15 3F 27 15E0- OE 2D 00 92 36 2D 2C 3F 3F 3F 2D 2D 2D 3F 1530-3F 38 28 2D 6D 3E 3C 3E 2D 38 3F 3F 3F 3F 27 2D 2D 3F 3F 27 2D 2D 25 1538- 2D 1C 15E8- 3F 3F 3F 27 2D 27 2D 2D 27 1540- 2D 10 15F0- 2D 2D 3F 3F 3F 3F 15F8- 2C 2D 2D 2D 2D 2D 2D 3C 1600- 3F 3F 3F 3F 3F 2C 2D 2D 1608- 2D 2D 3C 3F 3F 3F 3F 3F 1548- 3F 3F 3F 27 3F 1550- 2D 27 27 06 00 2D 92 2D 2D 1558- 35 3E 1560- 27 27 3E 3C 3E 30 3E 3C 3C 3F 1610- 0C 2D 2D 2D 2D 2D E5 FF FF 1618- 67 09 25 2D 2D 2D 00 00 00 24 24 25 2D 2D 2D 37 27 37 27 37 27 1568- 2D 24 2D 2D 00 00 00 1570- 37 27 17 3E 17 36 1578- 31 31 29 3D 38 27 36 1620- 00 00 08 00 00 00 00 20 36 27 24 20 41 00 87 28 00 00 00 1628-

Listing 2. Shape table, MSHAPES.

Circle 356 on Reader Service card.





Third, is royalties. Wider distribution means more substantial royalties. And, your Software Guild royalties start to accrue when the dealer makes his purchase in quantity, so you aren't left waiting while money trickles in.

Fourth is flexibility. We do not insist on the exclusive rights to your program. You can deal with other publishers and distributors, or market your program yourself, while it is in Softsmith distribution.

We know you're out there, working and dreaming, and we want to help make your dream come true. Our full staff of professional evaluators are waiting to review your best-seller. Circle 298 on Reader Service card.

So call us, wherever you are. Contact Regina Roberts at (415) 487-5200. Or write:

The Software Guild 2935 Whipple Rd. Union City, CA 94587





The Applesoft Adviser

by Dan Bishop

The Automatic Menu Formatter

ike any fine restaurant, most complex applications programs require the use of at least one menu. In a computer program, a menu is a list of functions or subfunctions the program can perform. This list, displayed on the video monitor, represents each function name or description as a number or letter. The menu subroutine allows us to use these numbers or letters to select the computer's next specific function. Usually, we communicate the selection by pressing the key corresponding to the appropriate letter or number. However, some programmers prefer to use cursor control keys, with which we move the cursor (or an arrow) along the list until it points to the desired selection.

I often find myself spending much time designing visually appealing video displays. Menus, however, are just lists of items. A menu display should lend itself to a generalized subroutine usable in *all* programs, without needing to be recoded for each application. In this column, I will describe how to develop such a subroutine. The object of this article is not to present the menu formatter so much as it is to provide insight into how such subroutines can be developed.

To Begin With...

As with any successful project, we must begin by defining needs and setting goals. In this case, the need is for a subroutine that provides menu displays. The goal is to develop a versatile subroutine that can produce a variety of different visually appealing displays.

With these ideas forming the project's starting point, we must imagine




Figure 1. Diagram of subroutines needed for Menuformatter, showing their logical relation to each other.

what kinds of displays we desire. The following list could result:

1. A black background with the menu title centered on the screen. The longest option line will be centered, and all other options will begin at the same column as the longest line (that is, all options will be left justified).

2. A white background, with the menu occupying a black window in the center of the screen. Menu title and options to be handled as in #1.

3. A hatched background of asterisks (*), or of any other desired character, with the menu occupying a black window in the center of the screen. Menu title and options to be handled as in #1.

4. As #3, but with a solid border separating the menu window from the hatched background.

5. As #1, but with a solid border surrounding the menu window.

6. Any of the above displays, but with the menu option lines centered individually in the display. This option might look strange for long lists, but for short menus of two or three items it may look better, particularly if the options are separated by blank lines.

7. Any of the above displays, but with the menu window displayed in inverse (black on white) mode.

If all seven of these characteristics could be incorporated into our subroutine, we would have a total of twenty different options from which to choose. If our program had twenty menu displays, each one could be different!

Of course, if we design a generalized subroutine for use at several different points in our program, we must determine how best to incorporate the specific titles, options and messages for each display into the program. One method might be to use *assignment statements*, which define each menu line before the menu formatter subroutine is called. For example, we could use the following *series* of lines:

1500 V\$(1) = "** INVENTORY MASTER MENU **"

1510 V\$(2) = "ADD NEW ITEM TO LIST" 1520 V\$(3) = "DELETE OLD ITEM FROM LIST"

1530 V\$(4) = "VIEW ITEM ON LIST"

1540 V\$(5) = "EDIT ITEM ON LIST" 1550 V\$(6) = "SAVE ITEM ONTO DISK

FILE"

1560 V\$(7) = "PRINT INVENTORY LIST" 1570 V\$(8) = "END THE PROGRAM"

These lines could be part of a subroutine by themselves, or could appear in the main program just prior to the GOSUB command that transfers the program to the menu formatter subroutine. The subroutine would

Address correspondence to Dan Bishop, Custom Comp, PO Box 429, Buena Vista, CO 81211.



use V(i) for its PRINT statements, so each separate menu would redefine the V(i) array elements to correspond with its own list of options.

Why we use an array to represent the lines to be displayed should be obvious. Each line to be displayed requires the same two operations: positioning the cursor at the point where the line should begin, and printing that line. Furthermore, some menus may have only three lines to be printed, others may have 15. A generalized subroutine handling a variety of situations uses an array and provides the subroutine with a value representing the number of array elements involved each time it is called. Thus, the above example might use:

1580 VL = 8 1590 FOR I = 1 TO VL 1600 HTAB 8: PRINT V\$(I) 1610 NEXT I

We must remember to insert assignment statement lines into the program at appropriate places, or set up specific subroutines and subroutine calls to handle them. I prefer to use READ/DATA statements. With this approach, I can place all text lines that are to appear in the menu displays at the end of the program. This solves the problem of determining exactly where individual lines should be placed in the program. It also makes it easier to locate and change a line that may not be quite right.

If the menus for a particular program appear in a certain sequence and are never repeated, we could read each line from the data list as it is used (say, as V\$) and immediately print it. Unfortunately, this simple situation rarely comes up. More commonly, the program will have a "master menu" that lists a program's major features as options for selection. When one of these options is chosen, a secondary menu display appears. The secondary menu contains a list of options dealing with the feature chosen from the master menu. One of these options allows return to the master menu. Thus, each menu used by the program may be called upon at any time, and may be needed several times during the program's operation.

 V Identifies which menu is currently being used. V1 Horizontal tab for menu title. V2 Horizontal tab for menu option lines. V3 Vertical tab for menu window. 	
V1 Horizontal tab for menu title.V2 Horizontal tab for menu option lines.	
V2 Horizontal tab for menu option lines.	
V4 Horizontal tab for menu window, left edge.	
V5 Horizontal tab for menu window, right edge.	
V0\$ String of 40 blank spaces.	
V1\$ String of 40 hyphens.	
V2\$ String of 40 "=" signs.	
V3\$-V9\$ 40-character strings containing any valid displayable character to be u	sed
for background.	
VB\$ Generalized variable used in background subroutine. The desired	
background string (V0\$-V9\$) is assigned to VB\$ before calling the	
background subroutine.	
VC Text flag; VC = 0 forces left justification of menu lines; VC = 1 forces	
screen centering (ragged margins) of menu lines.	
VH Number of video columns normally used by system (usually 40 or 80).	
This is read in as a data element at the start of the program but may h	e
redefined as necessary.	
VL Number of option lines in the longest menu. This variable is used only	for
dimensioning the arrays.	
VL(I) Number of option lines in the i'th menu.	
VN Number of menus in the program. This variable is used only for dimen	-
sioning the arrays.	
VN(I) Length of the longest option line in the i'th menu.	
VR A value corresponding to the position of the chosen keyboard characte	r in
the string of allowed characters.	
VR\$ The actual keyboard character pressed by the operator.	
VV Number of video rows in the system being used. Read in initially as 24	,
this number may be redefined at will for special display effects.	
VW\$ A string of blanks having a length equal to the size of the menu windo	w
for a given menu display.	
I,J Loop counters used within the subroutines.	
Table. Variables used by the Menuformatter program.	

For this capability, we want each menu line stored in an array. By using a two-dimensional array, with one subscript representing a specific menu and the other subscript representing a particular line in that menu, we can display any menu whenever we wish. Using VD\$(I,J) for the j'th video display line in the i'th menu, we can place the PRINT command within a FOR...NEXT loop that uses I for a counter and display the entire menu with a simple subroutine. This, of course, requires us to define the number of lines appearing in each menu so we can set the appropriate loop limit for each. We can use the READ/DATA commands to handle this, too, using an array VL(I) to hold the number of lines for the i'th menu.

Whenever we use such arrays we must dimension them, so we also must tell the Apple how many menus the program will use (VN) and how many lines the largest menu in the program will have (VL). These two variables will be defined by data elements at the start of our data list. Now we can dimension the arrays VD\$(I,J) and VL(I), using the following statement:

DIM VD\$(VN,VL), VL(VN)

Don't confuse the variable VL with the array VL(I); both may be used in the program. By using variable names within the subroutine, using the subroutine in a different program requires changing only the data elements. The subroutine then can be transferred from program to program without change.

Identifying the Subroutines

If we closely examine the information presented in the preceding section, we can identify several subroutines our menu formatting subroutine will need. First, of course, will be the subroutine that reads all data elements into the arrays. This routine also should read VN and VL at the start and should dimension the arrays.

The list of display options presented earlier points to other necessary subroutines. One subroutine must control the background for the

The Applesoft Adviser-

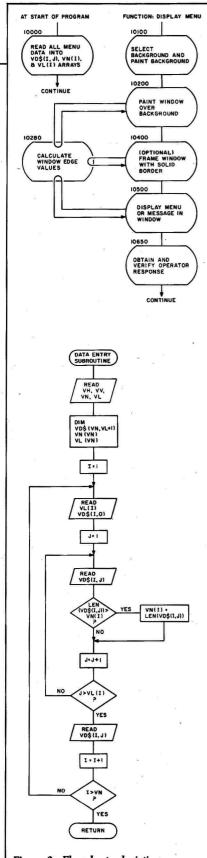


Figure 2. Flowcharts depicting program logic for the data input subroutine (lines 10000 to 10090) used at the start of the program.

menu display. Another must clear a window in the center of that background so the menu may be printed clearly. We may wish to call a third subroutine to draw a frame around the window, setting it off more distinctly from the background. We will need another to actually print the menu lines in the window. Figure 1 lists these subroutines.

We can specify whether each text line is to be left justified or centered on the screen by using two separate subroutines. The process for printing text lines on the screen is the same in both cases; the only difference is the horizontal tab that defines where the line will begin printing. Because the two processes are so similar, we can program more economically if we use the same subroutine for both and set a flag (VC) to tell the Apple whether we want left justification or centering. If VC=0, we instruct the subroutine to left justify all lines; if VC=1, the Apple will center the text.

At this point, we realize that if we are to center the menu window on the screen, we must inform the Apple of the screen dimensions. Of course, these values could be inserted into the menu formatter subroutine as 40 columns by 24 rows, but that would lessen the subroutine's versatility. After all, some menus may be printed on an 80-column screen, others on the standard 40-column screen. Moreover, although both screen configurations have 24 rows, there may be times when we would wish to have the menu formatter think the screen has only 15 rows, with the background and menu filling only a portion of the screen.

To handle these situations, we add two more data elements at the top of our data list, and read them into the program as VH and VV—values corresponding to standard video horizontal width (columns: VH) and standard video vertical height (rows: VV). Although we read the values for VH and VV at the program's outset, we may reassign them at any time, allowing ourselves to design programs with some menus using 40 columns, others using 80 columns. The menu formatter subroutine will not differentiate between the two if it always assumes VH has the appropriate value for the menu currently being displayed. It will be centered in either case.

The Data Input Subroutine

We must assign each menu a value that tells the Apple how wide to make the menu window. Since this value depends on the length of the longest line in that menu, we must devise a method to calculate that value and store it as an array element, VN(I). We could count the characters in every long line for each menu, and make the resulting longest value another data element. But since each line is read as a data element, we could get the Apple to use the LEN function to calculate the longest line value, saving us the trouble. After all, didn't we buy the fool thing to make our lives easier?

Figure 2 presents flowcharts for the data input subroutine; the Table lists variables used by the menu formatter program. Two other items appear in this subroutine. The first is the menu title line at the top of the window. We could read in this line as part of the FOR...NEXT loop which reads all other data lines. However, I chose to keep it separate so its length would not be compared with that of the menu's other lines. We read in its value before entering the FOR... NEXT loop, and store it as the zero'th line for that menu...VD\$(I,0).

The second feature is the prompt-for each menu-that asks the user to enter a choice by pressing a key on the keyboard. Only certain keys are allowed for each menu; the program should reject any other entry. While the list of allowed keys changes with each menu, the procedure for accomplishing this task remains the same. Thus, the keyboard entry routine might just as well be part of the menu display routine. We need only tell the Apple which keys are allowed for each menu by presenting them as another data element associated with each menu. This program reads that data element at the end of each menu's list and stores it as VD\$(I,J+1), where J is the number of

******* ++ MASTER MENU ++ ********
******* A ADD ITEM. ********
******* D DELETE ITEM. *******
Testere D DEDETE TIME. ********
******** CHOICE II ********

100 VB = V4 ; $VC = 1$; $V = 1$; HOME:
101 GOSUB 10100
102 GOSUB 10200: GOSUB 10500
11000 DATA 40,24,1,3
11010 DATA 3, "+ + MASTER MENU
+ + "
11020 DATA"ADD ITEM.", "EDIT
ITEM ON LIST."
11030 DATA "DELETE ITEM."."AED"
HOW DATA DELETETIEM., AED

Figure 3. Simulated menu video display screen created by the menu formatter subroutine, and the program lines and data lines required to produce this display. option lines being used by that menu (as defined by VL(I)).

Lines 10000 to 10090 in the program listing handle the data input procedure. Of course, the list of data elements must be properly ordered for the different variables to be assigned their appropriate values. Lines 11000 and up in the listing demonstrate how the data list must be set up. The first data line contains four numbers, corresponding to VH, VV, VN, and VL. VH and VV are the standard video display width and height (in display columns and display rows). VN is the number of menus appearing in the data list and VL is the number of lines in the longest list. Line 10000 reads these values, and line 10010 uses VN and VL to dimension the three arrays used by the menu formatter.

The data list is now organized in

Listing, Program listing for Menuformatter (lines 10000 to 10710) and a sample data set and program that demonstrates the use of this subroutine.

	PLAY FORMATTER Fements define di	10400: NORMAL : GOSUB 10500: Goto 100
SPLAY LINES		300 HOME : V = 3: VB\$ = VO\$
10 GUSUB 10000		310 INVERSE : GOSUB 10100: NURMAL
	TO 39 CONTAIN 4	
	S IN EACH STRING	320 GOSUB 10200: GOSUB 10500
30 VO\$ = "	J IN BRON SINING	330 ON VR GOTO 350,350,350,350,1
50 000 -		
34 V44 - H		00
21 119 =	مه بي بي بي بي بي بي من خط خط خط خط خط خط خط خط خط من	350 HOME : $V = 5:VV = 6:VB$ = V9\$
		: GOSUB 10100
		360 VB\$ = V8\$: GOSUB 10100:VB\$ =
		V7\$: GOSUB 10100
	\$>\$\$\$\$\$\$\$\$\$\$\$\$\$	370 VB\$ = V5\$: INVERSE : GOSUB 10
*********	6\$\$\$\$\$"	100: NORMAL : VV = 24
34 V4\$ = "#######	*******	380 GOSUB 10200: INVERSE : GOSUB
*********	****	10400: NORMAL
35 V58 = "#######	**************	390 GOSUB 10500: GOTO 100
*********		400 HUME :V = 4:VB\$ = V1\$: GOSUB
		10100
>>>>>>>>>>>>>>>>>>>>>>>>>>>>>>>>>>>>>>>		410 INVERSE : GOSUB 10200
37 V7\$ = "::::::		420 FLASH : GOSUB 10400: NURMAL
		420 FLASH : GUSUB 10400: NURMAL
29 496 8		430 GOSUB 10500
++++++++++++	+++++	440 ON VH GOTO 450,450,450,450,4
39 V9\$ = "		50,450,450,450,100
		450 HOME : GOTO 400
100 HOME :VC = 1	1:V = 1:VB\$ = V6\$	990 END
		999 REM READ DISPLAY LINES INTO
110 FLASH : GOSL	JB 10100: NORMAL	VI\$ ARRAY
	s 100 - Crain Storing to the interpretation of the second	1100 REM DATA ELEMENTS FOR DISP
120 GOSUB 10200	•7 N	LAY INFORMATION
	SUB 10400: NORMAL	9999, REM SUBROUTINE TO READ DAT
	Joob it	A ELEMENTS INTO VD\$ ARRAY
140 GOSUB 10500		10000 READ VH, VV, VN, VL
	200,100,300,100,4	10010 DIM VD\$(VN,VL + 1),VN(VN).
	200,100,300,100,4	VL(VN)
00,100,199		
199 HOME : END		10020 FOR I = 1 TO VN
200 HOME :V = 2:	VB\$ = V4\$: GOSUB	10030 READ VL(I), VD\$(I,0)
10100		10040 FOR $J = 1$ to VL(1)
210 INVERSE : GO		10050 READ VD\$(I,J)
220 GOSUB 10500:		10060 IF LEN (VD\$(I,J)) > VN(I)
230 ON VR GOTO 2	250,250,250,250,2	THEN $VN(I) = LEN(VD$(I,J)$
50,100)
	INVERSE : GOSUB	10070 NEXT J
		Listing continued
		Looning Communes

blocks corresponding to the information relating to each menu. The first line in each block contains the number of data lines or option lines appearing in each menu (counting blank lines) and the title for that menu. Following this line is the data list containing all text information the menu will display. Ending each block is a single data element-a string listing all keys that may be pressed in response to that menu display. The example presented in the listing has four menu displays and one message treated as a menu display to illustrate an additional use for the menu formatter subroutine. Thus, this data list comprises five blocks of data elements. See if you can identify them.

To read each block, we set up a loop at line 10020 using I as the loop variable to identify the block (menu) currently being constructed. Line 10030 reads VL(I), the number of option lines in the menu (not counting the menu title or the list of allowed responses at the end of each block), and the menu title, VD\$(1,0). The value for VL(I) then is used to set the limits for an inner loop that uses J for the loop counter; this loop reads all option lines for the menu. As it does so, it compares each option line's length to the value currently contained in VN(I). If it is larger than VN(I), the value of VN(I) is changed to this new, larger value. In this way, when the list of option lines has been completely read in for a given menu, the value stored in VN(I) will correspond to the length of the longest string of text to be displayed. This value determines the size of the menu window in the display.

Finally, we read in the string that lists the allowed keyboard responses. The value of J is VL(I) + 1 at this point. (Refer to the flowchart again to see why this is so. It is due to the sequence of internal operations that take place with a FOR...NEXT loop.)

Having finished one complete menu block, the program loops back to read data elements associated with the next menu block. This process continues until all menu blocks have been read in, and ends when I is fi-

DUNTING SOF

for Portable, Personal and Desktop Computers Available for these popular 8-bit and 16-bit microcomputer formats:

All CP/M[®] 8" Computers (SD) All IBM PC Compatibles TRS-80 Model 2 (with CP/M) TRS-80 Model 4 (with CP/M) Apple II (with CP/M) Apple II (with CP/M) Apple II (with CP/M) Morrow Micro Decision Northstar Advantage Corona PC & Portable ComPAO Portable ComPAO Portable Seequa Chameleon TI Professional Columbia MPC Columbia MPC **Osborne Executive** Osborne I (SD) Osborne I (DD) DEC VT-180 CompuPro Xerox 820 IBM PC IBM XT KayPro II KayPro 10 Call about formats



.for several years the defacto standard for microcomputer software, and still a good example of some of the better thought-out software on the market. " —Interface Age

GUARANTEED or Your Money Back

> Package of Training Aids, Manuals, and

195

<u>Desktop Accountant</u> FULL-FEATURE, FULLY-INTEGRATED ACCOUNTING SYSTEM Everything you need to keep the books...at a price you can afford!

Your Bookkeeper, Accountant, and Banker will love you for installing this fine system!

Check these features:

This remarkably-valued Accounting System will manage your company's business records and automate your entire bookkeeping process-from the posting of indi vidual transactions to producing up-to-the-minute Income Statements, Balance Sheets, and other impor-tant management reports. Desktop Accountant™ gives you a "Big Company," professional image with printed invoices, statements, and checks. It is user-friendly, completely menu-driven, offers system-prompted data entry, and is compatible with both floppy and hard disks. Feature-for-feature, and dollar-for-dollar it is the best software value on the market! But don't let the low price fool you. Desktop Accountant™ is not a "cheap" accounting system, only inexpensive. That's because original development costs were recovered years ago allowing us to sell an excellent product in high volume at low prices and still earn a fair profit. This high-quality, reliable software was designed and written in 1975 for small-to-medium sized businesses. Since then, it has successfully proven itself in well over 10,000 companies in all 50 states and in 13 foreign countries. It is also used and recommended by hundreds of bookkeepers, accountants and CPA's, including the regional offices of several famous "Big Eight" accounting firms! No other Accounting System offers you so many features, benefits, and valuable extra services. You can pay more but you can't buy more! Desktop Accountant™ is backed by our 30-day, no-risk, moneyback guarantee of 100% customer satisfaction! Call for free literature or order now with complete confidence.

Read What Users Say...

⁴ Two hours after receiving the Desktop Accountant I was up and running live data, and generated an entire month's work and financial statements the following day.⁹ ⁵ -J.C. Bartels, President

(accounting firm) Gonza les Texas

⁴ To get anything better we would have had to spend multiple thousands of dollars. I think it's a dynamite package for the money."

-Bob Cox, V.P. General Mgr. LETTERS ON FILE ing company) San Antonio, Texas

Here's what you get:

1. A professional-quality, full-feature, fully-integrated accounting system. 2. Six-to-fourteen diskettes (depending on your system's disk storage capacity). 3. Four easy-to-follow, self-teaching User's Manua (over 540 pages!) that are highly rated by satisfied users. 4. An exclusive, new audio cassette tape with step-by-step instructions for quick installation and start-up. 5. "Read Me First" a unique 40-page system guide and start-up aid. 6. Complete sample data and mple reports for practice and training ... a big help to new users. 7. FREE 1-year subscription to Users' Newsletter, "Debits and Credits." It's full of tips, ideas, ws, and useful suggestions from us and other users Recent issues have run over 20 pages long! 8. FREE complete Source Code in popular MBASIC so you can y customize any program to suit your special needs. 9. Telephone "Hot Line" service for helpful Installation support, Start-up support, Technical support, and Training support. The quality of our cheerful customer sup-port has been acclaimed "excellent," "first-rate," and 'very courteous and professional'' by our users. 10. Access to our growing network of Experienced User Consultants[™] in both the U.S. and Canada. These qualified, knowledgeable businesspeople es own this fine software and are available to assist you with almost any aspect of installation, train-ing, operation—or even customization, if desired. You'll ve the latest Directory of these helpful Consult

Look who's using it:

Here is a sample (taken from our customer files) of the wide variety of businesses successfully using this time-tested, solidly-established, user-proven software:

Call for FREE LITERATURE, including sample reports, comparison chart, user letters, etc.

Not sold in stores • Order today by Mail or Phone • Phone Orders Filled Promptly



n ordering please mention or include the Ad number appearing near our telephone number • Orders shipped within 48 hours via UPI -day Ruah Air Service • California residents add 69/95 Sales Tax • Payment by VISA/Matser.Card/COD/MO/Cashier a Check • All Brand Na - Registered Track Marias • No asies to Dealers • Foreign orders please call or write before ordering • ©1983 Rock Mountain Schw

A Complete System!

includes all four standard general accounting programs:

GENERAL LEDGER is completely integrated to automatically post end-of-month transactions from A/R, A/P and Payroll. It prints 13 detailed reports for the entire company, and optional Income Statements for up to 99 departments. It produces up-to-the-minute comparative financial statements with current, year-to-date, budget, and last year (month and YTD), showing both dollar amounts and percentages, and presents everything you, your bookkeeper, and your accountant need to know about the company ● G/L automatically recordles all accounts, and maintains extensive, detailed audit trails showing the source of each G/L entry for quick, easy, tracing • Trial Balance includes all transactions • Flex-Ible Chart of Accounts ● True double-entry bookkeeping ● Master File capacity: 400 Accounts ● Monthly Transactions capacity: 1,000 with 200K diskette; 3,500 with 500K diskette; 7,000 per Megabyte with a Hard Disk.

ACCOUNTS RECEIVABLE provides instant, on-line customer count information (both current and aged), with complete, timely invoicing, including open-item (or balance forward) and statement capabilities. It makes the entire billing process fast, easy, and efficient. It quickly identifies your overdue accounts, helps speed collections, helps control your cash flow, and assists you in making better financial deci-sions. Both detailed and summary customer activity and aging reports are instantly available • Preprinted forms available for Invo s and statements
 Detailed audit trail
 Maintains comprehensive customer data files • Produces 8 reports and documents • Includes automatic periodic customer/client billing option which is ideal for service businesses ● Itemized monthly transactions ● Master File capacity: 400 Customers Monthly Transactions capacity: 800 with 200K diskette; 3,500 with 500K diskette; 7,000 per Megabyte with a Hard Disk.

ACCOUNTS PAYABLE maintains complete vendor/voucher history and includes check-writing capabilities. Current and aged payable reports are available upon command. It prepares an extremely useful cash flow/cash requirements report that greatly improves management control of your most valuable resource-cash! It prints checks (on commercially available forms on which your company name, address and logo can be imprinted) with comprehensive check stubs that your vendors will appreciate
• Produces 11 reports and documents
• Automatic pay selection program allows payment by due date or by
discount date • Manual and automatic checkwriting • Check register Detailed audit trail
 Itemized monthly transactions
 Master File capacity: 400 Vendors
 Monthly Transactions capacity: 800 with 200K diskette; 3,500 with 500K diskette; 7,000 per Megabyte with a Hard Disk.

PAYROLL is a complete, easy-to-use professional-quality payroll system. Be the office hero each week when the checks come out on time! This program calculates payroll for every type of employee (hourly, salaried, and commissioned) and prints payroll checks (with popular, comprehensive check stubs) with an absolute minimum of input. Your company name and logo can appear on these, too.
 Stores and reports comprehensive employee and payroll information.

Maintains monthly, quarterly, and yearly totals for reporting purposes in multiple states(!) Offers user-maintainable Federal, State, and local tax tables(!). W-2 printing • 941 Reporting • Produces 10 reports and documents Master File capacity: 400 employees. An outstanding Payroll package!

Produces 42 Reports & Documents:

General Ledger 1. Chart of Accounts 2. Chart of Accounts with summary dollar amounts 3. Charl of Accounts 2. Charl of Accounts with prior year comparisons 4. Daily Transactions Report 5. Itemized Monthly Transactions 6. Balance Sheet 7. Balance Sheet with prior year comparison 6. Income Statement 9. Income Statement with prior year comparison 10. Departmental Income Statement(s) 11. Departmental Income Statement(s) with prior year comparison 12. Detail report for individual accounts 13. Trial Balance Statement Accounts Receivable 1. Daily Transactions Report 2. Invoices (with or without preprinted forms) 3. Statements (with or without pre-printed forms) 4. Summary Ag Report 5. Detailed Aging Report 6. Itemized Monthly Transactions 7. Detailed Custo Activity Report 8. Summary Customer Account Report ary Aging

Activity report a dominary distance reserved in the provided and a second secon

Payroll 1. Federal Tax Tables 2. State Tax Tables 3. Payroll checks with stubs 4. Payroll Check Register 5. Monthly Payroll Summary 6. Quarterly Payroll Summary 7. General Ledger Transfer Report 6. Detailed Employee File Listing 9. Produces 941 Worksheet 10. Prints annual W-2 Forms

System Requirements: Either CP/M[®] or MS-DOS (PC-DOS) ● Microsoft BASIC ● 64K RAM ● Two disk drives or hard disk ● 132 column wide carriage printer, or an 8½ ″x11 ° printer with compressed print mode (an Epson MX-80 or similar printer).

100% SATISFACTION GUARANTEE No-Risk, 30-day Money-Back Guarantee Order Desktop Accountant and evaluate it yourself for 30 days. Test the

rformance of each program using our comprehensive Sample Data Files to enter and process data, query accounts, print checks and reports, and more. Review the five User's Manuals, hear the Training Tape, read the users' Newsletter, even call our Technical Support Group with your questions. You must be completely satisfied with Desktop Accountant or you may return it in good condition with the Sealed Master Disk UNOPENED (it installs your live data) for a prompt, courteous, complete refund!



The Applesoft Adviser—

```
Listing continued.
   10080
               READ VD$(I,J)
                                                                           10390
                                                                                        RETURN
               NEXT I: RETURN
REM BACKGROUND SUBROUTINE
                                                                           10399
                                                                                        REM BOX FRAME SUBROUTINE
   10090
                                                                            10400
                                                                                        GOSUB 10280
   10099
                                                                                        VTAB V3 - 2: HTAB V4 - 1
               FOR I = 1 TO VV
PRINT VB$:
                                                                            10410
   10100
                                                                                                   LEFT$ (VO$, LEN (VW
   10110
                                                                            10420
                                                                                        PRINT
                                                                           $) + 2);

10430 FOR I = - 1 TO VL(V) + 7

10440 VTAB V3 + I: HTAB V4 - 1

10450 PRINT " ";: HTAB V5: PRINT
   10120
               NEXT I
   10130
               RETURN
               REM MENU WINDOW SUBROUTIN
   10199
           Е
   10200
               GOSUB 10280
               FOR I = - 1 TO VL(V) + 7
VTAB V3 + I: HTAB V4
PRINT VW$;
                                                                           10460 NEXT I
10470 VTAB V3 + I: HTAB V4 - 1
10480 PRINT LEFT$ (VO$, LEN (VW
   10210
   10220
   10230
               NEXT I
   10240
                                                                                    $) + 2);
               RETURN
                                                                            10490
                                                                                        RETURN
  10250 RETURN

10280 V1 = INT ((VH - LEN (VD$(

V,0)) \rightarrow 4) / 2) + 1

10290 V2 = INT ((VH - VN(V) - 6)

/ 2) + 1

10300 V3 = INT ((VV - VL(V) - 7)

/ 2) + 1

10310 IF V1 < V2 THEN 10360

10320 V4 = V2

10330 V5 = V4 + VN(V) + 6

10340 V4 = LEFT$ (V0$ VN(V) + 6
   10250
                                                                                        REM MENU LINE DISPLAY SUB
                                                                            10499
                                                                                    ROUTINE
                                                                           10500
                                                                                        GOSUB 10280
                                                                            10510
                                                                                        VTAB V3: HTAB V1
PRINT " "VD$(V,0)" ";
                                                                            10520
                                                                                   0 PRINT " "VD$(V,0)" ";
0 VTAB V3 + 1: HTAB V1
0 PRINT " LEFT$ (V2$, LEN
(VD$(V,0)))" ";
0 FOK I = 3 TO VL(V) + 2
0 VTAB V3 + I: HTAB V4
0 IF VC = 0 THEN 10590
0 HTAB INT ((VH - LEN (VD$
(V,I - 2))) / 2)
0 PRINT " "MID$ (VD$(V,VL(
V) + 1),I - 2,1)" "VD$(V,I - 2);
                                                                            10530
                                                                            10540
                                                                            10550
   10340 VW$ = LEFT$ (VO$, VN(V) + 6
                                                                            10560
                                                                            10570
   10350 GOTO 10390
                                                                            10580
   10360 V4 = V1
   10370 V5 = V4 + LEN (VD$(V,0)) +
                                                                            10590
   10380 VW$ = LEFT$ (VO$, LEN (VD$
                                                                                    2):
            (V,0)) + 4)
                                                                            10600
                                                                                        NEXT I
```

Listing continued.

nally greater than VN, the number of menus.

On Backgrounds and Windows

We can form the background for the video display simply by filling the screen with strings containing the character(s) we wish to display. These strings need to be defined, so lines 30–39 in the listing assign strings of 40 characters each to the variables V0\$-V9\$. V0\$ and V2\$ should appear just as they do in lines 30 and 32 for any program that uses the menu formatter subroutine.

The subroutine beginning at line 10100 fills the screen with a designated character by assigning the appropriate string to VB\$. VB\$ is printed on the screen 24 times (if VV has a value of 24). On the other hand, before executing a GOSUB 10100, we could change the value of VV to 15, and only 15 lines of the display will be filled in.

Or how about a multiple character background? First set the value of VV to correspond to the number of lines for a given character, then GOSUB 10100 to print those lines on the screen. Change VV (if desired), reassign VB\$ to a different string of characters, and GOSUB 10100 again. We can repeat this process several times, providing a customized background!

An INVERSE command (or, heaven forbid, a FLASH command) before the GOSUB 10100 will change the background completely. For example: VB\$ = V0\$: INVERSE: GOSUB 10100: NORMAL

will fill the screen with white—kind of an inversed HOME.

Once we have painted the background, we must construct a window for the menu by painting a box of appropriate dimensions in the center of the screen, using blanks (for black) or inversed blanks (for white). The trick is determining the VTAB and HTAB positions and the length of the string of blanks to be used.

Figure 3 shows the general format for the menus produced by the menu formatter. The top row is blank, and is followed by the menu title. Row 3 underlines the title (using the "=" sign); row 4 is blank. Then the formatter prints the block of lines defined for that menu's option list, one row per line. At the bottom of the list is an underline and the prompt SELECTION... or CHOICE..., centered on the screen. The bottom row of the menu window is left blank. So if a menu has VL(I) rows of options, the menu window must be VL(I) + 7rows high. With a 24-row screen, this limits the menu to 17 options, which poses no real problem.

If the video screen has VV rows, then the formula:

V3 = INT((VV - VL(I) - 7)/2)

will calculate the top row for the menu window, allowing a VTAB V3 instruction to place the cursor in proper vertical position for printing the menu window. Line 10300 handles this calculation.

For aesthetic purposes, the menu title should be independently centered—without regard to lines in the menu itself. This was one reason for reading the menu title into the VD\$ array separately. However, we use the same algorithm to determine where the menu title should begin printing (V1) and where the menu option lines should begin (V2), and it is essentially the same algorithm used above for calculating V3.

Lines 10280 and 10290 calculate the values for V1 and V2. The longer of these two options (having the smaller value for the left margin, V1 or V2) is used to identify the left margin for the menu window, V4. V5, the location for the right margin (used only by the border routine) also is calculated based on the longer of these values.

The 4 in line 10280 forces two blanks before and after the menu title. The 6 in line 10290 forces space for the option code to the left of the menu line. Finally, the formatter calculates and represents the actual width of the window by the length of blank characters stored in VW\$ (line 10340 or 10380).

The window then is painted over the background by executing the main program's GOSUB 10200 command, which prints the appropriate number of VW\$ lines in sequence. Of course, a FLASH or INVERSE command prior to the GOSUB 10200 produces the appropriate effects on the screen display. To display the menu as black on white, we can use an inverse window.

The Picture Frame

The subroutine at 10400 produces a frame around the window—always of appropriate dimensions, whether the window has been printed or not. On a black background, the subroutine produces a white frame if we issue an INVERSE command prior to using the subroutine. In a white background, we can produce a black frame. Flashing frames also are possible!

The frame subroutine uses the

	Listing continued.	
	10610 VTAB V3 + I + 1: HTAB V1	MENU
	10620 PRINT " " LEFT\$ (V2\$, LEN	11210 DATA ADD NEW CLIENT, DELE
	(VD\$(V,O)))" ";	TE OLD CLIENT
	10630 VTAB V3 + 3 + I: HTAB V4 +	11220 DATA EDIT CLIENT INFORMAT
	4	ION. RECORD TRANSACTION
	10640 PRINT "CHOICE";	11230 DATA GO BACK TO MASTER ME
	10650 VR = 0: GET VR\$	NU
	10660 FOR I = 1 TO LEN (VD\$(V,V	11240 DATA ADERG
	L(V) + 1)	11100 DATA O BLICAMER
	10670 IF VR\$ < > MID\$ (VD\$(V,V	11400 DATA 9, " ! ! GAMES
	L(V) + 1), I, 1) THEN 10690	11410 DATA DONKEY GONG, CHESS
	10680 VR = I:I = 50	11420 DATA STAR SHOOT, HAIRY DE
	10690 NEXT I	AL
- Į	10700 IF VR = 0 THEN 10650	11430 DATA SUB SINKER, PLANE PO
- 8	the second second of the second sec	
	11000 DATA 40,24,5,9	11440 DATA ADVENTURE, TARGET
3	11010 DATA 7, MASTER MENU	PPER 11440 DATA ADVENTURE, TARGET 11450 DATA RETURN TO MENU
		11460 DATA "12345678X"
	11020 DATA "- ACCTS RECEIVABLE	11500 DATA 7, ""
	11030 DATA - ACCTS RECEIVABLE	11510 DATA THIS ILLUSTRATES THA
	11040 DATA - GAMES," "	T THE
	11050 DATA - END THE PROGRAM	11520 DATA MENU FORMATTER NEED
3	11060 DATA MAGX	NOT BE
	11100 DATA 6, MAIL LIST MENU	11530 DATA RESTRICTED TO MENUS.
	11110 DATA ADD NEW NAME, DELETE	TO MENOSE
	OLD NAME	11540 DATA MESSAGES CAN BE DISP
1	11120 DATA EDIT NAME IN FILE, L	LAYED
	IST NAMES	11550 DATA USING THIS SUBROUTIN
	11130 DATA PRINT LABELS, RETURN	E ALSO!
	TO MASTER MENU	11560 DATA " ", PRESS SPACE BAR
	11140 DATA ADELPH	TO CONTINUE
	11200 DATA 5, ACCTS. RECEIVABLE	11570 DATA ""
-	Theor Data S, ACCIDE RECEIVABLE	I IIII DAIA

same formulae (lines 10280 to 10390) the window subroutine uses to determine the placement of the window (or frame) boundaries. If we produce the frame in the same mode (normal, inverse or flash) as either the background or the window itself, it will not be distinguishable in the display.

You may have difficulty creating a frame when using an 80-column board. My 80-column board does not interpret the HTAB ## command properly if the value for ## exceeds 40. Consequently, we cannot use the subroutine as written for menus printed on an 80-column display. In the other subroutines, the values used for HTAB ## are less than 40, so no difficulty arises.

Displaying the Menu

Now that we have filled the screen with the desired background, painted in a window, and (perhaps) framed it, at last we are ready to print the menu information into the window. Recall that if we define VC=1, the menu option lines will be centered on the appropriate row of the display, producing a ragged appearance. If VC is not otherwise defined, these lines will all be left justified, with the longest of the lines centered on the screen.

Subroutine 10500 handles the menu display. First, we call the subroutine at 10280 to be sure we have assigned the proper values to V1, V2, V3 and V4. The subroutine then dis-

plays (line 10520) and underlines (line 10540) the menu title. The menu option lines are displayed one at a time by using a FOR...NEXT loop (lines 10550 to 10600). The horizontal tab for each of these lines is set to V4 unless VC=1, in which case the subroutine executes line 10580, tabbing each line individually based on its specific length.

Line 10620 produces another underline row, and line 10640 prints the prompt CHOICE... beneath the menu. The subroutine obtains the operator's response as VR\$ (line 10650), and compares this variable, character, character by with VD\$(V,VL(V)+1), the sequence of allowed codes for that menu (read in initially from data statements). If it finds a match, it sets VR equal to the loop counter at that point, which also corresponds to the position in the code string at which a match occurred. If the subroutine finds no match, the subroutine cycles back to the CHOICE ... prompt.

This convenient error trap is built right into the menu selection process.

On returning from this subroutine, the program may use the value of VR in an ON VR GOTO ###, ###, ### ... command (see lines 150, 230, 330 and 440). In this way, the key selected by the operator during the menu display forces the program to jump to the appropriate part of the program that corresponds to the function described in the menu.

Lines 100 to 990 in the listing correspond to a sample illustration of various menu display techniques. The master menu ties into each of the other three menus: these in turn tie back to the master menu. In addition, selecting options other than "Return to Master Menu" produces a screen message display handled by the menu formatter just as though it, too, was a menu. You really should give this program a try, if only to see the variety of display features you can easily produce.

Throughout this subroutine, all variables (except I and J) begin with the letter V (for video). The variable v itself identifies which of the five menu/message display blocks are being dealt with at a particular time. By adopting this convention, it is easier to avoid duplicating variables from other parts of the program.

Study the data lines (11000 +)and program lines (100 to 990) to see how the formatter accomplishes each of the demonstrated effects. It should be fairly easy to alter the lines between 100 and 990 to change a menu's appearance. After playing with the possibilities for a while, you may become convinced that lines 10000 to 10710 should become a part of every program you write!

Conclusion

Adding variety to your menu displays and prompting messages may not improve your social life, but it certainly will improve the effectiveness of your programs. Consider this menu formatter as a starting point for creative ideas of your own to enhance the appeal of your software.

Next month I plan to reveal a little of my personal biography to compliment January's issue on cottage industry. Custom Comp fits that description well, and proves that it is possible to make a living from a personal computer. The hours may be long, and many of the experiences along the way may prove frustrating, but controlling one's own destiny can be extremely rewarding. Would I recommend this kind of life to anyone? Join us next month!

ANNOUNCING A REVOLUTION IN APPLE GRAPHICS AND SOUND



THE MAGIC BEHIND THE MIRACLE

There is no question that the new SUPERSPRITE BOARD from Synetix is something of a miracle.

Suddenly, the Apple's graphics capabilities have been pulled from mediocrity and launched into the forefront of today's state-of-the-art graphics explosion. SPRITE GRAPHICS, 16 HI-RES COLORS, 35 VIDEO PLANES, APPLE & SPRITE GRAPHICS TOGETHER, EXTENDED SOUND EFFECTS, VOICE AND MUCH MORE . . . NEVER POSSIBLE ON THE APPLE BEFORE NOW.

Equally amazing are the three special software packages created especially for this board by Don Fudge, aptly titled THE STARSPRITE SYSTEM. The board, without STARSPRITE, would be much like the Apple without any programming language -- STARSPRITE is the key.

By the end of the first sitting with the STARSPRITE SYSTEM, you'll not only be able to perform functions once reserved only for seasoned programmers, you'll also be able to create graphics and animation that, until now, weren't even thought possible on the Apple.

STARSPRITE I is included at no extra charge with the SuperSprite board. This software and extensive manual teaches you how to take command of

the board's graphics, sound, music and voice capabilities and includes three exciting, alterable arcade games.

STARSPRITE II is designed for intermediate programming and contains utilities and tutorials for animation, sound effects, music, scene creation and much more.

STARSPRITE III is a professional programmer's dream-come-true, providing the entire system's source codes, machine language routines, pokes, buffers, collision paths, AmperspriteTM information, etc.

The STARSPRITE SYSTEM is unlike anything yet created for the Apple. For more information dial (503) 345-5202 for a special two-minute recording. Our order number is (503) 345-3043. Call us now to experience the future.



(503) 345-3043 [°] P.O. Box 30160 EUGENE OREGON 97403

Circle 100 on Reader Service card.

Announcing





Super Sprite is an amazing peripheral card that plugs easily into the Apple's expansion slot. It magically transforms your Apple into an exciting entertainment center for colorful and dramatic animation, realistic sound effects and actual speech.

Sprites Galore

Only Super Sprite has multi-plane graphics for life-like 3-D animation. Watch your screen come alive with animated characters (sprites) that flit and fly, intersect and interact, and never get in the way of each other. And sprite action can join standard Apple graphics on the screen at the same time.

Software Support

Every Super Sprite package includes the Ampersprite[™] software language that lets you devise sprites in seconds from the keyboard. Plus sound effects and speech! Or, simpler yet, you can buy a commercial game that's already written around the Super Sprite.


Your computer store should have Super Sprite in stock. If not, ask him to order one for you. Suggested retail is only \$395.



15050 N.E. 95th, Redmond, WA 98052, (206) 881-7110 1-800-426-7412

^w Super Sprite is a registered trademark of Synetix Systems, Inc., 1983.
^w Ampersprite is a registered trademark of Avant-Garde Creations, Inc.

*Apple is a registered trademark of APPLE COMPUTER, INC.



Super Sprite package includes operator's manual, Ampersprite programming utility and demo diskettes.



ladeboncoew

This question has the distinction of being the first received by *in-Cider* for the "Apple Clinic" column. I had hoped for a question with an easy and definite answer. Cleanliness is, however, near to my heart (as readers of my July article will have noticed), so here we go...

Ion or No Ion

I live and work in a 150-year-old brick house, and no amount of cleaning can keep things dust free for very long. My Apple is covered with plastic or cloth whenever it's not in use, but I still see a film accumulate on horizontal surfaces with dismaying rapidity.

Air ionizers are widely advertised not only for their possible health benefits, but for removing particles from the atmosphere, and I have seen a lot of dirt collect on the walls close to one. Considering the expense and hassle of chewed up disks and drive repairs, it might well be worthwhile to spend the \$70 to \$100 generally asked for one of these gizmos.

On the other hand, something that dumps hundreds of millions of ions into the air every minute just might lead to a static discharge situation, causing even worse disk damage. Have you had experience with this particular high-tech dilemma? Thanks for your time and attention.

> Pierce Butler Natchez, MS

Dirt and dust do cause damage to disk drives and disks. In addition, a layer of dust on electrical compo-

The Apple Clinic

by Earle Hancock

A Man of Letters

nents insulates the parts, helping to elevate temperatures. The expansion and contraction of components due to temperature changes is one of the major causes of integrated circuit failure.

Avoiding dust and dirt is a twofold job. The first task is to cover or otherwise protect the equipment. In my work area I use a large lint-free towel to cover the computer, monitor,




Photo. Bird's-eye view of disk drive with arrow pointing to glides.

drives and printer. The towel does not become statically charged like plastic and it can be washed occasionally.

All my disks are stored in covered boxes of one design or another. Flip n' File, Minikas-Ette/10 Library Case and Stor-Ware are examples of commercially available products for storage and safekeeping of disks. Many people use the box the blanks are sold in.

The second task is to eliminate as much dirt and dust from the surrounding area as possible—which brings us to the subject of ionizers.

Research I have seen suggests that negative ions in the air are drastically depleted in the area near a CRT. Other research suggests that low ion levels can have ill effects on humans. Ion generators may, however, produce ozone (a poisonous gas) and a by-product of ion production. No evidence I could find supports the idea of extra static electricity being caused by ion generators. With a mixed review like this—and since I'm not a physician—I could not recommend the use of ionizers.

Some relief for the problem of airborne dust and dirt may be found by using a room air filter. In any case, an anti-static floor pad for your work station is probably a good idea. The pad will help bleed off any static charge that comes in contact with it, preventing static build-up.

Thank you for your letter, Pierce. I hope the answer helps.

I purchased an Apple II Plus several months ago and now find myself with a problem. I am currently on orders for assignment to Germany in February. My problem is the 220 volts, 50 hertz that is used in Europe. I had read that there was a way to convert the Apple to 120/220v, 50/ 60hz but inquiries to dealers and a

Earle Hancock has directed the microcomputer project at Minuteman Regional Vocational School, Lexington, MA, for three years. He has served as an advisor to the Massachusetts Association of Vocational Administrators, and is an active member of the Boston Computer Society and other computer organizations. Address correspondence to him at 6 Birch Road, Wenham, MA 01984.

the new standard



amkey's pro 100 detachable keyboard for apple II * and apple II plus *

The PRO 100 detachable keyboard, with 5 foot cable, sets the new standard for the Apple II and Apple II plus personal computer. It combines the latest in state-of-the-art capacitance keyboard technology with the power and performance of your Apple.

The PRO 100 is a 100 key keyboard that features 3 modes requiring no chip changes. 18 software supported FUNC-TION keys, 25 APPLE BASIC keys and 22 VISICALC keys assist the programmer to access user commands into one key function. This feature reduces user training time and creates a friendlier computer.

The PRO 100 offers horizontal and vertical cursor movement (through all modes), separate number pad with enter key, relocated reset key (soft set) and full 128 ASCII coded keyboard.

The rugged lightweight PRO 100 has automatic repeat, typewriter style con-

figuration, 35 cps typing input and Amkey's highly reliable keyswitch (typically 100 million MCBF).

The Amkey promise....

If you are not completely satisfied with the PRO 100, return it within 10 days, in its original condition and Amkey will refund the purchase price.

The PRO 100 is priced at \$265.00 (tax not included). An optional Upper/lower case chip (rev. 7+) and a Pre-boot Diskette containing: BASIC disk utilities, user friendly menu, keyboard information and a useful word processor and graphics program that demonstrates the programming flexibility of the function keys is

available for \$35.00.



Amkey, Inc. A Subsidiary of American Power Devices, Inc. 220 Ballardvale St., Wilmington, MA 01887 Tel. (617) 658-7800 Telex: 951-206 letter to Apple (unanswered) haven't helped me.

Having been to Europe before, I know that prolonged use of equipment on the transformers available will ruin the equipment. My question is, is there a suitable method or are my fears unjustified for the transition?

Daniel J. Martin Columbus, GA

A power supply consists of a transformer, a rectifier, a filter, a DC regulator and a voltage reference source. The transformer takes the AC line voltage (115 volts for American equipment) and transforms it into the required voltage for the supply output. This secondary voltage is rectified to produce a DC voltage. The rectified voltage must be conditioned, or filtered, to get a smooth DC output, which is sent to the computer for use by the various parts. The Apple power supply is a "switching" type and requires a smaller transformer, but the idea is similar.

Power supplies can be designed to accept 115v, 220v or both, as well as other input voltages of no concern to us here. Apples made for the US market are designed to accept 115v (older models were adaptable for 115v or 220v), and will not work properly on European current (220 volts, 50 hertz). Further, attempting to use that current will damage the power supply and the computer beyond repair. US market monitors also will not function using 220v, 50hz.

Current converters claim to provide the proper voltages and hertz, but I have heard bad reports about their use. A call to Apple International in California confirmed my findings. In fact, they have had at

Circle 381 on Reader Service card. H & W COMPUTER SYSTEMS Bank Street Writer 46.00 Home Accountant 49.00 Format II 95.86 Kinder Comp 22.50 Facemaker 25.50 Master Type 28.50 Hands on Basic 52.00 Zork I , II , III Frogger 28.50 25.50 Zaxxon 28.50 Temple of Apshai 28.50 Repton 28.50 Choplifter 25.50 Lode Runner 22.50 AE 25.50 Dark Crystal 28.50 Word Handler 41.88 List Handler 35.00 MASTERCARD & VISA

(702)727-4274 PO BOX 1207 PAHRUMP,NV 89041 THE HOME PROFESSOR BASIC PROGRAMMING COURSE Use audio cassettes and workbook for greater involvement and concentration.

Circle 354 on Reader Service card.

Create your own classroom environment. Sessions are on variables, disk commands, read and data statements, input,

mands, read and data statements, input, menus, for next loops, simple and multiple arrays, sort and print subroutines, sequential & random files, graphics and more.

Not a tutorial. We cover commands with emphasis on program design, flowcharting, and writing the program.

Learn with examples based on home and business type programs, not dice games or mathematics.

Lessons for Applesoft® Basic with solutions on diskette. Also available: a sample session on cassette.

Home Professor \$69.95 Sample diskette \$5.00 Shipping included MONEY BACK GUARANTEE

Jonesware Computer School Box 5523, Kingwood, Tx. 77339 (713) 358-2364

Applesoft[®] is a registered trademark of Apple Computer, Inc. least one Apple self-destruct recently while plugged into a power converter. My recommendation is not to use them.

Perhaps you could take your Apple and monitor with you and place an ad in the post newspaper offering to exchange your US Apple for a Eur-Apple owned by someone scheduled to come to the US. Remember that

"Once in a while a company's instructions should be ignored."

you will need a monitor and an Apple matched to the type of current you will be using.

In addition to our first few questions from the mail bag, several other problems have come to my attention this month.

Sticky Slide

Once in a while a company's instructions should be ignored. In virtually every Apple or other repair manual are warnings against using lubricants inside the disk drive. Naturally, you wouldn't want to douse the read/write head with your favorite spray squeak remover. Sometimes, however, judicious use of lubricants is the correct solution to a problem.

At least twice in the last four months I have worked on disk drives that were not working solely because the read/write head mechanism could not move freely on the glides that support it (see photo, with arrow pointing to glides). Careful application (use a lint-free sponge-tipped applicator) of a silicon-based lubricant to the glides will allow the mechanism to slide easily.

Diagnosing this problem can be tricky. The drive may appear to be working correctly, but may fail at any point during boot or other operations requiring read/write head movement. If you remove the drive cover and observe the read/write head mechanism during operation, you will see the ball bearing connected to the read/write head tray jump out of its track (an eccentric circle carved into the plastic disk under the read/write tray). That plastic disk is attached to the stepper motor and is the device that positions the head.

As with all things technical, Mur-

"The law that seems most appropriate is: 'All things are possible except skiing through a revolving door.' "

phy's Laws on Technology apply here also. The law that seems most appropriate is: "All things are possible except skiing through a revolving door."

Institutional Repair

Several businesses and schools have asked for help in keeping their equipment in good working order. The key to improved maintenance and lower repair costs is to have an "in-house" repair person who regularly deals with repair problems. This person does not have to be a technician, but should be interested in technical things, know how (or be willing to learn how) to operate a multimeter and be able to do some light soldering and chip swapping. Anyone who occasionally builds electronic kits qualifies nicely. If such a person does not exist in your organization, find someone willing to coordinate repairs done by outside repair contractors.

The "in-house" repair person (IHRP) should act as an intermediary between employees of the company and repair persons from the outside. The IHRP quickly will learn to solve the easier problems. Further, the IHRP quickly will identify those machines requiring more attention, and probably will offer solutions either to the operators who may need refresher training, or the outside service person who may be unaware of special conditions existing within.

The sole person responsible for repair and maintenance will likely consider that the equipment belongs to him/her. I know of no better way to ensure well maintained equipment.

The Apple 500

Advertisements for peripherals all read similarly: "Just plug it in and the rest is child's play." Recently, I plugged in a peripheral card for a remote controlled robot. Everything was installed properly but the robot refused to work. After some fumbling around I decided to remove the other peripheral cards. With the power off, I removed the RAM card, modem, and printer cards. Then the robot worked, maneuvering about the room and delighting an audience of computer campers gathered about.

Why would the robot fail to oper-

ate with other peripherals installed? Examination of the software driver gave no clue, but the circuit diagram did. The radio control hardware requires 270 ma (milliamp) of current. The Apple power supply is rated at 500 ma for all slots, so the robot's card was using more than half the available 5-volt supply—leaving 200 to 300 ma for the other peripheral cards to share.


When a power supply is asked to deliver more than its rating, the voltage output will drop below usable levels. In a sense, the Apple was experiencing an internal brownout.

Do you have a problem with your Apple? Share it with me. I may be able to save you time and money. Send a self-addressed, stamped envelope to Earle Hancock, 6 Birch Road, Wenham, MA 01984.

I look forward to hearing from you. ■



(C.O.D. Orders ONLY 813/797-7815)



Ed Knobloch, Advertising Director 1515 Broadway, New York, NY 10036 212-719-6572

A CBS PUBLICATION December 1983 Čider 175

Hints 'n' Techniques

Where Is It?

by Paul M. Danzer

hen I first got my Apple II Plus it came with four small books that covered the computer, disk drives and monitor. Shortly thereafter I added a Z-80 processor in the form of the SoftCard Premium Pac and the number of books grew to seven. Two months after that the masochism inherent in us all apparently drove me to get involved with Z-80 assembly language and the number of books then totalled 12.

As if this were not bad enough, I found I could intermix Z-80 assembly language and 6502 assembly language, but the penalty was three more books. The challenge now was not working on the keyboard or writing software, but finding something-anything-in the books.

Particularly frustrating were the used and usable locations in memory. Scattered through the pages were Apple memory maps, CP/M memory maps, IOBYTES, cryptically forbidden locations noted as "occasional scratchpad use," and similar notes and warnings.

Since the primary problem was now one of library research rather than computer work, I compiled a table of all known addresses while

operating under CP/M, version 2.23-the popular "60K version." I resolved my occasional conflicts of information (of course, all of these books don't agree) by using the utility DDT and examining either a memory dump or listing.

In one case the table may confuse you. All the references show the start of FBASE as CC00 but my machine jumps to CB00. Sorry, you can't expect me to resolve all of the problems.

I hope my table helps other wouldbe assembly language programmers. Anyway, at least now I can get back to writing software.

Reference

			References
,	Compendium o or I shot a vect It landed in I now kno	or in the air memory—	 Microsoft SoftCard System (for Apple II)—Installation and Op- eration Manual (Version 2.23). This is the book referred to in the table as "CP/M 60 manual." As above for Version 2.0.
MAJOR AREA System Parameters	ADDRESS (hex) 0000 0001 0002 0003 0004 0005	USE/NOTES Boot BIOS ENTRY (LOW BYTE) BIOS ENTRY (HIGH BYTE) IOBYTE (pg. 163, CP/M manual) Currently logged disk drive BDOS (entry to FDOS, holds	 Osborne CP/M User Guide by Thom Hogan (Osborne/McGraw- Hill, Microsoft/SoftCard Edi- tion). 8080/8085 Assembly Language Programming (Intel Corp. man- ual number 9800940). CP/M Assembly Language Pro- gramming by Ken Barbier (Pren- tice-Hall).
н , , К.	0006 0007 0008–005B 005C–007C 007D–007F 0080–00FF	jump to FBASE) Holds value of FBASE (LOW BYTE) CB00 for CP/M 60 (HICH BYTE) Interrupt, scratch, and reserved areas Default file control block Default random record position Default location for disk I/O =	 Using CP/M by Fernandez and Ashley (Wiley and Sons). 8080/8085 Assembly Language Programming by Fernandez and Ashley (Wiley and Sons). 8080/Z80 Assembly Language by Alan Miller (Wiley and Sons).
8		Table continued.	Write to Paul M. Danzer, 2 Dawn Road, Nor- walk, CT 06851.

Hints 'n' Techniques



Full duplex with EIA RS-232 protocol Baud rates up to 19,200 Expansion to 16 ports by cascading Peripheral ports may be configured by user software One year warranty



• MODEL 524\$249.00 same as model 524 except has 256 byte rx/tx buffers per port MODEL 524 D \$269.00 same as model 524, plus continuous polling of each peripheral device for data transfer requests. The device is automatically connected when its 'turn comes up. ON, BUSY and OFF messages are sent to the peripheral device Other models available - Contact us or your dealer for additional information

39520

BAY TECHNICAL ASSOCIATES, inc.

HIGHWAY 603, P.O. BOX 387 ST. LOUIS, MISSISSIPPI 395 [601]467-8231

BAY ST

0100 Start of TPA C3FF End of TPA Start of CCP C400 End of CCP CAFF Start of FDOS = BDOS + BIOS BDOS **CB00** BIOS **DA00** DFFA-DFFF E000-EFFF Start 6502 F000 stack/zero page F045 F046 F047 F048 F048 End 6502 stack/zero page F1FF Start I/O config block F200 F200-F27F F280-F2FF F300-F37F F380-F395 F396-F3A0 F3A1-F3AB F3AC-F3B7 F3B8

Table continued.

MAJOR AREA

End I/O config block

F400-F7FF **FA03 FA06 FA09** FA0C FAOF **FA12**

F3B9-F3BF

F3C0-F3DA

F3DE-F3DF

F3E0-F3FF

F3FF

FA15

ADDRESS (hex) **USE/NOTES**

> initial default DMA address, page 107,8 of CP/M 60 manual TBASE

CBASE

FBASE

6502 vectors Apple memory map I/O. Note call 6502 by reference to address E400

6502 A register pass area 6502 Y register pass area 6502 X register pass area 6502 P (status) register pass area 6502 stack pointer function

User patch area slot 1 (printer interface-see page 161,2 of CP/M 60 manual) User patch area slot 2 User patch area slot 3 (80-column card) I/O vector table Software screen function tablesee page 155 of CP/M 60 manual Hardware screen function tablealso page 155 Keyboard definition table Number of disk controllers Card type table (see page 173 of CP/M 60 manual) 6502 and Z80 mode switching and vectors, such as F3D0 which holds addresses of 6502 subroutines to be called. Z80 address of softcard (LOW BYTE-HIGH BYTE) 6502 reset and other vectors

Apple screen memory **BIOS** entry Console status (test CON:) Console input (CON: input one character) Console output (CON: output one character) LST: output PUN: output **RDR:** output • 10

Great Hexpectations

by John Szasz

ost people shy away from binary notation, but in fact it can be easy to learn, especially if you already know hex. The binary digits are 0 and 1 representing the quantities zero and one. If you want to represent a greater quantity, then you must use more digits. This same pattern is found in hex, where if you want a number greater than F then you start using more digits and, of course, in decimal where the cutoff point is nine.

In binary the quantity two is represented by 10. Three is 11, because 01 + 10 = 11. Do you see how this works? See Figure 1, the BINEX Chart, for hex and binary representations of the quantities zero through fifteen.

BINEX (see the Listing) is a program that tests how well you know your hex to binary conversions. You are given a hex or binary number, and then must provide the equivalent. You may peek at the BINEX Chart for help by pressing P.

After 20 (decimal) questions, the number you got correct is presented in a display that also includes the conversions you missed and how many times you peeked at the chart. See Figure 2 for a sample display.

The menu for BINEX (Figure 3) is

John Szasz resides at 55 (or 37 or 110111) West Stone Ave., Fairfield, IA 52556. You can write to him there.

10 REM

SET UP BINEX

GOSUB 80:NL = 1: DIM BI\$(15), HE\$(15),WR\$(20),AN\$(20): FOR X = 0 TO 15: READ BI\$(X): NEXT : FOR X = 0 TO 15: READ HE\$(X): NEXT : GOTO 130 20 30 REM

SOME SUBROUTINES

- VTAB 24: PRINT " TAB 24: PRINT " <<< PRESS A KEY TO CONTINUE >>>";: POKE 40 49168,0: GET E\$: RETURN IF P\$ = "H" THEN Q\$ = Q\$ + HE 50
- \$(2) :A\$ = A\$ + BI\$(2) : RETURN
- 60 Q\$ = Q\$ + BI\$(Z) :A\$ = A\$ + HE\$ (Z): RETURN REM 70

BINEX INSTRUCTIONS

- HOME : HTAB 11: PRINT "BINEX INSTRUCTIONS": PRINT : PRINT 80
- INSTRUCTIONS": PRINT : PRINT "BINEX TESTS YOUR KNOWLEDGE OF BINARY TO": PRINT "HEXADE CIMAL AND HEXADECIMAL TO BIN ARY ": PRINT "CONVERSIONS." PRINT : PRINT "THE TRICK IN M ASTERING BINEX IS TO LEARN"; : PRINT "THE FIRST 16 BINARY NUMBERS AND THEIR"; PRINT " HEXADECIMAL EQUIVALENTS, ALL OTHER "; PRINT "NUMBERS ARE JUST MORE NIBBLES ADDED ON. 90 JUST MORE NIBBLES ADDED ON.
- PRINT : PRINT "YOU CAN SET T HE NUMBER OF NIBBLES TO A": PRINT "MAXIMUM OF 4. YOU MAY ALSO PEEK AT THE": PRINT "BINEX C HART DURING TESTING BY ENTER ING": PRINT "/P/ INSTEAD OF 100

THE ANSWER YOU DON'T KNOW" PRINT : PRINT : HTAB 17: PRINT "ENJOY!": GOSUB 40: RETURN 110 120 REM

RINEX MENU

- 130 HOME : PRINT "COPYRIGHT (C) 1983 JOHN SZASZ "; PRINT : PRINT "BINEX": PRINT : PRINT : PRINT "SET AT ";; INVERSE : PRINT NL;: NORMAL : PRINT " NIBBLE S". PRINT S" : PRINT
- PRINT "(H) HEXADECIMAL -> BI NARY ": PRINT "(B) BINARY -> HEXADECIMAL": PRINT "(S) SE T NUMBER OF NIBBLES": PRINT 140 "(P) PEEK AT BINEX CHART": PRINT "(I) INSTRUCTIONS": PRINT "(G) QUIT'; PRINT ; PRINT ; PRINT "CHOOSE ONE :";; GET P\$ IF P\$ = "H" OR P\$ = "B" THEN
- 150 220
- 160 170
- IF P\$ = "S" THEN 290 IF P\$ = "P" THEN GOSUB 320 IF P\$ = "Q" THEN HOME : PRINT 180 "BYE": END "I" THEN GOSUB 80 190 IF P\$ =
- GOTO 130
- 210 REM
- THE TEST
- 220
- BS = "P" THEN GOSDB 320T HONE : PRINT 06;1 HTAB 17: INPUT "=";B\$:P = P + 1 IF AS = BS THEN VTAB PEEK (37): HTAB 35: PRINT "RIGHT" : PRINT :C = C + 1: NEXT : GOTO 230 250
- VTAB PEEK (37): HTAB 35: INVERSE 240

Program listing. BINEX.

: PRINT "WRONG": NORMAL : PRIN'

- : PRINT "WRONG": NORMAL : PRINT :W = W + 1:WR\$(W) = Q\$:AN\$(W)) = A\$: NEXT X PRINT : PRINT C;" CORRECT OU T OF 20": FOR X = 1 TO 1000: NEXT : PRINT : IF C < 20 THEN PRINT "THESE ARE THE ONES Y OU MISSED!": PRINT : FOR X = (T O W. OPLINT WROYC): TAP 250 PRINT 1 TO W: PRINT WR\$(X) ;: HTAB 17: PRINT "= ";: PRINT ANS(X
 -) : NEXT
- PRINT : IF P (> 0 THEN PRINT "YOU PEEKED AT THE CHART ";P " TIMES" : PRINT "COUNT OF COUNT 260 GOSUB 40: GOTO 130 270
- 280 REM

SET NUMBER OF NIBBLES

- 290 HOME : PRINT "SET NUMBER OF NIBBLES": PRINT : PRINT "PRE SS A NUMBER BETWEEN 1 AND 4 ";: GET P\$: IF VAL (P\$) < 1 OR VAL (P\$) > 4 THEN 290 VAL (P\$): GOTO 130 300 NL =
- 310 REM
 - PEEK AT BINEX CHART 320 HOME : HTAB 15: PRINT "BINEX CHART": PRINT : PRINT : FOR A = 0 TO 15: HTAB 9: PRINT H E\$(A);: HTAB 31: PRINT BI\$(A): NEXT : GOSUB 40: RETURN 330 REM

CONVERSION TABLES

340 DATA *0000*,*0001*,*0010*,* 0011*,*0100*,*0101*,*0110*,* 0111*,*1000*,*1001*,*1010*,* 1011*,*1100*,*1101*,*1110*,* 350 DATA *0*,*1*,*2*,*3*,*4*,*5 ",*6*,*7*,*8*,*9*,*A*,*B*,*C ",*D*,*E*,*F"

-Hints 'n' Techniques-

straightforward. Pressing H or B starts the testing, S prompts you to set the number of hex digits to work with. P for peeking at the chart appears here, as well as the option to look at the instructions with I, or to quit by pressing Q.

When you get bored with only one hex digit, set the number of nibbles to the maximum of four (16 bits). This is where you really have to know your

"After 20 (decimal) questions, the number you got correct is presented."

stuff. Just remember that if you treat the nibbles separately you shouldn't have much trouble.

BINEX

SET AT 2 NIBBLES

- (H) HEXADECIMAL -> BINARY
- (B) BINARY -> HEXADECIMAL (S) SET NUMBER OF NIBBLES
- (P) PEEK AT BINEX CHART
- (I) INSTRUCTIONS
- (Q) QUIT

CHOOSE ONE :

Figure 3. The menu.

(619) 744-8546



BINEX CHART 0 1 23 45 6 7 8 9 A в С D E <<< PRESS A KEY TO CONTINUE >>> Figure 1. The BINEX Chart.

DD	= 1 1 0 1 1 1 0 1	RIGHT				
89	= 10111001	RIGHT				
B5	=10110101	RIGHT				
71	=01110001	RIGHT				
18	=00011101	WRONG				
A9	=10101001	RIGHT				
17 CORRECT OUT OF 20 THESE ARE THE ONES YOU MISSED!						
42 C9 1B	= 010000 = 1100100 = 000110	01				
YOU PEEKED AT THE CHART 2 TIMES						
<						
Figure 2. A test results display.						

Circle 301 on Reader Service card.

DOS Problem Solved

by Mort Butler

My APPLE III and I do not seem to get along very well. In emulation mode, I was writing an Apple II program, including a menu; at the end of each of the choices, that subprogram was supposed to run and then automatically return to the menu. At the end of each subprogram, I added a line such as: 900 PRINT D\$; "RUN MENU" (D\$ = control-D). This only ended the subprogram without going back to the menu on my disk.

After reading the DOS manual in detail for hours, I finally tripped over

the fact the DOS must see a carriage return *prior* to asking it to do some-

"This only ended the subprogram without going back to the menu on my disk."

thing. The carriage return is ASCII character #13. Therefore I used a

Circle 73 on Reader Service card

CHR\$(13) + CHR\$(4) and DOS recognized the request and returned to the disk menu. It seems that when you are asking DOS to do something in the first program run or the HELLO boot program, it will do it—but if you ask DOS to find another program and run it then ask it to do something else, it will not do it without first seeing a carriage return.

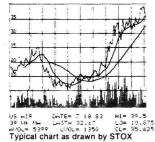
Address correspondence to Mort Butler, 93906 Longstaff Drive, Houston, TX 77031.

Circle 132 on Reader Service card.

STOCK MARKET ANALYZER FOR THE SMALL INVESTOR

STOX, a complete, self-contained data base system, provides the small investor with the ability to create and maintain a personalized data base of stock and commodity prices. This powerful system contains all the features necessary for complete control, yet is still fast and userfriendly. Unique data file format downloads up to 12 stocks into RAM in just 12 seconds for instant review without time-consuming data access. Compatible with most printers for data and charts.

Enter data manually or order historical data disks from the Mail-In-Modem[™] by Stockware Systems. Data is available for individual stocks at economical prices. Please write for complete information on both STOX and the Mail-In-Modem.



STOX (2 disks & manual) .. \$95 Manual Only (full credit toward purchase) \$15

STOCKWARE SYŞTEMS 9837 Folsom Blvd. Suite J309 Sacramento, CA 95827

Requires Apple®][+ or][e, 48K RAM and DOS 3.3

To order, send cashiers check or money order for next day shipment. Personal checks require 2 weeks to clear. Shipping/handling charge included in price. COD orders accepted, add \$3.00. California residents add 6% sales tax.

Apple is a trademark of Apple Computer, Inc.



PROTECT YOUR APPLE* KEYBOARD

WITH



Confidential Text Files

by Chester H. Page

Sequential text files are very convenient for storing information, but there is often a need (or at least a desire) to keep such information confidential. The obvious way to protect it is to encipher the text, converting each character with an EOR operation with a "code byte." Since EOR (exclusive or) is reversible, subjecting the encoded material to the same operation will decode it.

Not all bytes are suitable for EOR encoding. We must avoid 00, the end of record and cannot use a hi-bit removal because it would be restored on printing back to the disk. It is de-

"We must avoid 00, the end of record and cannot use a hi-bit removal."

sirable to use ordinary capital letters for entering code bytes, because they can be entered from the keyboard on demand. All these conditions can be met by accepting any typed character and then forcing its hex representation into the form \$7X by operating on it with AND #\$0F followed by ORA #\$70.

The program in the listing loads a text file from a disk, requests the code key, enciphers the text, and requests the name under which the encoded

Address correspondence to Chester H. Page, 15400 Layhill Road, Silver Spring, MD 20906.

Circle 302 on Reader Service card.



FOR THE APPLE COMPUTER

The Lock-It-Up systems are sophisticated, menu driven copy-protection and duplication utilities for the Apple II Computer. They feature several levels of protection which make standard diskettes uncopyable by even the most sophisticated nibble copy programs currently available.

- · All sectors on the diskette can still be used.
- Data files can be loaded and/or saved to either the protected diskette or an unprotected diskette.
- Memory will be cleared and the disk will reboot if the reset key is pushed.
- The copying systems support up to 14 disk drives.
- · Complete data-verification is optional during copy.
- Sequential serial numbers are assigned to each diskette produced by the system
- Master diskettes created with the system contain an I.D. stamp that you select. The I.D. stamp must be correctly specified before any diskettes can be duplicated. This prevents other Lock-It-Up owners from copying your diskettes.
- Extensive support is provided should you have any problems or special needs.
- Our system is supported by numerous disk copying services should you need a large quantity of diskettes duplicated.

Either system is available for \$225, which includes three diskettes, an informative manual, and a non-exclusive license to copy as many diskettes as needed.

ORDER NOW! Call collect for COD, Mastercard or Visa orders DEALER INQUIRIES INVITED



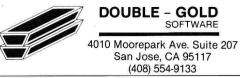
DOS VERSION:

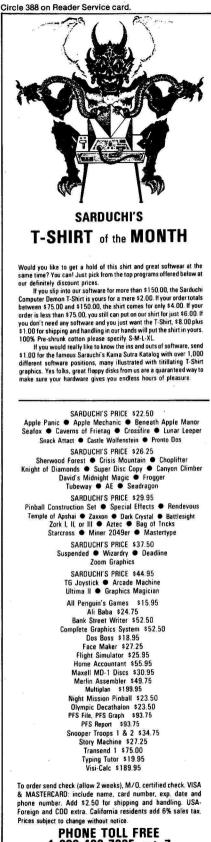
- Any standard DOS 3.3 diskette can be protected.
- DOS command names can be changed and/or deleted.
- Autorun can be used to prevent the listing of a program or the use of any basic commands outside of a program.
- A faster DOS can be used in order to decrease disk access time by up to 50%!

REQUIRES: 48K Apple II or II+ with Applesoft in ROM or language system and at least two disk drives.

PASCAL VERSION:

- Any standard Apple Pascal 1.1 diskette can be protected.
- Files may be transferred to a standard Pascal diskette, but they will
 not run unless they are on the protected diskette.
- Easily added to any program by use of a Regular Unit.
- Compatible with Apple Fortran.
- **REQUIRES:** Apple Pascal and at least two disk drives.







-Hints 'n' Techniques-

	14	:ASM	_	_	_		Program	Listi	ng. Encoder.
						1000 1010			**************************************
						1020	* CHET	PAG	E, MARCH 1983 ¥
	*					1030 1040	******		**************************************
						1050		.TF	ENCODER
		FDED- FD0C-					COUT .E RDKEY .		
		FD6F-				1080	GETLN .	EQ \$	FD6F
		FD8E- 0200-				1100	CROUT . BUFF .E	Q \$2	00
		0075-				1110	CURLIN	.EQ	\$75
		AAB6- 0006-				1130	LANG .E YSAV .E	Q \$0	6
		000A-				1140	STORE .	EQ \$	90A
		0004- 0033-				1160	PRT .EQ	.EQ	\$33
		0300-				1170	REENTRY	.EQ	t \$3D0
		9D5A- 00D8-				1190	ERRHNDL	G.EQ	\$D8
		00D9-				1200	RUNMODE	E .EQ	\$D9
		FC22- 0024-				1220	CH .EQ	\$24	
		0025- FC58-				1230	CV .EQ HOME .E	\$25	°C58
		0800-				1250		LDA	#\$40
		0802- 0805-	8D	B6		1260			LANG LANG = FP CURLIN+1 RUNNING PROGRAM
		0807-	A9	06		1280		LDA	#\$06
		0809- 0808-	85	33		1290 1300			PROMPT NOT DIRECT MODE #\$80
		080D-	85	D9		1310		STA	RUNMODE INSURANCE
		080F- 0811-				1320 1330			ERRFLAG SET ERROR FLAG #CLOSEF CLOSE FILE ON END OF DATA
		0813-	8D	5A	9D	1340		STA	ERRHNDL
		0816- 0818-				1350 1360			/CLOSEF ERRHNDL+1
		081B-	A9	00		1370		LDA	#0 INIT TEXT POINTER
		081D- 081F-	A9	95		1380 1390			STORE #\$95
	×	0821-	85	0B		1400		STA	STORE+1
		0823- 0825-	A2	EЗ		1410 1420		LDY	#MON SET UP MON I,0 /MON
		0827-	20	36	09	1430		JSR	PRINT
		082A- 082D-	20	51	08	1450		JSR JSR	HOME ASK REQUEST INPUT FILE NAME
		0830-	20	79	08	1460		JSR	OPENF
		0833- 0836-	4C	9A	08	1480		JMP	READF LOAD
		0839-	20	EE	08	1490	CDSK	JSR	CODASK ENCODE
		083C- 083F-	20	58	FC	1510		JSR	HOME
×.		0842-	20	51	08	1520		JSR	ASK REQUEST OUTPUT FILE NAME
		0845- 0848-	20	8F	08	1540		JSR	OPENF WRITEF
		084B-	20	СВ	08	1550		JSR	SAVE REENTRY
		084E- 0851-	A9	0A	లత	15-9	ASK	LDA	#\$0A REQUEST FILE NAME
		0853-	85	25		1580 1590		STA	
		0855- 0857-	85	24		1600		STA	СН
		0859- 085C-	20	22	FC			JSR	VTAB #MENU
		085E-	AØ	09		1630		LDY	/MENU
		0860- 0863-	20	36	09	1640		JSR	PRINT GETLN GET NAME
		0866-	E8			1660		INX	
		0867- 0869-	A9	00		1670		LDA	#0 NAME,X END MARK
		0860-	CA			1690		DEX	
		086D- 0870-	BD	00					BUFF,X NAME,X
		0873-	CA			1720		DEX	
		0874- 0876-	E0	FF		1730 1740		CPX BNE	#\$FF .1
		0878-	60			1750		RTS	
		0879- 0878-				1760 1770	OPENF		#OPEN /OPEN
8		087D-	20	36	09	1780		JSR	PRINT
	1.94	0880-	20	49	09	1790		JSR	PR.NM Listing continued.

material is to be filed. The code key is any sequence of characters that can be remembered at decoding timefor example, the operator's name.

The built-in MON I,O allows the user to check the input text and to observe the output. The encoded file sometimes seems short (on the screen) because many characters are converted to nonprinting control characters.

The program is run by Brunning ENCODER, or by calling 2048 with ENCODER loaded.

SAVE UP TO 40%

TOLL FREE ORDER LINE

No Hidden Charges

No Charge for Credit Cards

SILICON VALLEY

Word Handler/List Handler

package \$75.00

SYSTEMS

No Shipping Delay for Personal Checks

AVANT-GARDE CREATIONS	INFOCOM
HIRES Computer	Deadline
Golf \$21.00	Starcross
HIRES Computer	Suspended .
Golf 2 25.00	The Witness
Jump Jet 21.00	Zork I, II, & I
BEAGLE BROTHERS	INTELLIGEN
Alpha Plot \$28.00	Ken Uston's
Aplle Mechanic 21.00	Blackjack
Beagle Bag	LIGHTNING
Double Take 25.00	Master Type
Flex Text 21.00	MICROLAB
Frame Up 21.00	Miner 2049e
Pronto DOS 21.00	MICROSOFT
Tip Disk #1 15.00	Adventure
Typefaces	Olympic Dec
	Typing Tutor
BRODERBUND AE \$25.00	MUSE
Arcade Machine 42.00	Castle Wolfe Caverns of F
Bank Street Writer 48.00	Robot War
Choplifter 25.00	Three Mile I
Gumball 21.00	Titan Empire
Lode Runner	ODESTA
Midnight Magic 25.00	Checkers
Ouestron	Chess 7.0
Questron	Odin
Serpentine	OMEGA MIC
Spare Change 25.00	Inspector Locksmith 4
Star Blazer 23.00	
BUDGECO	Night Falls Watson
Pinball Construction Set \$28.00	ORIGIN SYS
Raster Blaster 21.00	Exodus: Ulti
CALIFORNIA PACIFIC	
Ultima \$28.00	QUALITY SO Ali Baba
	Bag of Trick
CONTINENTAL SOFTWARE The Home	Beneath App
Accountant \$53.00	Fastgammor
DATAMOST	SENSIBLE S
Aztec \$28.00	Sensible Spe
Bilestoad 28.00	Super Disk (
Casino 28.00	PENGUIN SO
Conquering Worlds 21.00	Complete Gr
Mating Zones	System Coveted Mirr
Pig Pen 21.00	Crime Wave
Snack Attack 21.00	Graphics Ma
Swashbuckler 25.00	Minit Man .
Thief 21.00	Pensate
And the second section of the second	
DATASOFT	Pie Man
Canyon Climber \$21.00	(The) Quest
Canyon Climber \$21.00 Micropainter 25.00	(The) Quest Short Cuts
Canyon Climber \$21.00 Micropainter	(The) Quest Short Cuts . Special Effe
Canyon Climber \$21.00 Micropainter 25.00 Zaxxon 28.00 DATA TREK	(The) Quest Short Cuts . Special Effect Spy's Demis The Spy Stri
Canyon Climber	(The) Quest Short Cuts Special Effec Spy's Demis The Spy Stri Thunderborr
Canyon Climber	(The) Quest Short Cuts . Special Effect Spy's Demis The Spy Stri
Canyon Climber	(The) Quest Short Cuts Special Effec Spy's Demis The Spy Stri Thunderborr
Canyon Climber	(The) Quest Short Cuts Special Effec Spy's Demis The Spy Stri Thunderborr
Canyon Climber	(The) Quest Short Cuts Special Effec Spy's Demis The Spy Stri Thunderborr
Canyon Climber \$21.00 Micropainter 25.00 Zaxxon 28.00 DATA TREK \$28.00 Budy and the second secon	(The) Quest Short Cuts Special Effec Spy's Demis The Spy Stri Thunderborr
Canyon Climber \$21.00 Micropainter 25.00 Zaxxon 28.00 DATA TREK Maze Craze Maze Craze \$28.00 EDU-WARE Algebra 1-4 Algebra 5 & 6 35.00 Compu-Read 21.00 Decimals 35.00 Fractions 35.00 Prisoner 2 25.00	(The) Quest Short Cuts Special Effec Spy's Demis The Spy Stri Thunderborr
Canyon Climber \$21.00 Micropainter 25.00 Zaxxon 28.00 DATA TREK Maze Craze Maze Craze \$28.00 EDU-WARE Algebra 1-4 Algebra 5 & 6 35.00 Compu-Read 21.00 Decimals 35.00 Fractions 35.00 Prisoner 2 25.00 Rendezvous 28.00	(The) Quest Short Cuts Special Effec Spy's Demis The Spy Stri Thunderborr
Canyon Climber \$21.00 Micropainter 25.00 Zaxxon 28.00 DATA TREK Maze Craze Maze Craze \$28.00 EDU-WARE Algebra 1-4 Algebra 5 & 6 35.00 Compu-Read 21.00 Decimals 35.00 Fractions 35.00 Prisoner 2 25.00 Rendezvous 28.00 EPYX EPYX	(The) Quest Short Cuts Special Effec Spy's Demis The Spy Stri Thunderborr
Canyon Climber	(The) Quest Short Cuts Special Effec Spy's Demis The Spy Stri Thunderborr
Canyon Climber	(The) Quest Short Cuts Special Effer Spy's Demis The Spy Stri Thunderborn Transylvania
Canyon Climber	(The) Quest Short Cuts Special Effer Spy's Demis The Spy Stri Thunderborn Transylvania
Canyon Climber \$21.00 Micropainter 25.00 Zaxxon 28.00 DATA TREK Maze Craze Maze Craze \$28.00 EDU-WARE Algebra 1-4 Algebra 5 & 6 35.00 Compu-Read 21.00 Decimals 35.00 Fractions 35.00 Prisoner 2 28.00 Rendezvous 28.00 EPYX Crush, Crumble & Chomp \$21.00 Hellfire Warrior 28.00 Temple of Apshai 28.00	(The) Quest Short Cuts Special Effer Spy's Demis The Spy Stri Thunderborr Transylvania Ordering MasterCa California
Canyon Climber	(The) Quest Short Cuts Special Effer Spy's Demis The Spy Stri Thunderborn Transylvania
Canyon Climber \$21.00 Micropainter 25.00 Zaxxon 28.00 DATA TREK Maze Craze Maze Craze \$28.00 EDU-WARE Algebra 1-4 Algebra 5 & 6 35.00 Compu-Read 21.00 Decimals 35.00 Fractions 35.00 Prisoner 2 28.00 Rendezvous 28.00 EPYX Crush, Crumble & Chomp \$21.00 Hellfire Warrior 28.00 Temple of Apshai 28.00	(The) Quest Short Cuts Special Effer Spy's Demis The Spy Stri Thunderborr Transylvania Ordering MasterCa California
Canyon Climber \$21.00 Micropainter 25.00 Zaxxon 28.00 DATA TREK Maze Craze Maze Craze \$28.00 EDU-WARE \$28.00 Algebra 1-4 \$28.00 Compu-Read 21.00 Decimals 35.00 Fractions 35.00 Prisoner 2 25.00 Rendezvous 28.00 EPYX Crush, Crumble & Chomp Crush, Crumble & Chomp \$21.00 Hellfire Warrior 28.00 HALL LABS Sheila Sheila \$20.00 Super Taxman 2 20.00	(The) Quest Short Cuts Special Effer Spy's Demis The Spy Stri Thunderborr Transylvania Ordering MasterCa California
Canyon Climber \$21.00 Micropainter 25.00 Zaxxon 28.00 DATA TREK Maze Craze Maze Craze \$28.00 EDU-WARE \$28.00 Algebra 1-4 \$28.00 Compu-Read 21.00 Decimals 35.00 Fractions 35.00 Prisoner 2 25.00 Rendezvous 28.00 EPYX Crush, Crumble & Chomp \$21.00 Hellfire Warrior 28.00 Temple of Apshai 28.00 HA.L. LABS Sheila Sheila \$20.00	(The) Quest Short Cuts Special Effer Spy's Demis The Spy Stri Thunderborn Transylvania Ordering MasterCa California on a parti
Canyon Climber. \$21.00 Micropainter 25.00 Zaxxon 28.00 DATA TREK Maze Craze Maze Craze \$28.00 EDU-WARE \$28.00 Algebra 1-4 \$28.00 Compu-Read 21.00 Decimals 35.00 Fractions 35.00 Prisoner 2 25.00 Rendezvous 28.00 EPYX Crush, Crumble & Chomp Crush, Crumble & Chomp \$21.00 Hellfire Warrior 28.00 Fyshai 28.00 Hellfire Warrior 28.00 HALL LABS Sheila Sheila \$20.00 Super Taxman 2 20.00 HAVDEN SOFTWARE \$25.00 ORCA/M 70.00	(The) Quest Short Cuts Special Effer Spy's Demis The Spy Stri Thunderborr Transylvania Ordering MasterCa California
Canyon Climber \$21.00 Micropainter 25.00 Zaxxon 28.00 DATA TREK Maze Craze Maze Craze \$28.00 EDU-WARE Algebra 1-4 Algebra 5 & 6 35.00 Compu-Read 21.00 Decimals 35.00 Fractions 35.00 Prisoner 2 25.00 Rendezvous 28.00 EPYX 28.00 Hellfire Warrior 28.00 Hellfire Warrior 28.00 Hellfire Warrior 28.00 HALL LABS \$20.00 Sheila \$20.00 HAYDEN SOFTWARE Go Go \$25.00	(The) Quest Short Cuts Special Effer Spy's Demis The Spy Stri Thunderborn Transylvania Ordering MasterCa California on a parti

line	Adv Adv Adv Adv Adv Adv Adv Adv Adv Adv
r 2049er \$28.00 cosoFT nture	Cro Dra Fro Jav
ng Tutor II 20.00 E e Wolfenstein \$21.00	Lea Ma Sar Sof
t War	Thr Tro Ulti The Scr
kers \$35.00 s 7.0 49.00 35.00	Ger
GA MICROWAVE Sector \$45.00 smith 4.1 75.00 t Falls 21.00 on 35.00	r [N
IN SYSTEMS us: Ultima III \$40.00 LITY SOFTWARE	
aba\$25.00 of Tricks	, A
SIBLE SOFTWARE ible Speller\$100.00 r Disk Copy 21.00 GUIN SOFTWARE	l
plete Graphics stem \$49.00 ted Mirror 15.00 e Wave 15.00 hics Magician 45.00 hics Magician 45.00 ate 15.00 dan 15.00 dan 15.00 dan 15.00 dan 15.00 it 15.00 j Quest 15.00 it Cits 35.00 ial Effects 28.00 persise 15.00 Spy Strikes Back 15.00 sylvania 15.00	F

SIERRA ON-LINE	
Adv. #1 Mission	
Asteroid \$1	5.00
Adv. #2 Mystery	
House 1	8.00
Adv. #3 Wizard &	
The Princess2	5.00
Adv. #4 Ulysses 2	5.00
Adv. #5 Time Zone 7	0.00
Adv. #6 Dark Crystal 2	8.00
Apple Cider Spider 2	
Bop-A Bet 2	1.00
Cannonball Blitz 2	
Crossfire 2	
Dragon's Keep 2	
Frogger 2	
Jawbreaker (new) 2	
Learning w/Leeper 2	5.00
Marauder 2	
Sammy Lightfoot 2	
Softporn Adventure 2	
Threshold 2	
Troll's Tale 2	1.00
Ultima II 4	
The Artist 6	
Screenwriter II 9	
General Manager 17	

HARDWARE DEALS
MODEMS Apple Cat II \$299.00 Micromodem II 265.00 Micromodem w/term- inal prog 295.00 212 Apple Cat . 580.00
MONITORS Amdek Color I\$299.00 Color II RGB 599.00 Color III RGB 399.00 RGB Card 149.00
USI Pi19" Green . \$119.00 Pi212" Green . 149.00 Pi312" Amber . 159.00 Pi49" Amber . 129.00 Color 1400 299.00
PRINTERS C. Itoh GX-100\$229.00 Prowriter399.00 Okidata
Microline 80349.00 Microline 82A . 449.00 Microline 92549.00
H1

package	
SIRIUS Critical Mass \$28.00 Epoch 25.00 Gorgon 28.00 Repton 28.00 Plasmania 25.00 Type Attack 28.00 SiR-TECH 28.00	
Galactic Attack \$21.00 Knight of Diamonds 25.00 Legacy of Llylgamyn 28.00 Police Artist 25.00 Star Maze	
SOFT IMAGES Blackjack Strategy \$49.00 Pandemonium 28.00 Single's Night at Molly's 21.00	
SOFTWARE PUBLISHING PFS: File	
SPINNAKER Delta Drawing \$35.00 Face Maker 25.00 Hey Diddle, Diddle 21.00 Kindercomp 21.00 Most Amazing Thing 28.00 Rhymes & Riddles 21.00 Snooper Troops 1 & 2 ea 1 & 2 ea 32.00 Story Machine 25.00	
STRATEGIC SIMULATIONS Bomb Alley	
SUB-LOGIC Flight Simulator\$25.00 Pinball: Night Mission . 21.00 Road Block	

Space Vikings 35.00

RISING SUN SOFTWARE 4200 PARK BLVD. **OAKLAND, CALIFORNIA 94602** (415) 482-3391

Information: We'll accept any form of payment—cash, personal check, money order, VISA/ ard, or C.O.D. Send cash at your own risk. Add \$2.00 for UPS shipping; \$3.00 for Blue Label Air. a residents add applicable sales tax. ALL orders shipped same day received. If we are out of stock icular item we will include a special bonus with your order when shipped.



CALL TOLL FREE (800) 321-7770 (Outside California) (800) 321-7771 (Inside California)



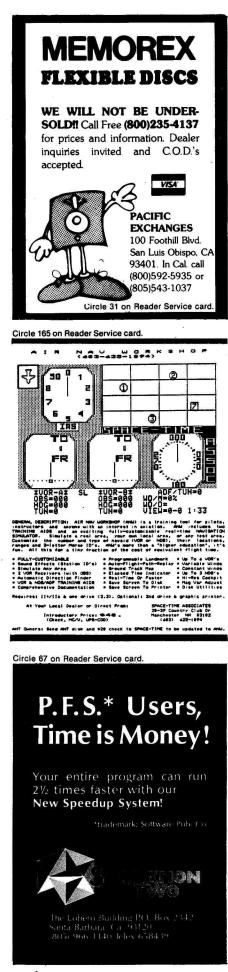
	• •	• •	• • •	• •	72.	00
	-				32	00
					21	00
DATA	PF	20	DL	JC	TS	
۱	•••	• •		\$	28	00
OFT						
the Su	in			\$	28.	00
Р						
3.3				51	75	00
lle				1	75.	00
				. 1	75	00
	DATA DFT the Su Star P 3.3 Ile dule	DATA PF DFT the Sun s Star P 3.3 Ile dule	DATA PRO	DATA PRODU DFT the Sun Star 3.3 Ile	DATA PRODUC S DFT the Sun \$ Star P 3.3\$1 Ile1 1 dule2	the Sun \$28. 5 Star 28.

Bolo. 25.00 G.P.L.E. 49.00

HARDWARE

SYNERGISTIC

HARDWARE	
JOYSTICKS AND PADDLES Hayes Mach II \$35.00 Hayes Mach IIe 40.00 Hayes Mach III 45.00 Hayes Mach III 50.00 Kraft Joystick 45.00 Kraft Joystick 45.00 Sirius Joyport 36.00 TG Joystick 42.00 TG Paddles 29.00 TG Trackball 48.00	
MISCELLANEOUS HARDWARE Grappler + \$125.00 16K Ram 75.00 SoftCard 275.00 System Saver 65.00	
BLANK DISCS (box of 10) Elephant (SS/SD) \$22.00 (SS/DD) 25.00 Maxell (SS/DD) 30.00 Verbatim (SS/SD) (SS/SD) 25.00 (SS/DD) 28.00 Diskette File Box (holds 60)	
DISK DRIVES Rana Elite 1	
VIDEX Videoterm \$239.00 Ultraterm 279.00 ADVANCED LOGIC SYSTEMS CP/M Card \$299.00 Dispatcher 104.00 Z-Card II. 129.00	
OTHER ITEMS Gibson Light Pen \$249.00 Koala Graphics Tablet . 99.00 S.A.M	



Listing continued. 0883- 60 1800 RTS 0884- H2 -0886- A0 09 1820 0888- 20 36 09 1830 0998- 20 49 09 1840 1850 0884- A2 59 LDX #READ 1810 READF LDY /READ JSR PRINT JSR PR.NM 088E- 60 088F- A2 61 RTS LDX #WRITE 1860 WRITEF 1870 0891- A0 09 LOY /WRITE 0893- 20 36 09 0896- 20 49 09 JSR PRINT 1880 JSR PR.NM 1890 0899- 60 1900 RTS 089A- A0 00 1910 LOAD LDY #00 LOAD ORIGINAL TEXT 089C- 88 1920 . 1 DEY 089D- 84 06 089F- 20 0C FD 1930 STY YSAU JSR RDKEY 1940 08A2- 09 80 1950 #\$80 ORA 08A4- A4 06 1960 LDY YSAV 1970 08A6- 91 ØA (STORE) .Y STA 0848- 20 ED FD 1980 JSR COUT 1990 08AB- A4 06 LDY YSAV 08AD- D0 ED 2000 BNE 08AF- C6 08 DEC STORE+1 2010 0881- 4C 9C 08 2020 JMP . 1 0884- A4 06 2030 CLOSEF LDY YSAU END-OF-DATA FILE CLOSER 0886- A9 00 2040 LDA #00 0888- 91 0A 2050 STA (STORE),Y 088A- A2 69 2060 LDX #CLOSE 08BC- A0 09 2070 08BE- 20 36 09 2080 LDY /CLOSE JSR PRINT 08C1- 20 49 09 JSR PR.NM 2090 08C4- A9 95 2100 LDA #\$95 RESTORE TEXT POINTER 08C6- 85 0B 2110 STA STORE+1 0808- 40 39 08 2120 JMP CDSK 08CB- A0 00 2130 SAVE SAVE ENCODED TEXT LDY #00 08CD- 88 2140 DEY . 1 08CE- 84 06 STY YSAV LDA (STORE),Y 2150 0800- B1 0A 2160 08D2- F0 0C 2170 BEQ DONE 08D4- 20 ED FD 2180 JSR COUT 0807- A4 06 2190 LDY YSAV 0809- D0 F2 2200 BNE . 1 2210 08DB- C6 0B DEC STORE+1 08DD- 4C CD 08 2220 JMP 2230 XNEW FILE CLOSER NEEDED BECAUSE CLOSEF JUMPS TO CO DASK 08E0- 20 ED FD 2240 DONE JSR COUT END-OF-TEXT MARKER 08E3- A2 69 2250 LDX #CLOSE 08E5- A0 09 08E7- 20 36 09 2260 LDY /CLOSE JSR PRINT 2270 08EA- 20 49 09 2280 JSR PR.NM 08ED- 60 08EE- A2 84 2290 RTS 2300 CODASK LDX #C.ASK REQUEST CODE KEY 08F0- A0 09 LDY /C.ASK 2310 08F2- 20 36 09 08F5- 20 6F FD JSR PRINT 2320 2330 JSR GETLN 08F8- A9 00 2340 LDA #00 REPLACE (CR) WITH 00 08FA- 9D EC 09 2350 STA CODE,X 08FD- CA 2360 DEX 08FE- 80 00 2370 2380 LDA BUFF,× 02 . 1 0901- 29 0F AND #\$0F FORCE CODE TO FORM \$7X 0903- 09 70 #\$70 2390 ORA 0905- 9D EC 09 2400 STA CODE,X 0908- CA 2410 DEX 0909- E0 FF #\$FF 2420 CPX 0908- D0 F1 2430 BNE . 1 090D- 60 2440 RTS 090E- A0 00 2450 ENCODE LDY #0 ENCIPHER TEXT WITH CHANGING SU BSTITUTIONS 0910- A2 00 0912- 88 2460 LDX #00 2470 DEY . 1 0913- FØ 17 2480 BEQ 0915- BD EC 09 2490 .2 2500 LDA CODE,X 0918- D0 05 BNE .3 091A- A2 00 2510 LDX #0 091C- 4C 15 09 091F- B1 0A 2520 JMP LDA (STORE),Y 2530 .3 0921- FØ 0E 2540 BEQ 0923- 5D EC 09 2550 EOR CODE.X 0926- 91 0A 2560 STA (STORE),Y 2570 0928- E8 INX 0929- 4C 12 09 2580 JMP 092C- C6 0B DEC STORE+1 2599 .4 092E- 4C 12 JMP .1 09 2600 0931- A9 95 LDA #\$95 .5 RESTORE TEXT POINTER 2610 0933- 85 0B 0935- 60 2620 STA STORE+1 2630 RTS 0936- 86 04 2640 PRINT STX PRT 0938- 84 05 2650 STY PRT+1 093A- A0 00 093C- B1 04 2660 LDY #0 2670 . 1 LDA (PRT),Y 093E- F0 08 2680 BEQ .2 0940- 09 80 2690 #\$80 ORA Listing continued.

-Hints 'n' Techniques

					T TITT		niques——	
Listing co	mtin	ued						ananan an
0942-				2700		JSR COUT		
8945-				2710		INY		
0946-	10			2720		BPL .1		
0948-				2730	.2	RTS		
0949-		EC			PR.NM			
0948-	AØ	09		2750		LDY /NAME		
094D-	20	36	09	2760		JSR PRINT		
0950-				2770		RTS		
0951-		84			OPEN	.HS 8D84		
0953-			45		(1997) - 1997) 1997			
0956-				2790		.AS/OPEN /		
0958-		20		2800		BRK		
0959-		94			READ	.HS 8D84		
			4.4	2010	REHD	.13 0004		
0958-			41					
095E-		20		2820		.AS/READ /		
0960-		-		2830		BRK		· · · · ·
0961-				2840	WRITE	.HS 8D84		
0963-			49					
0966-	54	45		2850	8	.AS/WRITE/		
0968-	00			2860		BRK		
0969-	8D	84		2870	CLOSE	.HS 8D84		
096B-			4F			Concernent Concernent March Sec. 14		
096E-				2880		.AS/CLOSE /		
0971-				2890		BRK		1
0972-		4F	54			- - 1 73413		
0975-								
0978-						10		
0978-								
097E-				2000	MENU	.AS/ENTER FI	LE NAME /	
097E-			-10	2900	HENU		LE INHUE/	
		80				.HS 8D8D		
0983-		-		2920		BRK		
0984-				2730	C.ASK	.HS 8D8D		
0986-								
0989-						8		
098C-								
098F-								
0992-	20	4F	46					
0995-	20	4C	45					
0998-	54	54	45					
099B-								
099E-			44			2 2		
09A1-			100.0					41 1
09A4-								
			43					
09A7-			1000					
09AA-								
09AD-								
0980-								
09B3-								
09B6-							120	
09B9-								
09BC-		4B	45					
09BF-	59			2940		.AS/ANY SEC	UENCE OF LETTERS	AND SPACES CAN
BE US	SED	AS	COD	DE KEY	1/			
0900-	8D			2950		.HS 8D		
0901-	45	4E	54					
0904-								
8907-								
09CA-						×		
09CD-								
09CD-								
09D3-								
09D6-								
09D9-								
09DC-		55	52					
09DF-				2960			UR KEY AND PRESS	RETURN/
09E0-		8D		2970		.HS 8D8D		
09E2-				2980		BRK		
000-	84	CD	CF					
09E3-	CE	C9	AC					
09E3- 09E6-				2990	MON	.HS 84CDCFCF	C9ACCF8D00 MON I	.0
		0.000	CONTRA		NAME .	EQ X	STREET WOOD FINIS I	
09E6-	100				CODE			
09E6- 09E9- 09EC-								
09E6- 09E9- 09EC- 09EC-		2 PI 6		0010				
09E6- 09E9- 09EC-		BLE						
09E6- 09E9- 09EC- 09EC- SYMBOL	_ TA						.05=0931	0959- READ
09E6- 09E9- 09EC- 09EC- SYMBOL 0851-	- TA ASH		E				.05=0931 0800- ENTRY	0959- READ 0884- READF
09E6- 09E9- 09EC- 09EC- SYMBOL 0851- .01=08	ASH	¢	E					
09E6- 09E9- 09EC- 09EC- SYMBOL 0851- .01=08 0200-	ASH ASH BGD BUF	(FF	Ξ.,				0800- ENTRY 00D8- ERRFLAG	0884- READF 03D0- REENTRY
09E6- 09E9- 09EC- 09EC- SYMBOL 0851- .01=08 0200- 0984-	ASH ASH 36D BUF C.A	K FF ASK	E				0800- ENTRY 00D8- ERRFLAG 9D5A- ERRHNDL	0884- READF 0300- REENTRY 0009- RUNMODE
09E6- 09E9- 09EC- SYMBOL 0851- .01=08 0200- 0984- 0839-	ASK B6D BUF C.A CDS	K FF ASK					0800- ENTRY 00D8- ERRFLAG 9D5A- ERRHNDL FD6F- GETLN	0884- READF 03D0- REENTRY 00D9- RUNMODE 08CB- SAVE
09E6- 09EC- 09EC- SYMBOL 0851- .01=08 0200- 0984- 0839- 0024-	ASP B6D BUF C.A CDS CH	K FF ASK SK					0800- ENTRY 00D8- ERRFLAG 9D5A- ERRHNDL FD6F- GETLN FC58- HOME	0884- READF 03D0- REENTRY 00D9- RUNMODE 08CB- SAVE .01=08CD
09E6- 09E9- 09EC- SYMBOL 0851- .01=08 0200- 0984- 0839-	ASP B6D BUF C.A CDS CH	K FF ASK SK					0800- ENTRY 00D8- ERRFLAG 9D5A- ERRHNDL FD6F- GETLN	0884- READF 03D0- REENTRY 00D9- RUNMODE 08CB- SAVE 01=08CD 000A- STORE
09E6- 09EC- 09EC- SYMBOL 0851- .01=08 0200- 0984- 0839- 0024-	ASH B4D BUF C.4 CDS CH CLC	K FF ASK SK DSE					0800- ENTRY 00D8- ERRFLAG 9D5A- ERRHNDL FD6F- GETLN FC58- HOME	0884- READF 03D0- REENTRY 0009- RUNMODE 0809- RUNMODE 0809- SAVE 000A- STORE FC22- VTAB
09E6- 09EC- 09EC- SYMBOL 0851- .01=08 0200- 0984- 0024- 0989- 0024- 0989- 0884-	ASH BGD BUF C.A CDS CH CLC	K ASK ASK DSE DSEF	-	*			0800- ENTRY 00D8- ERRFLAG 9D5A- ERRHNDL FD6F- GETLN FC58- HOME AAB6- LANG 089A- LOAD	0884- READF 03D0- REENTRY 00D9- RUNMODE 08CB- SAVE 01=08CD 000A- STORE
09E6- 09E9- 09EC- SYMBOL 0851- 01=06 0200- 0984- 0839- 0824- 0969- 0884- 0869- 0884- 0869-	ASH B4D BUF C.A CDS CH CLC CLC	K ASK ASK DSE DSEF	-				0800- ENTRY 00D8- ERRFLAG 9D5A- ERRHNDL FD&F- GETLN FC58- HOME AAB&- LANG 089A- LOAD .01=089C	0884- READF 03D0- REENTRY 0009- RUNMODE 0809- RUNMODE 0809- SAVE 000A- STORE FC22- VTAB
09E6- 09E9- 09EC- 09EC- SYMBOL 0851- 01=06 0200- 0984- 0839- 0024- 0889- 0824- 0824- 0824- 0824- 0824- 0824- 0824- 0824- 0824- 0824- 0824- 0824- 0969- 0050- 0000- 000- 000- 00000- 0000- 0000- 0000- 0000- 0000- 0000- 0000- 0000- 0000- 0000- 0000- 0000- 0000- 0000- 0000- 00000- 0000- 0000- 0000- 00000- 000000	ASH B4D BUF C,A CDS CH CLC CDS FE	K ASK SK DSE DSEF	-				0800- ENTRY 00D8- ERRFLAG 9D5A- ERRHNDL FD6F- GETLN FC58- HOME AAB6- LANG 089A- LOAD .01=089C 0972- MENU	0884- READF 0300- REENTRY 00D9- RUNMODE 08CB- SAVE .01=08CD 000A- STORE FC22- VTAB 0961- WRITE .088F- WRITEF
09E6- 09E9- 09EC- 09EC- 09EC- 09EC- 09EC- 09E0- 0884- 0884- 0829- 0884- 0884- 0884- 0884- 0884- 096E- 09EC-	ASH BAD BUF C.A CDS CH CLC CLC CDS FE COD	K SK SK DSE DSE DSE DSE	-				0800- ENTRY 00D8- ERRFLAG 9D5A- ERRHNDL FD6F- GETLN FC58- HOME AAB6- LANG 089A- LOAD .01=089C 0972- MENU 09E3- MON	0884- READF 0300- REENTRY 0009- RUNMODE 0808- SAVE .01=080D 000A- STORE FC22- VTAB 0961- WRITE
89E6- 89E2- 89EC- 89EC- 89EC- 89EC- 89EC- 89EC- 8928- 8288- 8839- 8989- 8984- 8994-	ASH BAD BUF C.A CDS CH CLC CCC SFE COL COL	K SK SK DSEF DSEF DSEF DSEF	-				0800- ENTRY 00D8- ENTRIAG 9D5A- ERRHNDL FD6F- GETLN FC58- HOME AAB6- LANG 089A- LOAD .01=089C 0972- MENU 09E2- NAME	0884- READF 0300- REENTRY 00D9- RUNMODE 08CB- SAVE .01=08CD 000A- STORE FC22- VTAB 0961- WRITE .088F- WRITEF
09E6- 09E9- 09EC- 09EC- 09EC- 09EC- 09E0- 09E0- 0924- 0824- 0824- 0824- 0824- 0824- 0824- 0824- 0825- 0825- 09EC- FDEC- FDEC-	ASH BAD BUF C.A CDS CH CLC CDS FE COL COL CCL CCL CCL CCL CCL CCL CCL CCL	K SK SK DSE DSE DSE DSE DSE DSE DT DUT	- <				0800- ENTRY 00D8- ERRFLAG 9D5A- ERRHNDL FD6F- GETLN FC58- HOME AAB6- LANG 089A- LOAD 01=089C 0972- MENU 09E3- MON 09EC- NAME 0951- OPEN	0884- READF 0300- REENTRY 00D9- RUNMODE 08CB- SAVE .01=08CD 000A- STORE FC22- VTAB 0961- WRITE .088F- WRITEF
09E6- 09EC- 09EC- SYMBOL 0851- .01=06 0280- 0839- 0839- 0824- 0824- 0824- 0824- 0824- 0824- 0824- 0924- 0824- 0925- FDED- FDED- FDED- FDED- FDE5-	ASH BUF C.A CDS CH CLC CDC CCC CCC CCC CCC CCC CCC CCC CCC	K SK SK DSE DSE DSE DSE DSE DSE DT DUT	- <	*		e E	0800- ENTRY 00D8- ERRFLAG 9D5A- ERRHNDL FD6F- GETLN FC58- HOME AAB6- LANG 089A- LOAD .01=089C 0972- MENU 09E3- MON 09E2- NAME 0951- OPEN 0879- OPENF	0884- READF 0300- REENTRY 00D9- RUNMODE 08CB- SAVE .01=08CD 000A- STORE FC22- VTAB 0961- WRITE .088F- WRITEF
09E6- 09EC- 09EC- SYMBOL 0851- .01=02 0280- 0884- 0824- 0824- 0884- 0898- 0884- 0898- 0898- 0984- 0984- 0984- 0984- 0984- 0984- 8092- 8002- 8000	ASH BUF C.A CDS CH CLC CDS FE COL CCC CCC CCC CCC CCC CCC CCC CCC	K SK SSE SSE SSE SSE SSE SSE SSE SSE SSE	- <			8	0800- ENTRY 00D8- ERRFLAG 9D5A- ERRHNDL FD6F- GETLN FC58- HOME AAB6- LANG 089A- LOAD 01=089C 0972- MENU 09E3- MON 09EC- NAME 0951- OPEN	0884- READF 0300- REENTRY 00D9- RUNMODE 08CB- SAVE .01=08CD 000A- STORE FC22- VTAB 0961- WRITE .088F- WRITEF
09E6- 09EC- 09EC- SYMBOL 0851- .01=06 0280- 0839- 0839- 0824- 0824- 0824- 0824- 0824- 0824- 0824- 0924- 0824- 0925- FDED- FDED- FDED- FDED- FDE5-	ASH BUF C.A CDS CH CLC CDS FE COL CCC CCC CCC CCC CCC CCC CCC CCC	K SK SSE SSE SSE SSE SSE SSE SSE SSE SSE	- <	~		8	0800- ENTRY 00D8- ERRFLAG 9D5A- ERRHNDL FD6F- GETLN FC58- HOME AAB6- LANG 089A- LOAD .01=089C 0972- MENU 09E3- MON 09E2- NAME 0951- OPEN 0879- OPENF	0884- READF 0300- REENTRY 00D9- RUNMODE 08CB- SAVE .01=08CD 000A- STORE FC22- VTAB 0961- WRITE .088F- WRITEF
09E6- 09EC- 09EC- SYMBOL 0851- .01=02 0280- 0884- 0824- 0824- 0884- 0898- 0884- 0898- 0898- 0984- 0984- 0984- 0984- 0984- 0984- 8092- 8002- 8000	ASH BUF C.A CDS CH CLC CDS FE COL CCC CCC CCC CCC CCC CCC CCC CCC CCC	K ASK ASK DSE DSE DD DUT RLIN	= <			e. Q	0800- ENTRY 00D8- ERRFLAG 9D5A- ERRFNDL FD6F- GETLN FC58- HOME AAB6- LANG 089A- LOAD 01=089C 0972- MENU 0923- MON 09EC- NAME 0951- OPENF 0949- PR.NM 0936- PRINT	0884- READF 0300- REENTRY 0009- RUNMODE 08CB- SAVE .01=08CD 000A- STORE FC22- VTAB 0961- WRITE 088F- WRITEF 0006- YSAV
09E4- 09EC- 09EC- SYMBOL 0851- .01=06 0200- 0839- 0839- 0824- 0824- 0824- 0824- 0824- 0824- 0824- 0824- 09EC- FDED- FDED- FDED- FDED- FDE2- 6025- 0825- 0826-	ASH 36D BUF C.A CDS CH CLC CCC CCC CCC CCC CCC CCC CCC CCC	K ASK DSEF DSEF DASH DE JT DUT RLIN RLIN IE	= <	11 12	.03=05	91F, .04=092C	0800- ENTRY 00D8- ERRFLAG 9D5A- ERRHNDL FD6F- GETLN FC58- HOME AAB6- LANG 089A- LOAD .01=089C 0972- MENU 09E2- MON 09EC- NAME 0951- OPEN 0879- OPENF 0979- PR-NM	0884- READF 0300- REENTRY 0009- RUNMODE 08CB- SAVE .01=08CD 000A- STORE FC22- VTAB 0961- WRITE 088F- WRITEF 0006- YSAV
09E4- 09EC- 09EC- SYMBOL 0851- .01=06 0200- 0839- 0839- 0824- 0824- 0824- 0824- 0824- 0824- 0824- 0824- 09EC- FDED- FDED- FDED- FDED- FDE2- 6025- 0825- 0826-	ASH 36D BUF C.A CDS CH CLC CCC CCC CCC CCC CCC CCC CCC CCC	K ASK DSEF DSEF DASH DE JT DUT RLIN RLIN IE	= <	11 12	.03=05	91F, .04=092C	0800- ENTRY 00D8- ERRFLAG 9D5A- ERRHNDL FD6F- GETLN FC58- HOME AAB6- LANG 089A- LOAD 01=089C 0972- MENU 0972- MENU 0972- MENU 0972- MAME 0951- OPEN 0879- OPENF 0949- PRINT 0936- PRINT 01=093C, 02=	0884- READF 0300- REENTRY 0009- RUNMODE 08CB- SAVE .01=08CD 000A- STORE FC22- VTAB 0961- WRITE 088F- WRITEF 0006- YSAV

Circle 397 on Reader Service card. Top 10 Best Sellers SOFTWARE Recreational **Business** Zaxxon 27.90 26.90 24.00 Bank Street Writer. 46.90 PFS:Files 84.90 Home Accountant 54.90 Zork I. Frogger. Deadline 33.90 39.90 Visicalc. Dbase II. 176.90 469.00 Witness. Choplifter 23.90 Knight of Diamonds 23.95 Wizardry 33.90 Sensible Speller . 84.90 PFS: Reports.... . 84.90 Wordstor..... Zork II. 26.90 Castle Waltenstein 19.90 Multi Plan 181 90 Personal Investor 95.90 Systems & Utilities Education 27.00 25.75 Master Type Double Take Face Make Apple Mechanic 19.95 26.00 27.00 Type Attack Pronto DOS 40.05 Kindercomp 24 00 DOS Boss 16.25 27.00 ... The Most Amazing Accessories Story Machine 23.00 \$ 68.00 System Saver 27.00 Algebra 1 Compu-Read 45.00 Jovatick 21.00 **COMPUTER HARDWARE** ALS Okidata 280 CP/M 22 280 CP/M 3.0 82A \$408 \$140 \$658 \$995 ALA 4P 64k, 6mhz. 80 col. \$308 845 \$1100 \$517 \$585 \$142 Smarterm. 92P Videx 925 93P \$202 \$229 \$109 Videoterm \$862 \$954 935 w/softswitch. Enhancer II w/function strip \$154 \$339 C Itoh Ultraterm. \$398 Prowriter 10" Prowriter 15 \$698 \$770 Novation Prowriter S 15" \$309 \$609 \$339 Apple Cat II Apple Cat. Starwriter F-10-40cps F-10-55cps \$1275 \$1575 Upgrade kit DC Hayes Transtar \$715 Vicromodern II \$275 13OF Wicromodern II 52/3 w/terminal program \$314 Smartmodern 300 \$325 Smartmodern 1200 \$532 13OS \$745 \$1349 14**O**S 315 (Color) PICS Apple for 315. \$495 \$85 Amdek Mannesmann Tally \$749 \$295 \$315 \$485 Color I. Color I plus. MT 16OL MT 1605 \$1449 Color II Color III MT 1802 \$395 \$995 \$149 \$1695 MT 1805 \$1695 Color IV 300G Microsoft 300A. \$158 \$125 \$239 SoftCard DVM Premium System softcard, Videoterm 80 CP/M USERS Arndisk I \$255 rm 8Ocol. USI 13" Color composite: \$295 Guide \$469 9" Green PI-1. 12" Green PI-2. 12" Amber PI-3 \$119 SoftCard Plus (same as above less RAM Card) \$439 Premium SoftCard IIE, \$359 \$155 9" Amber PI-4 \$145 Dysan NEC 5%" SS/SD \$33 Advanced Personal \$36 \$41 5%" SS/DD Computers and Printers. 5%" DS/DD For information and Brothers prices call Daisy Writer 2000 1,149.00 Inactor Feed 149.00 For immediate processing send certified check, money order, or use Mastercard or Visa (include card # and expiration date). California residents add 6.5% sales Explosition Course in Control of Control of Control of Course in C SOUTHERN CAL MICRO (213) 829-7035


Fudge It!

The Transformation of Apple Graphics and Sound

A s you may have noticed, I'm letting this column serve two purposes: to inform you about Apple graphics and sounds as they now exist and to apprise you of their evolution. In this month's column, we'll take a thorough look at the present and future of Apple graphics and sounds. I intend to keep you informed of the ongoing revolution in Apple graphics and sound, a revolution that was bound to come-a revolution which realized, once and for all, something most of us have suspected or known for a long time: The 6502 CPU in the Apple Computer is neither a video display processing chip (VDP) nor a programmable sound generator (PSG)!

For four years it was quite acceptable to pretend that the Apple 6502 was a VDP or PSG, but now it's nearly 1984, and this pretense is no longer viable. At first, compared to other computers, Apple's graphics were just fine. Compared to PET and TRS-80 micros, Apple was great, Apple sounds were great and Apple graphics were great. But then Atari's sounds and graphics bested Apple's and the Commodore 64 and TI 99/4A sound and graphics came along and left Apple in the dust with sprites and programmable sounds that were faster, cleaner and easier to use than Apple's. Now there are even cheaper machines with better graphics and sounds than either the Commodore 64 or the TI 99/4A, and Commodore 64 prices keep dropping and dropping.

Even if Apple were to create a three- or four-hundred dollar lowend game machine (the Crabapple?) with excellent multiplane sprite graphics and PSG sounds, its impact would be on *future* Apple purchasers. But what about you, the current Apple users—the one-million of you who own Apple II and IIe machines?



SuperSprite's 16 VDP colors, illustrated by the palette of the Sprite Painting utility.

What can you do to rehabilitate your Apple's graphics and sound capabilities?

If you've been following this column, you know I'm deeply involved in the Apple graphics renaissance, and firmly believe in the SuperSprite board and its accompanying Star-Sprite I system. See articles in the September and October *inCider* and the chart in the November "Fudge It!" column; they tell an illuminating story.

This month I'll be referring to standard Apple 6502 graphics and sound production, VDP graphics and PSG sound production, and VDP graphics and PSG sound production via the SuperSprite board and the StarSprite system (which includes software, manuals and two versions of my Ampersprite language). Incidentally, StarSprite I is automatically included with every SuperSprite board and gives you Ampersprite, sprite editing, games with userdefinable characteristics, tutorials and a whole raft of utilities. Star-Sprite II has line-drawing, pattern a collision-counter-using editing, game, color-filling, few-sector instant scene creation, translation of 6502 scenes to VDP scenes and extensive Ampersprite tutorials.

You can find some utilities performing functions discussed in the following section in StarSprite I, others in StarSprite II. StarSprite III comprises source codes for the entire system and a manual on machine language interfacing with the Super-Sprite board.

Address correspondence to Don Fudge at Avant-Garde Creations, PO Box 30160, Eugene, OR 97403.



Our software is making a name for itself.

Smallware. That's what we've named our unique software designed for microcomputers. Smallware offers much more than ordinary software: high quality, customer support and a complete product line. You can buy software anywhere. But for the special features of Smallware, The Small Computer Company is your one and only source.

The Small Computer Company is known to many as the company that developed the filing system software Profile[®] II, Profile Plus and Profile III Plus for Radio Shack.

For Apple[™] II users, there's **filePro**[™], our CP/M[®]-version filing system Smallware.

With *filePro*, the days of searching for records manually are over. Now, any record, any list, any important piece of data is yours at the touch of a button.

Plus, the *filePro* electronic file can be organized alphabetically, numerically, by date – by up to 16 categories in all. And all messages and menu selections are in plain English.

filePro was specifically designed to grow with your needs. And as if all this weren't enough, The Small Computer Company has just made *filePro* an irresistible buy.

CHRISTMAS SPECIAL \$ 199. filePro™ REG. \$300. NOW ONLY

Offer ends March 30, 1984

The Small Computer Company does more than create award-winning Smallware. Our commitment to the customer extends to custom design as well as system consultation.

filePro requires an Apple II or II Plus and a Microsoft Premium Pack (which includes a 16K RAM card, a Microsoft Z-80 SoftCard™, and a Videx™ Videoterm™ 80-column display card) or equivalent.

For further information, call (800) 847-4740. In New York call (212) 398-9290. To order *filePro*, ask for Mr. Sayles.

SThe Small Computer Company, Inc. 230 West 41st Street, Suite 1200, New York, New York 10036



Smallware, Propack, Quikback and filePro are trademarks of The Small Computer Company, Inc. CP/M is a registered trademark of Digital Research, Inc. Profile is a registered trademark of Radio Shack. Bear in mind that VDP and PSG are two features of the SuperSprite board, which also contains programmable sound filters, the Echo II speech synthesizer and the capability of simultaneous 6502 video and VDP video on the same screen.

Comparing Apple 6502 Graphics With VDP Graphics

The Apple's two hi-res screens correspond to 8K sections of RAM. Changes in hi-res byte data mean changes in screen display. Data like \$FF (11111111 binary) gives a hi-res "dash" on the screen, since 1 = "on" = a visible screen-dot. Data like \$00 (00000000 binary) gives nothing on the screen at that hi-res location. "On" and "off" bits next to each other (10 or 01) give color while two "on" bits in a row give white. The msb (most significant bit) in every hi-res byte is the color flag. If it's "on" your colors are blue or orange; if it's "off" your colors are violet or green.

Because of the above color flag, only seven bits per byte of Apple hires bytes are used for hi-res display. With most micros and VDP's, all eight bits in every hi-res byte are used for display—color flags don't exist.

This means Apple 6502 graphics colors are determined by (1) the color flag and (2) the bit column on the screen being even or odd. VDP graphics colors are determined differently. Since all bits in hi-res bytes are used for display data, color data needs its own data table, called a *color table*. Here's how it works.

Think of the *pattern table* as a library of possible shapes (on 8-dot \times 8-dot square tiles) that can each be used anywhere on the hi-res screen. Think of the *color table* as a library of color data whose every byte relates to a corresponding byte in the pattern table, giving each byte of pattern a pair of colors to color it. Think of a *name table* as a hi-res screen map that points out the screen positions in which pattern tiles from the pattern table are used. 768 pattern positions on the screen are sequential, starting with 0 at the upper left and going

down to 767 at the lower right corner.

A screen byte has "on" bits and "off" bits; a color table's data tells what color they are. The VDP's 16 colors can be assigned to either "on" bits or "off" bits. VDP colors are black, medium and light green, dark and light blue, dark red, cyan, medium and light red, dark and light yellow, dark green, magenta, grey, white and transparent. Apple 6502 has only six hi-res colors: black, white, green, orange, violet and blue. Apple 6502 colors are created according to which bits in a byte are "on" or "off." VDP colors relate to which color (0-15) is specified by the color table for a byte's "on" and "off" bits. Let's look:

location \$2000 has \$76 location \$0000 has \$7F

Let's say the color table starts at location \$2000 in the VRAM (video RAM on the SuperSprite board), and the pattern table starts at location \$0 in VRAM.

The name table has \$0-\$FF, \$0-\$FF, \$0-\$FF as its three pages of data, which we'll store in VRAM at, let's say, \$3800. The name table merely tells us which pattern will be found at which pattern position on the hi-res screen. The \$0-\$FF arrangement allows all patterns and their relative colors to be sequential in memory. This means the first byte on the hi-res screen will correspond to the bit-mapped pattern byte at VRAM's location 0 (the pattern table

\$80	=	10000000	\$7D	=	0111	1101
\$80	=	1000000	\$7D	=	0111	1101
\$80	=	1000000	\$7D	=	0111	1101
\$80	=	1000000	\$7D	=	0111	1101
\$80	=	10000000	\$7D	-	0111	1101
\$80	=	10000000	\$7D	=	0111	1101
\$F8	=	11111000	\$7D	=	0111	1101
\$00	=	00000000	\$7D	=	0111	1101
Figu	ne.	Pattern tabl	e and c	olo	r table	bytes
24-3	1.	representing	data fo	r a	cuan L	on a

would be from \$0-\$17FF). It also means the hi-res screen's first byte will correspond to the color data found in the color table's first byte, at \$2000.

The color table's first byte is \$76. The pattern table's first byte is \$7F. This pattern would be one "off" bit and seven "on" bits, like so:

01111111

Color table data is one byte, but each nibble (four bits or 1/2 byte) of this data is used separately. The first nibble, represented by the first hex digit in the hex number \$76, is \$7, which is cyan-the color of all "on" bits found in pattern byte 0. The first nibble of color data always corresponds to pattern bytes' "on" bits. The second nibble, \$6, is the color red, and corresponds to pattern table "off" bits. Therefore, the pattern table byte above, 01111111, will show up as a red dot followed by a cyan dash. If the pattern byte had been 01010101, the screen would show a red and cyan dotted line.

Got That?

It's easy to understand that the two hex digits in a color table byte represent two separate VDP colors corresponding to "on" and "off" bits in bitmapped pattern table bytes. And it's easy to understand the bit-mapped structure of pattern table bytes, where "on" bits in pattern bytes take on different colors than "off" bits. But the entire name table concept and pattern positions in general take time for an Apple owner to absorb, because they're so radically different from anything the average Apple owner has experienced.

In Graphics II mode with the TMS 9918A, the video screen is divided such that the name table pattern positions 0-255 correspond to the top third of the screen, name table pattern positions 256-511 correspond to the middle third and name table pattern positions 512-767 correspond to the bottom third.

The data in any of the 768 pattern positions must be a number from 0 to 255 (\$0-\$FF). This data represents

Finally, a 6502 Assembler that doesn't require a genius to operate.

Circle 44 on Reader Service card

LISA v2.6

You don't need an I.Q. of 200 to learn assembly language on your Apple II or Apple/Ie. All you need is the best 6502 assembler around: **Lazer's Interactive Symbolic Assembler (LISA v2.6)**. LISA is the easy-to-learn and easy-to-use system that will have even the absolute beginner up and running in a matter of minutes. In addition to LISA's clearly written 240-page manual more tutorial material is available for LISA than any other assembler (*including books by D. Fudge, R. Hyde, W. Mauer, and R. Mottola*). LISA is the beginner's best choice.

000

Even if your I.Q. is 200, you'll appreciate LISA's speed, power, and ease of use. At 20,000 lines/minute it's 20 to 30 times faster than ORCA/M or Apple's own Toolkit assembler. That's why people like Bill Budge, Ken Williams, Brian Fitzgerald, Don Fudge, and Steve Wozniak use it every day. LISA is very usable. That's why it's the most often used assembler ever created for the Apple II.

LISA v2.6 is available for \$79.95 at computer stores everywhere. If your local computer store doesn't have a copy you can order directly from:

Lazerware, 925 Lorna St., Corona, California 91720. (714) 735-1041



which pattern table pattern number will be used at that particular location on screen. The color table's data will always correspond directly with pattern table bytes. That is, the 492nd byte in the color table will always give the two colors that will be used in the 492nd byte in the pattern table. A pattern is eight bytes in a column.

In the Figure you see the 24th–31st bytes of both the pattern table and the color table. This combination of data represents a cyan L on a magenta background, an 8×8 screen tile that may or may not be used on screen. As yet, we don't know whether this pattern shall ever appear on screen, and if it does, where. Screen use and position are the functions of the name table, not the color or pattern tables. Unless your skimming of the name table found a three, you can be certain the above data is unused.

The Figure represents pattern #3 only. Think of the pattern table and its corresponding color table data as a library of possibilities. Then think of walking through that library and choosing various patterns, by number, to appear on the screen. Some numbers could be used many times while others wouldn't be used at all. This is what name tables are about. They tell which patterns are to be used and where they'll be positioned on screen. The 0-255, 0-255, 0-255 configuration mentioned earlier (in hex-where 255 is shown as \$FF) sequentially lets you use 768 unique patterns on screen, so that all pattern and color data is incorporated and screen mapping is easy.

Apple screen mapping is set and quite jumbled, as you'll see on page 21 of the white Apple Reference Manual. VDP hi-res mapping is userdefinable, via the name table, as explained above. If you wanted a black screen on your Apple, you'd enter HGR, HGR2, or CALL-62450. With the VDP, you could enter the &RD0 Ampersprite command, or CALL-831 to clear VRAM. If you wanted pattern, color and name tables to reflect displaying a black screen, you'd put zeros in all 768 name table bytes, and then make sure the first pattern (#0)was all zeros and that the second hex digit in the first eight bytes of the color table was 0 for transparent or 1 for black.

Display Modes

In Graphics I mode color tables are short and limited and screen color display is limited; only 256 patterns can be unique.

There is a multicolor mode similar to Apple 6502 lo-res mode, except you get 64×48 colored squares on screen rather than 40×48 .

The text mode with VDP has the same room for characters (40×24) as normal Apple 6502 text, but with the VDP, text colors and backgrounds can be any of the VDP's 16 colors. The text mode's name table holds 960 pattern positions, rather than 768. Ampersprite's &N#,# command, rather than normal PRINT statements, permits me to get text characters onto the screen. The Star-Sprite I manual and software illustrate how to set words or sentences equal to strings and use them with Ampersprite-run screen printing GOSUBS. Upper- and lowercase and all ASCII characters are supported both in text mode and in graphics mode! Text used in graphics mode is as easy to use as text mode text. In graphics mode text is 32 characters per line and 24 lines high. No color table is needed in text mode, which uses the Ampersprite command &RX#,#, where the first number is text color and the second number is VDP backdrop and text background color.

So you can forget hi-res character generators with VDP graphics. Unlike Apple 6502 graphics, VDP graphics can place any character, number, or upper- or lowercase character anywhere on text or graphics screens.

The resolution of VDP video is 256×192 , compared with 280×192 with Apple 6502. This means VDP video yields faster graphics, easier programming and shorter programs (anything beyond 255 requires 16-bit numbers).

Line Drawing and Colored Scenes

"Paint Master Scene Utility" exemplifies a scene utility to create 6502 graphics scenes that may be saved in only three disk sectors. The utility's color-fill algorithm is the fastest around. So, using this same basic color-fill flowchart, I created a fast color-fill routine for the VDP graphics. And I had to develop a quick machine language line-drawing algorithm as well. Scene-creation utilities store a set of line endpoints as HPLOT shape sets, and store another set of data representing color-fill seed locations. Using this data, machine language color-fill algorithms use the scene file data from saved scene files, and redraw the set of HPLOT shapes, after which they color-fill all spaces between lines or enclosed areas, using the seed locations saved in the file. A seed location is the set of screen coordinates at which the color-fill originally began. Other data saved in scene data files is the color used for each fill.

In the StarSprite system StarSprite II holds the line-drawing algorithms, color-fill routines and scene-creation utilities. StarSprite I's scene-creation routine has 52-sector saves and uses sprite painting, not color-fill.

With Apple 6502, you draw lines with HPLOT commands that specify beginning and ending X and Y coordinates. With the VDP, you specify the same data and execute a certain GOSUB and the line is drawn. With Apple 6502 scene-drawing routines, color numbers that point to eight or more special color data bytes (in a table) determine the color in a colorfill. With VDP color-fills you merely specify colors 0–15; no color data tables are needed.

Apple 6502 graphics have six colors—no more. The VDP has 16 colors. Apple 6502 scene routines almost always boast from 20 to 2 billion colors, because they use patterns of blue, violet, green, orange, white and black pixels configured in many different ways. Close inspection reveals all such patterns as being composed of six colors—no more. Close inspec-

EASTCOAST SOFTWARE

ecs... inflation-fighting prices.

No hidden charges! No credit card fees!

HARDWARE	LIST	SALE
Adam & Eve Paddles Amdek 300A 12 in Amber Mon		27.50
Amdek 300A 12 in Amber Mon Amdek 300G 12 in Green	170.00	161.50 143.40
Amdek Color I Monitor	399.00	320.60
Amdek 300G 12 in Green Ample Color I Monitor Apple Dumpling GX Appli-Card (6 MH2) Banana Printer Bufferboard - 16K Upgrade Bufferboard - 16K Bufferd Grappler + (16K) Echo 2 Speech Synthesizer Enhancer II Function Strip. Gorilla 12 in Green Scrn Grappler +	.389.00	284.30
Apple Dumpling GX	.159.00	105.50
Appli-Card (6 MHZ)	.375.00	287.50 221.55
Banana Printer	.249.95	221.55
Bufferboard - 16K Upgrade	175.00	15.00
Buffered Grannler + (16K)	239.00	132.60 178.00
Echo 2 Speech Synthesizer	.149.95	125.60 113.30 57.15
Enhancer II	. 149.00	113.30
Function Strip	79.00	57.15
Gorilla 12 in Green Scrn		91.50
Grappler + Koala Graph Tablet-Apple	124 05	128.00 91.05
Kraft Joystick	64 95	46.00
Kraft Paddles		35.35
Micro-Sci A2 Disk Drive	.345.00	266.50
Micro-Sci C2 Controller	. 100.00	81.70
Microbuffer II-16K	.259.00	198.60
Microbuffer In Line 64K	349.00	229.25
Microline 92	699.00	279.60 570.00
Micromodem II.	.379.00	270.95
Micromodem II W/Term Prog	.409.00	208 65
Mockingboard I	. 179.00	152.00 166.15
NEC 1201 Green Monitor	. 285.00	166.15
NEC 1212 Color Monitor	140.05	113 50
NEC PC8023 Printer	599.00	310.00 113.50 441.85
NEC PC8025 Printer	.975.00	825.00
Kraft Joystick. Kraft Paddles. Micro-Sci C2 Controller. Micro-Sci C2 Controller. Microbuffer II-32K. Microbuffer II-32K. Microbuffer In-Line-64K. Microine 92. Micromodem II. Micromodem II. Micromo	99.00	56.55
PL2 12 in Green Monitor	210.00	154.55
PI-3 12 in Amber Monitor. PI-3 12 in Amber Monitor. PI-49 in Amber Monitor. Praso Interface. Prowriter 1550 Printer. Ramcard - 16K (Microsoft). Ramcard - 16K (MPCC). Ramcard - 16K (MPCC). Ramcard - 16K (Prometheus). Ramcard - 16K (Prometheus). Saturn 128. Sanyo 8112 12 in Green Mon. Saturn 128. Ram Board. Saturn 64K/80 COL-IIE. Saturn 64K/80 COL-IIE. Saturn 128. Ram Board. Saturn 64K/80 COL-IIE. Saturn 64K/80 COL-IIE. Saturn 128. Ram Board. Saturn 64K/80 COL-IIE. Saturn 64K/80 COL-IIE.	.249.00	162.00
PI-4 9 In Amber Monitor	175.00	144.50 132.60
Prowriter 1550 Printer	995.00	750.00
Prowriter 8510 Printer	.595.00	500 00
Ramcard - 16K (Microsoft)	99.95	75 00
Ramcard - 16K (MPC)		60.25 56.55
Ramcard - Iok (Prometheus)	400.00	366.80
Sanvo 8112 12 in Green Mon	260.00	004 (0
Saturn 128K Ram Board	499.00	382.60
Saturn 64K/80 COL-IIE	.249.00	204.60 382.60 207.30 441.10
Saturn Accelerator II	.599.00	441.10
Select-A-Port	. 59.95	45.80 131.95
Smarterm 2	179.00	134.45
Smarterm Standard	345.00	271.15
Soft Video Switch	. 35.00	26.85
Softcard	345.00	253.00
Softcard - IIE	495.00	350.35
Software Automouth	124 05	500.00
SSM Apple Modem Card	325.00	86.35 262.75 375.70
SSM Transpak-2	448.00	375.70
Starwriter F10-40PU Printer1	,895.00	
Smarterm Standard. Soft Video Switch. Softcard - IIE Softcard Premium System. Software Automouth. SSM Apple Modem Card. SSM Transpak-2. Starwriter F10-40PU Printer Sup'r Mod - Universal. Sup'r term 80 Col. Board. System Saver.	. 69.95	53.05
Supirterm 80 Col. Board	349.95	260.00
System Saver. Taxan 12 in Amber Monitor. Taxan 12 in Green Monitor. Taxan Color Mntr W/Audio.	189.00	260.00 70.75 138.65
Taxan 12 in Green Monitor	179.00	131.60
Taxan Color Mntr W/Audio	399.00	305.50
TG Game Paddles	.39.95	30.55
TG Joystick	. 64.95	45.80
Tumac Parallel Card PDC100	130 00	46.00 79.90
Ultraterm	379.00	290.60
Versacard	199.00	157.00
TG Game Paddles. TG Joystick. TG Track Ball. Tymac Parallel Card PPC100 Ultraterm Versacard. Videoterm Board.	279.00	213.35

EASTCOAST SOFTWARE 40 Hockersville Rd. Hershey, PA 17033

Hershey, PA 17033 MAIL YOUR ORDER OR CALL (717) 533-8125 or 533-8480

We Ship UPS - Shipping 1% (\$2.50 min.) C.O.D. Add an Additional \$2.50 Hardware (Printers/Monitors) Shipping is \$2.50 + 6% (U.P.S.) For Air Mail, Canadian, APO/FPO, or Overseas Orders Shipping \$2.50 + 9% of Total Order (US Funds)

> No Minimum Order Visa-Mastercard-C.O.D.-Check

Prices Subject To Change

APPLE	
Videoterm W/SS & Inverse	247.05 104.85 169.75 62.85
HOME/EDUCATION LIST Algebra 1, 2, 3, or 4	SALE \$27.65 28.30 43.35 28.30 28.30 28.30 20.70 23.95 24.85 31.85 31.85 31.85 31.85 31.85 31.85 31.20 20.70 20.70 23.95 24.85 31.85 32.50 20.70 20.70 20.70 20.70 20.70 20.70 20.70 20.70 20.70 20.70 20.95 20.85 20.85 20.95 20.85 20.5
WORD FROCESSING LIST 1st Class Mail/Form Letter. \$99.95 Applewriter 2 Pre-Boot 19.00 Bank Street Writer. 69.95 Easy Writer (Pro) 175.00 Format II Enhanced 150.00 Letter Perfect. 149.95 Screenwriter II. 129.95 Screenwriter Professional 199.95 Sensible Speller IV. 125.00 Supertext Pro (Special) 99.00 The Dictionary. 99.95	SALE \$64.10 13.45 48.35 121.00 108.50 106.15 89.00 138.25 86.50 70.10 69.00 SALE \$27.25
GKAPHICS LIST Alpha Piot \$39.50 Apple Mechanic. \$29.50 Complete Graphics System 69.95 EZ Draw 3.3 49.95 Frame-Up 29.50 Graphics Magician 59.95 Sildeshow 49.95 Special Effects 39.95 The Artist 79.95 Typefaces 20.00 Zoom Grafix 49.95	20.35 48.35 35.35 20.35 41.40 86.35 35.50 27.60 55.25 13.85 34.50
UTILITIES LIST ASCII Express (Pro). \$129.95 Bag of Tricks. 39.95 Copy II Pluss. 39.95 DoS Boss. 24.00 DOS Boss. 24.00 Flex Text. 29.50 Global Program Line Editor. 65.00 Nibble's Away II. 69.96 Super Disk Copy 3. 34.95 Tasc. 175.00 Tip Disk #1. 20.00 Utility City. 29.50 Videoterm Utilities Disk. 37.00 Visicalc Ro/Memory Expand. 89.00	SALE \$94.00 28.30 25.65 63.70 16.60 20.35 47.00 68.50 53.25 20.35 24.15 121.50 13.85 20.35 26.20 34.70 64.40
800-233-3237	

GAMES LIST	SALE
AE \$34.95 Apple Cider \$33.33	\$24.15
Arcade Machine II 59.95 Arcade Machine II 59.95 Battle for Normandy 39.95 Beagle Bag 29.50 Bob-A-Bet 27.95	23.00 41.40 27.60 28.90 20.25
Battle for Normandy	28.90 20.35
Boo-A-Bet 27.95 Buzzard Bait 34.95 Castle Wolfenstein 29.95 Chess 69.95	20.35 19.30 24.75 20.70 48.35 23.55 20.05
Chess	48.35 23.55
Cosmic Balance II	29.05
Deadline	34.50 20.70 25.70
Fight Simulator	23.55 20.70 24.75
Knight of Diamonds	24.75
Chess .69.95 Choplifier .34.95 Cosmic Balance II .39.95 Crush Crumble & Chomp .29.95 Deadline .29.95 Deadline .29.95 Deadline .29.95 Deathalon .29.95 Stable Simulator .33.50 Frogger .34.95 Jawbreaker .29.95 Knight of Diamonds .34.95 Legacy of Liylgamyn .39.95 Pinball Construction Set .39.95 Spi's Demise .29.95	28.30 28.30 27.60
Sea Fox	20.70 13.80
Sea Fox. 29.95 Spy's Demise. 19.95 Starcross. 39.95 Strip Poker. 34.95 Temple of Apshai 39.95 Thunderbombs. 19.95 Ultima II. 59.95 Ultima II. 59.95 Wizness. 49.95 Wizardy & Princess. 32.95 Wizney & Princess. 32.95 Wiznuk & Princess. 39.95 Wizolus 39.95	27.60 26.90 27.60
Thunderbombs. 19.95 Ultima II. 59.95	13.80 41.40
Ulysses & Golden Fleece	24 00
Wizard & Princess	35.35 22.75 35.35
Wizplus 39.95 Zaxxon 39.95 Zork I, II, or III 39.95	27.60 27.60 27.60
	27.00
SUPPLIES LIST Dust Cover - Apple 2/2E\$9.10	\$6.85
Elephant Disks SS/DD (10)	94 95
Epson MX-80 Ribbon 2-Pac	21.15 12.55 18.85 17.70 29.40
Maxell MD1 Disks (10 Pack)	29.40 17.10
Starwriter Film Ribbon	17.10 4.50 4.65
SUPPLIES LIST Dust Cover - Apple 2/2E \$9,10 Elephant Disks SS/DD (10) 37,00 Elephant Disks SS/DI (10) 34,00 Descon MX-80 Ribbon 2-Pac 28,00 Flip-N-File (Disks) 29,95 Maxell MD1 Disks (10 Pack) 51,90 NEC 8023 Ribbon 2-Pac 19,95 Starwriter Film Ribbon 5,50 Starwriter Rivlon Ribbon 5,75 Trunk Floppy Storage 29,95 Verbatim MD 525 Softpack 34,00 Verbatim MD 525 Hard Pack 35,00	21.50 26.95
Verbatim MD 525 Hard Pack	27.60
BUSINESS LIST	SALE
Accounting + Gen Ledger IIE\$450.00 BPI General Accounting	\$310.95 301.60 42.45
DB Master Stat Pack	
DB Master Version 4	69.50 69.50 247.70 293.75 158.90 598.75
Market Microscope	598.75 190.50
CDEX Visicalc IIE Training. 59.95 DB Master Stat Pack. 99.00 DB Master Version 4. 350.00 Down Jones Market Analyzer. 350.00 General Manager II. 229.95 Market Microscope. 700.00 PVS File II OF IE. 125.00 PFS File II or IIE. 125.00 PFS Report II or IIE. 125.00 Versaform 389.00	85.95
PFS Report II or IIE. 125.00 The Accountant. 129.00	85.95 85.95 99.25
Versatorm 389.00 Visicalc II or IIE (Special)	263.00 172.00 189.90
Ine Accountant 129.00 Versaform 389.00 Visicalc II or IIE (Special) 250.00 Visidex 250.00 Visife 250.00 Visife 250.00 Visife 300.00 Visitrend/Visiplot 300.00	189.90 189.90 227.85
	227.85
800-233-3237	
For Orders Only Apple [*] is a registered trademark of APPLE COMPUTE	R INC.
CHECK ONE: VISA DASTE	RCARD
Card# Exp	
Telephone	
Name	
Address	
City	
StateZip	
Please enter my order for:	
Please specify machine:	
Please send free catalog.	

tion of VDP color reveals 16 separate colors. No buts about it.

Supplementation, Not Replacement

As we work our way through these comparisons, remember that these delightful and revolutionary VDP graphics characteristics will not replace current Apple graphics. With the StarSprite system and Super-Sprite board, new VDP features (and PSG sounds, filters, and Echo II speech synthesis) will add to current Apple 6502 graphics and sound capabilities. Supplementation and enhancement are what this article is about-not replacement. Learning to incorporate sprites and PSG sounds into programming routines should be a fairly comfortable transformation, built upon already existing Applesoft knowledge and graphics techniques.

Scrolling Routines

Apple scrolling moves 8K of jumbled-up hi-res locations in a jumbled-up algorithm. With VDP scrolling, you merely move the name table's pattern data 1, -1, 32, -32, 33, -33, 31, -31 screen positions to scroll the screen right, left, down, up, or diagonally—a straightforward algorithm involving a mere $\frac{3}{4}$ K (768 bytes).

Collision Detection

With normal 6502 graphics you may use vector shapes from either Basic or machine language and use PEEK (234) or its machine language equivalent to detect collisions. But there's a problem: Vector shapes are too slow for most purposes. With block shapes you must do various types of EORs, ORAS, ANDs and masks at the machine language level to end up with collision checking, which is usually inaccurate and too often slows down your animation. From Basic you can forget it completely.

Sprites used in VDP graphics animation move so quickly with so little chronological overhead that even crude parameter checking will often suffice for collision detection. If you need exceptionally good and fast collision detection, have no fear—Ampersprite.int is here. This is an interrupt-driven version of Ampersprite, included with the StarSprite I software automatically given to all SuperSprite board owners.

In this language, the VDP status register is checked up on 60 times per second after each video frame refresh. If a collision is found, PEEK into location 232, after which a quick parameter check will identify the collision. StarSprite II contains two sample games, one of which was written with Ampersprite and uses parameter checks for collision detection; the other uses Ampersprite.int, which is interrupt-driven and simply checks location 232 for collisions.

Why are the above sample games written in Basic (Applesoft with Ampersprite as the main video manipulator)? Because, unlike 6502 graphics, most VDP applications do not require machine language. Ampersprite was invented to preclude the necessity for machine language, which intimidates many Apple users. Examine the performance comparison chart from last month's Fudge It! column. See what I mean? We're not fooling around with this new StarSprite/SuperSprite/Ampersprite system-we're talking true quantum-leap transformation here!

Shapes and Animation

One aspect of 6502 graphics that has always proved troublesome for most Apple users was the needless complexity involved in animation. Here are just some of the headaches for your average animator: preshifted shapes with concomitant waste of memory, page flipping, movement routines whose edge-ofshape bits were background colored to erase-as-you-draw (but which necessitated bland, featureless backgrounds) and flicker from shapes being too large or numerous.

Then there's the two-dimensional destructive aspect of all 6502 graphics animation. VDP graphics are multiplane, like Disney animation. With SuperSprite board use, sprites each have their own plane, as do the pattern plane, backdrop and 6502 graphics plane.

When you move a shape in an Apple 6502 scene, it leaves a hole in the background and erases the background bytes at the new location. This is no way to program animation!

Popular packages have attempted to cope with this mess with the following animation methods:

1. Double XDRAW

2. Block shape shift animation

3. DRAW/DRAW with background storage and refresh

4. Block, two page flipping

5. Block, one page (2nd page for background storage)

6. Block, one page (erasing done with shape border)

7. Sliver restore/erase

8. Various combinations of masking, shifting, EORing, etc.

Vector shapes always have been too slow, block shapes too demanding on memory and unnecessarily complex; HPLOT shapes always have been too slow and too narrow in potential scope of application.

Animation on a VDP-based system is simply a matter of moving the sprites around by changing their X-Y coordinates. There's no erasing and redrawing, no flicker, no fuss, no extra memory or buffer requirements, no two-page flipping, and no magic words to say. There's no complexity at all; a FOR-NEXT loop (within which X and/or Y coordinates are changed) is all that's required.

10 FOR E = 0 TO 208: & AX0, E : NEXT

This simple Basic line has more animation potential than all the machine language 6502 animation routines ever conceived, as I wrote last month. It will move sprites, but not block shapes. A sprite and a block shape are both bit-mapped objects constructed of bytes, whose "on" bits are (figure) the sprite or block shape, and "off" bits are (ground) the invisible or background portions of the shape. Both are placed upon the screen according to the assigned shape coordinates.

There's a big difference here: Sprites can have any on-screen or offscreen X or Y coordinates, while block shapes need on-screen coordinates whose horizontal resolution is 40. In other words, there are 256 possible horizontal sprite coordi-nates, but only 40 possible block shape coordinates. Block shapes are given X coordinates representing the horizontal byte column, while sprites are given screen-pixel X coordinates. Single block shapes must move sideways 7, 14, 21 (etc.) dots at a time. For smaller movements, you must use wasteful sequences of pre-shifted block shapes. An alternative is shift animation, first presented in Hi-Res Secrets. This animation method allows block shapes to move a dot at a time, but it's slow.

There's another problem. Step increment values of one, three, five, seven or more will give you nasty color changes on anything but white block shapes; a figure will flicker back and forth between hi-res colors if you move in any of those increments. Thus, both byte-sized animation movements and shift animation will give you color flicker, unless you use only white shapes, which doesn't create very colorful games.

The alternative is to make 2-, 4-, 6-or 8-bit movements entirely with block shapes, or to use both double shifts and constant page flipping for shift animation, which slows it down further. It goes without saying that color flicker and color clash (6502 hibit-on color horizontal to hi-bit-off color) are *not* problems with the VDP graphics.

Yes, I do work for Avant-Garde Creations. Make no mistake about that. Nevertheless, my praise of SuperSprite technology stems from its potential to *revolutionize* Apple graphics.


The Sprite Miracle

You're probably wondering about this magic word "sprite." Just what is it about that type of video methodology that makes it so much faster and cleaner than block, HPLOT and vector shapes? Well, in simple terms, the way sprite moving works is to update a couple of pointers, but the way block shape (the fastest of all 6502 shapes) moving works is to transfer a block of hi-res, bit-mapped data from one rectangular section of hi-res RAM to another. While sprite moving involves two pointer updates, block shape moving for a shape equivalent to that sprite might involve 160 byte transfers, and possibly an additional 160 byte transfers to restore the background at the previous location.

Conclusion

In conclusion, I think it's obvious that we're at the brink of a revolution in Apple graphics that within a year or two will affect virtually every Apple II or IIe. Because speech, music, and sound effects (and especially a PSG whose sound effects do not slow up either VDP or 6502 processing) are now Basic-accessible, Apple graphics now can compete with any on the market today. You programmers out there will immediately recognize the fact that the central impediment to decent sounds on the Apple is that once they begin, they monopolize the 6502 and prevent time for good animation. This is why most Apple arcade game sounds have been so peepy-poppy and clicky-clacky for the last four years.

It's high time that Apple video processing was assigned to a video processor, not a data-computing chip (6502), and it's high time that Apple audio processing was assigned to an audio processor, not the overworked little 6502. Why should Apple's arcade games continue to be so inferior to arcade machines? The technology and software is at hand to bring Apple to the state-of-the-art in one swift stroke. What are we waiting for?



Circle 401 on Reader Service card. Quality you expect, at a price you don BECK DOUBLE DENSITY DISKFTTFS DOUBLE SIDED SINGLE SIDED

Our message to you is simple. If you like the quality of Dysan, Verbatim, 3M, et al, you'll like the quality of Beck soft sector, 51/4" flexible diskettes. The only major difference is cost. We're less expensive. In fact, a lot less expensive.

BECK

25

PACK

BECK

Why does Beck cost less?

Our philosophy is: Excellent quality and reliability, at a cost that beats the jackets off other diskettes. We can do it because we (1) put our money into the product, not megamarketing schemes and fancy packaging; and (2) sell our money-saving 25-diskette pack to you direct via a toll free order line, so you get fast, door-to-door service efficiently.

When you buy Beck, you've got the best. Beck Quality, Beck Reliability. And, of course, Beck Price.

1D, soft sector 51/4" diskette \$2.19 each 2D, soft sector 51/4" diskette \$2.79 each

For IBM, Apple, TRS and 97% of popular microcomputers.

1-300 BECKIMIEG

double sided, double density

soft sector

sort sector sort sector diskette

order toll free 1-800-232-5634

What about quality and reliability?

At Beck, our success as a diskette manufacturer depends upon our ability to provide you with a fully reliable, quality diskette - every time. For that reason we take no shortcuts. You get the best because we are committed to excellence. Every diskette is manufactured to very strict quality standards. We test and retest 21 times throughout the manufacturing process to insure compliance with no less than 42 rigid specifications. We make sure you get the very best a 100% certified, 100% error free diskette.

> Our satisfaction money-back guarantee and full " 7 year warranty are proof of our commitment to excellence and confidence in our product.

(in New Hampshire call 924-3821)

Order Toll Free 1-800-232-5634. Available in 25 pack only, plus freight. Complete with hub reinforcing rings, Tyvek envelopes, color coded user lables, and nonmetallic write protect tabs. All Beck Diskettes meet or exceed ANSI specifications.

Book Reviews

Silicon Valley Guy Handbook by Patty Bell and Doug Myrland

Avon Books 959 8th Ave. New York, NY 10019 Softcover, \$3.95

Т

L ake this quiz.

- 1. My friends call me
 - a. Collect
 - b. Irresponsible
 - c. In for consultation
 - d. Dragon Master
- 2. I am most afraid of
 - a. Norman Bates

b. Tylenol

c. Telling my mother I'm sleeping with a person from a different religious persuasion.

- d. De-rezzing my own program.3. As a small child I liked to play
 - a. Doctor and Nurse
 - b. Cowboys and Indians
 - c. Hide and Seek
 - d. Master Control and Robot

4. The man I admire most is

- a. Taller than me
- b. Richard Nixon
- c. Alex Karras
- d. Steve Wozniak

If you answered d. to any of these, you may enjoy the *Silicon Valley Guy Handbook*. If you answered d. to all the above, you probably are a Silicon Valley guy (or gal). With the handbook you can follow Ray FIFO (First In, First Out) from childhood (learning how to tap into the Bell System's longdistance network) through getting on-line (get to know your modular office unit) to burnout at age 36.

Will Ray be able to access that cute little program down in word processing? Punch my code! He may go subroutine or main program. You'll have to buy the book to find out. If the terms get confusing, there is a glossary at the end of the book.

What makes a Silicon Valley Guy? Clip-on tie, plastic pocket protector, beeper, and worn-out tennis shoes. He hangs out down at the Radio Shack. He lives on cola and junk food. The best place to eat is the one with the most vending machines. This book sets a new standard for computer hackers with satire that hits close to home. Don't share it with your computer friends if you want it back.

> John R. Tkach Bozeman, MT

The Official Computer Hater's Handbook

by D. J. Arneson

Dell Publishing 1 Dag Hammarskjöld Plaza New York, NY 10017

Softcover, \$3.95

f you are wondering what to give your computer-hating friends for Christmas, D. J. Arneson may have solved your problem. The Official Computer Hater's Handbook, like others of its ilk, is good for a laugh. At \$3.95, maybe that's a bargain.

The Handbook's underlying formula has proven successful in the past: Choose a target (in this case the stereotypical hacker), and then define your victim in terms that will make everyone else feel superior. Ridicule his appearance, his habits and his goals. But do it in such a jolly good-natured way that nobody will take offense.

The Handbook takes a weak premise (computers are hateful) and tries to make something of it. It borrows some standard devices from popular culture, recognizable by the widest possible audience, and reiterates the theme well beyond normal endurance: "101 Things to Do with a Dead Computer." "Murphy's Laws." The requisite "Glossary." You get the idea. Arneson comes through with some good lines, but you won't be overwhelmed.

I rather liked "Warheads of the

Future." We're first reminded of the classic "computer error" back in 1980, when the Pentagon's best silicon-based minds told us the U.S. was under attack by the U.S.S.R. The error was detected in time to prevent "the end of the world as we know it." Well, putting those electronic marvels to good use, the Handbook suggests the result might be new warheads that would pack a wallop the equivalent of .01 megagrams of flint, "equal to 3 times the destruction wrought on William Tell's apple." The deployment system? Why, "Dunce Pack II," of course.

The text is generously relieved by interesting photos and drawings. The design is attractive and the typesetting clean. The language, if not brilliant, is at least clear. So your investment will not be for naught. But if any of your friends happen to be female, you'd be wiser to spare them. It's probably true that more men than women are involved with beeping, but Arneson's thrust is almost exclusively male. Women are parodied fairly tastelessly (e.g., an illustrated play on silicon vs. silicone; ASCII = "the key to your girlfriend's apartment"), but after all, this author is clearly not aiming for a sophisticated audience.

So if you were planning to put this one on the shelf next to Hofstaeder's Godel, Escher, Bach, reconsider.

> Linda Stephenson inCider staff

Apple Machine Language by Robert D. Rosen

Holt, Rinehart and Winston 383 Madison Ave. New York, NY 10017 Softcover,\$19.95

People who write assemblylanguage programming books tend to assume too much hardware and software knowledge on the reader's part. To learn assembly programming, one does not need terribly advanced programming experience—given a well written tutorial text. With Apple Machine Language, Robert Rosen has produced a very satisfying introduction to assembly programming for the Apple user with either beginning or intermediate Basic experience.

Rosen approaches the subject with hands on and moves, generally, from the bottom up. First, he gives a short but informative review of binary and hex bases and of the uses of RAM and ROM. Then, he jumps right into the Apple monitor program to see what it can do: display memory one byte at a time or in larger chunks, change the contents of memory, or turn a machinelanguage listing into assembly language. Each command, with variations that we are stepped through, brings in a new aspect of assembly programming-memory addressing, data transfer through direct and then indirect maneuvers. the simplest assembly-language instructions in machine and then mnemonic code. Rosen anticipates and clearly answers our questions: Why are memory addresses displayed in a certain pattern? What does each column in an assembly listing mean? How can I display a listing longer than one screen?

What Rosen does on a local level—alternating a little technical information with each hands-on "experiment"-he does on a larger scale over the entire book. Chapter 2 covers general operations-ways of moving bits around. Then, chapter 3 treats us to an interesting application: Apple graphics displays produced by ROM subroutines. Flotting, displaying text and producing screen attributes make ASCII codes, logical operations and subroutine effects on registers pleasant and meaningful. After proving that assembly language can produce useful results, in chapter 4 Rosen brings us back to some straight technical work on loops, branches and jumps. Along with the mini-assembler and nested

loops, we learn about making music with the Apple sound capabilities. Chapter 6 covers a number of arithmetic operations. After introducing matrices, chapter 7 then shows us how to create shape tables for graphics. The book concludes with a chapter on indirect addressing, interfacing assembly language with Basic and debugging assembly-language routines.

Review questions for self-testing are included at the end of each chapter. Appendices include instruction mnemonics, addresses of built-in subroutines and a crossreferenced glossary. The book's only notable omission is a discussion of hardware. One would not learn from this book that there is any difference between a memory location and a 6502 register; in fact, the term 6502 never appears. Inclusion of a simple diagram of 6502 architecture would have been helpful.

However, for those who want a serious but interesting introduction to assembly programming, Apple Machine Language is a very good place to start.

Virginia Schaefer Brookline, MA

Microcomputers Can Be Kidstuff

by Anna Mae Walsh Burke Hayden Book Company Inc. 10 Mulholland Drive Hasbrouck Hts., NJ 07604 Softcover, \$8.95

f there is one subject I know well, it is kids! Besides being a kid once and having them, I have taught thousands of kids everything from ABC's to computer literacy.

I can just imagine young Johnny reading this simplified computer book with both parents looking over his shoulder anxiously waiting for him to turn the page. It is that good!

The publishers advertise this book as "a friendly guide to using a

micro in your home and school." And friendly it is! It is very understandable and has excellent illustrations.

You will be taken on an exciting computer information trek. First, you will be reintroduced to computer history. Remember UNI-VAC? Then, you'll discover the many uses of the computer, from space exploration to graphic advertisements.

Once your appetite has been whetted, the author acquaints you painlessly with some elementary computer terms. You will learn the differences between hardware and software, what a micro-chip is and how it is made. An excellent glossary is also included.

The chapter I like best deals with computer "talk." It describes several computer languages and gives samples of each for comparison. Later in the book, you get to try your hand at two of the easier languages—Pilot and Basic.

The book is a bit deceiving. Though it appears as a kiddie primer on computers, it really is quite comprehensive. You'll learn much about programming, including how to write an elementary flowchart. Once you write your first program with the aid of this book, I'm convinced you'll be hooked on computers for life.

Don't miss getting this book for the kid in your life...or just for yourself. I won't tell!

> Dr. Nancy White Kelly Stockbridge, GA

Secrets of Better Basic

by Ernest E. Mau

Hayden Book Publishing Co. Inc. 10 Mulholland Drive Hasbrouck Hts., NJ 07604

Softcover, \$14.95

A ssume for a moment that you are a fairly proficient Applesoft programmer, having mastered the Applesoft manual with ambitions of writing more advanced programs.

All well and good, but do your programming techniques waste valuable memory space? Do your programs execute as quickly as they could? Are you handling numbers quickly and accurately?

If you find yourself answering "No" or "I don't know" to most or all of those questions, then Secrets of Better Basic may be the book you need to polish your programming skills. Author Ernest E. Mau begins by defining basic computer terms, explaining how a personal-sized system is set up and how it works. Mau also makes useful suggestions for buying and using hardware and software. The book is written in a "let's get it straight" tone where Mau assumes nothing about the reader's preknowledge and therefore he wants to make sure you know what *he* is talking about.

Mau begins his discussion of programming by reminding the reader of the basic steps in approaching a programming job: identifying and evaluating the problem, devising a workable solution, creating a flowchart of the proposed program, coding a program and then testing, debugging and running it. Again, elementary stuff to many, but these may be new concepts for some selftaught Applesoft programmers.

Having spent a third of the book laying the groundwork, Mau now jumps into the heart of his subject by showing you how to strip your final program code to the essentials, such as dropping REM statements and overlong or unnecessary variable names to save time. Examples of cluttered vs. purged programs are shown where time savings can be calculated in minutes rather than seconds.

Various forms of Basic (and there are many) are also described with how they handle numerical functions and at what speeds. He explains the relative speed savings in dealing with integers and real numbers and working on a single or double precision basis. Ways to speed up numerical operations and to make sure that your results are accurate are examined.

"Mau makes frequent reference in his programming examples to Apple Integer and Applesoft Basic."

Mau also includes tips on elimination of unnecessary characters from your code, how to make FOR-NEXT loops and IF-THEN statements more efficient, compressing several program lines onto one line and using string variables to increase speed. Frequent references to the various types of Basic demonstrate how these approaches may be applied for the version you may be using.

This book is not Apple-specific. Mau's examples are coded in Microsoft Basic (two disk versions are available for Apples). On the other hand, Mau makes frequent reference in his programming examples to Apple Integer and Applesoft Basic, explaining how the techniques will work for the different codes.

In the body of the text is a comparison chart of commands and intrinsic function commands available to seven popular Basics, including Applesoft, Apple Integer, and Microsoft's MBasic and GBasic. This feature proves valuable to the reader as he attempts to adapt the examples in the book to an Apple code.

Better Basic is a practical and readable volume which, if studied carefully, will help the reader to eliminate sloppy programming habits and to get more performance from his system.

> **Brian Murphy** Fairfield, CT



MICRO CHEF TM It's Simply Delicious! BORED WITH YOUR RECIPE COLLECTION?-MICRO CHEF's data disk is filled with specially selected, fully tested gourmet recipes. A ROMANTIC DINNER FOR TWO?-Scale down the serving size at the press of a button. A BIG BASH?-MICRO CHEF will recompute quantities for from 1 to 999 servings. GOING SHOPPING?-Print a shopping list keyed to the recipes you are going to prepare HUNTING FOR THAT LOST RECIPE?—Use MICRO CHEF as a high speed, multi-field index to find favorite recipes in card files, gourmet magazines and recipe books GOT A BUSHEL OF ZUCCHINI?-MICRO CHEF will match your requests for ingredients, cuisine, course, time, difficulty, occasion, etc. in seconds. There are 14 index fields in all. GUESTS COMING FOR DINNER?-MICRO CHEF will make sure that you don't serve them the same thing twice. Return compliments by giv-ing them 3"x5" printed copies of recipes. COLLECT RECIPES?-Our recipes are great, but MICRO CHEF lets you create personalized data disks. Swap with friends and refine your collection. Apple II+, Ile, or compatible, 48K, 1 disk drive. Available for the IBM PC, too Originally developed for restaurants, caterers & other professionals. HOME VERSION JUST \$39.95 30 DAY MONEY BACK GUARANTEE Credit Card Orders • 24-Hour • Toll-Free 800-227-1617 ext. 258 800-772-3545 ext. 258 in CA or send a check today to: **RHYTON GOURMET** P.O. Box 30405 Bethesda, MD 20814 Wine Connoisseur, a cellar inventory and record of tasting notes that is the perfect complement to MICRO CHEF. Includes an instructional disk that teaches how to select and taste wines. Also \$39,95. Both for \$70. Visit us at San Fran. Applefest booth 824.

Software Reviews



Music Games

Music Games, a set of 12 programs on one disk, teaches musical concepts that range from the most basic Moving on the Staff to more complicated rhythm, notereading and memory skills.

The first program shown on the Menu is "Bach the Younger," a rendition of "Solfeggieto" by Karl Philipp Emanuel Bach. The players are instructed to select the program from the menu, enter tempo and enjoy.

Note Recognition Programs

Four of the games deal with note recognition: Moving on the Staff, Flash Cards, What's My Name? and Note Finder.

Moving on the Staff is a program that can be used by the youngest music students. Low-resolution graphics present a large staff and three notes. The player must press one of three keys to indicate the direction of the tones that are sounded and presented graphically. Each of the keys represents the initial sound of the word (U for up, D for down and S for same). The player has three chances to choose the right answer. Since there are only three possibilities, the program is a positive experience for even the youngest music student.

What's My Name is another program for young children. It has large, easy-to-see graphics, and it teaches the names of the keys on the piano. It does, however, require the student to type the names of the piano keys, #for sharp and < for flat.

Flash Cards, a high-resolution program that teaches and reinforces the notes on the staff, introduces something I have not seen in other music programs: It includes five clefs, not just the treble and bass clefs. It is therefore appropriate for students of many instruments. In a series of ten questions, the student is given three chances to name the note. If he/she does not answer correctly after three tries, the name of the note appears in its correct place on the staff.

In Note Finder, the weakest of these programs, four octaves of piano keys and the staff are drawn on the screen. When the player types the name of a note, small lines appear on the drawing, indicating the piano key named and shown on the staff above. There is no real goal to this game, and children lose interest quickly. The second problem occurs when the player requests A-flat. The note-indicator line is placed so close to the edge of the key that it appears to indicate G instead.

Rhythm

There are five programs in this section: Counting Aid, Measure Count, and Rhythm 1, 2 and 3.

The rhythm programs all require a game paddle. Each of the games first displays four quarter-notes to establish a beat and a rhythm which the player tries to tap out using the game paddle. Rhythm 2 uses quarter-notes, half-notes, dotted half-notes and whole notes: it is the easiest drill to master for most students. Rhythm 1 is a low-resolution graphics program that shows only the stem of the notes in the rhythm. The stems show patterns consisting of quarter-notes, eighth-notes, sixteenth-notes and triplets. Rhythm 3 creates patterns using eighths through whole notes. The computer then plays the correct rhythm as shown on the screen. It does not repeat the correct pattern, nor does it play the pattern that the student typed in. One of the children who tried the program became indignant, saying, "It could show you what you put in when you make a mistake! Then I'd know what I did wrong." In this case, she was using an Apple Joystick whose clicker has a stiff action. This made it difficult for her to enter an accurate rhythm, even when entered slowly, as the directions recommended.

While the graphics in these sections are excellent, the instructions are not well written. They are densely printed (a problem that occurs in many of the programs) and English usage is sometimes poor.

Counting Aid asks the player to "enter the rhythm from your music according to the handy coding." By using control-Z, you can refer to the screen version of the instructions—a

		,
atlantic UP TO	SPECIAL DISCOUNTS	
	les Away II 54.	95
	ey II 110.	
		10000
	D. (Best Nibble Copier) 68.	
	kiin Computer Ca e lie Computer Ca	2020
List Bries Out Bias	HOBBY	× *
Program List Price Our Price Program List Price Our Price Prog Starcross 39.95 27.00 DB Master Ver. 4 350.00 230.00	ram List Our Price	
	Boss 24.00 16.	
	Graphics Magician (New	
Hard Hat Mack 35.00 24.00 D Base II 700.00 415.00 Ver.		
AZIGC 33.55 ET.W THE INCIDING SACK 115.00 THE ALASI	ka Card 99.95 73. ka Card 129.00 105.	
Utilima III - Exodus 54.55 41.00 Magic Calc 145.55 40.00 Rean	ale Basic 34.95 24 .	
Death in the Caribbean 35.00 zo.00 The General Manager II 229.95 150.00 Copy	y II Plus 39.95 28.	
ine Quest 19.95 13.30 Magic Window II 149.95 93.00 Pron	to Dos 29.50 20.	
Current and Current an	ty City 29.50 20. ble Take 34.95 24.	
	faces 20.00 14.	
Minit Man 19.95 13.50 The Dictionary 99.95 65.00 Appl	le Mechanic 29.50 20.	
Suspended 49.95 34.00 Supertext - Pro 99.00 70.00 TASC	C Compiler 175.00 126.	
NIGHT MISSION PHIDAIN 29.95 20.00 ISt Class Main 74.95 00.00 Bog	a Plot 39.50 27. of Tricks 39.95 29.	
ZORK I, II, OF III 39.95 Z7.00 Real Estate Analyzer II 195.00 120.00 Meril	lin Assembler 64.95 47.	
Flight Simulator 33.50 27.00 Pie Writer (New Version) 149.95 105.00 Meri	lin Combo Pack 119.95 80.	
Witness 49.95 34.00 Multiplan 250.00 175.00 Back	k-it-Up III 74.95 56.	,00
Deadline 49.95 34.00 Wordstar with Z Card 495.00 350.00 Time Zone 99.95 65.00 Dow Jones Market Analyzer 350.00 275.00	HOME	
Time Zone 99.95 65.00 Dow Jones Market Analyzer 350.00 275.00 Sherwood Forest 34.95 26.00 Format II Enhanced 150.00 105.00 Prog	ram List Our	
Wingerday 40.05 36.00 Word Juggler //E 220.00 175.00	e Accountant 74.95 48.	
Kalabt of Diamondo 24.05 95.00 Zarday 210.00 145.00 Huma	e Accountant 74.95 48. Il Express: Pro. 129.95 85.	
Frogger 34.95 24.00 Sensible Speller 125.00 62.00 Have	es Terminal Prog. 90.00 65.	
Sargon II 34.95 25.00 PFS: File 125.00 82.50 Typin	ng Tutor II 24.95 18.	00
Cubit 39.95 29.00 PFS: Report 125.00 82.50 Bank	c Street Writer 69.95 48.	00
Cosmic Balance II 39.95 29.00 PFS: Graph 125.00 82.50 SAT Galactic Adventures 59.95 41.00 Bookends 124.95 79.00 SAT	English 1 30.00 21.	
Mass 0040an 20 05 91 00 Mass	ter Type 39.95 27.	
Bank Alley ED OF 44 00 EDUCATIONAL MANDWARE MICH	o Cookbook 40.00 27. Ine Machine 64.95 44.	
Geopolitique 1990 39.95 29.00 Price Price Price		
Enidemia 20.05 20.00 in Search of the Most Okidata I fails		~
Critical Mass 39.95 27.00 Hey Diddle Diddle 20.00 Microline 83A FT 669 Item	ACCESSORIES Our	
U-Boat Command 29.95 20.00 Facemaker 23.00 Microline 92 515 Snooper Troops 1 or 2 31.00 Microline 93 880 Syste	em Saver 70.0	
ZADAUTI 33.53 20.00 Story machine 24.00 NEC House	em Saver 70.0 s Micromodem II 259.0	
Millionalie 73.33 04.00 Delta Drawing 41.00 9023A w/Graph. Par. 405 114/04	s Micromodem II	
The Dark Crystal 39.95 27.00 Rhymes and Riddies 20.00 Brather NR-1 625 Hayes The Serpent's Star 39.95 27.00 Sticky Bear Numbers 29.00 Epson w/to Sticky Bear ABC 28.00 Epson 566 TO Dark	erminal program 295.0	00
Udesta Chess 7.0 09.95 52.00 Sticky Bear Boo 29.00	addles 28.	55
Coverse of Ersitan 20.05 20.06 Uid Ironsides 29.00	pysticks 39.9	
North Atlantic '86 59.95 43.00 Gertrude's Puzzles 33.00 1510 Parallel 675 TG Se	elect-A-Port 42.	
	osoft Softcard 238.9	
Germany 1985 59.95 41.00 Bumble Games . 29.00 Amdek Color Plus 300 The G	Grappler 120.0 port RAM Card 75.0	70.53
Ultima II 59.95 41.00 Juggie's Rainbow 22.66 Amdek Color II Plus 430 MICro Rendezvous 1.1 39.95 27.00 Compu-Read 26.66 Amdek Color II 91us 430 MICro	bsoft RAM Card 75.0 Joystick 45.0	
Rendezvous 1.1 39.95 27.00 Compu-Math 34.06 Amdex Color III 375 Kraft Titan Empire 34.95 24.00 Computer SAT 60.00 DVM II - RGB Inter- 146 Mock	kingboard Cal	72.00
Shelling Res w/Primer 27.00 1ace 149	us Hard Disks Cal	
Wiz Plus 39.95 27.00 SAT Wd. Attack Skills 34.00 Amdek 300A Amber 165 Ultrat		00
Broadsides 39.95 29.00 Whole Brain Scelling 24.00 Taxan 210 Color 299 Accel	lerator II 475.0	
Microbe 44.95 30.00 The New Step by Step 88.00 Total Roberts And R		
Beagle Bag 29.50 20.00 Decimals—Eduware 34.00 NEC 12" Color 325 E-2 P		
Beneath Apple Manor Spec. Ed. 29.95 20.00 Fractions-Eduware 34.00 USI 12" Amber 169 Satur Plasmania 34.95 24.00 Counting Bee 28.00 USI 12" Green 149	m 128K RAM 375.0	JU
Plasmania 34.95 24.00 Counting Bee 20.00 Disk Drives Over Sammy Lightfoot 29.95 20.00 Troll's Tale 20.00 Disk Drives Over	MEDIA Our	
Stellar 7 34.95 24.00 Dragons's Keep 20.00 Micro SCI A2 200 Eleph	nant 5% SSSD/10 20.0	
Ent City So an Micro SCI A2 w/contr 325	atim 5% SSDD/10 20.0	
Choplifter! 34.95 24.00 Hands On Basic 59.00 Rana Elite 1 w/contr 360 Maxe	NI 514 SSDD/10 28.0	

For Fast Delivery send cashier's check, certified check or money order. Personal and company check allow 3 weeks to clear. Shipping - Software (S2.50 minimum). C.O.D. add an additional 31.50. Shipping - Hardware (piesse call). Alaska, Hawali, Canada, PO, APO and FPO 35.00 minimum. Foreign orders - 515.00 minimum and 155 of all orders over \$100. Mastercard & Vise (include card \$\eta\$ and expiration date). Connecticut residents add 7.5% sales tax. We ship same day for most orders. Prices subject to chenge without notice. Scheel purchase orders accepted. All roburns must have a roturn awthetization number. Call 203-258-4596 to obtain one bolers roturning goeds for replacement. If something you would like is not listed, just call. If we don't have it, we can get it

ORDERS ONLY TOLL FREE - 7 DAYS/WK **1-800-243-4536** For inquiries and Connecticut Orders Call (203) 268-4596

VISA'

terCord

chart which shows the codes for entering notes-but it is distracting to switch back and forth. An alternate chart is provided in the booklet. Although not mentioned, each note must be entered separately until the two measures are complete. Then the smallest value is established, and lines link two measures of these notes with the two measures typed in. The rhythm is then played once. Although the instructions in the booklet state that you can repeat the entry by pressing return, I was not able to do this. Return sent the program back to the menu.

Measure Count is fun and challenging. Based on a familiar math game, the object is to add the note values in a measure until the total count is reached (for example, in a 2/4 measure, the notes must add up to 2, with the quarter note equal to one beat). The computer enters notes at random and adds the score. You do need to understand fractions and decimals to be able to play the game at all levels, but all of the children who tried this game enjoyed it. The younger ones especially appreciated the fact that if they chose too large a note, they were instructed to try again, with suggestions for appropriate entries.

Ear Training

Hearing is Believing could be an excellent ear-training game. As a simple tune is played, the notes (except for the number that the player wishes to be left out) appear on the screen. The player is then asked to type in the names of the notes that do not appear. If you want the melody repeated, you can do this by pressing P. If you answer correctly, or have tried three times and not guessed the melody, the notes with their names



appear on the screen. Unfortunately, at this point, you can no longer hear the tune repeated; and if you guess the right answer, the response is a rendition of "Clementine," rather than the original melody.

The object of Memory is to pick out the notes of a scale that have been played. The names of the notes appear on the screen in ascending order, and then you choose the number you wish to guess. That number is then played. You can choose whether you want the letter to light up or not. a factor that increases or decreases the difficulty of the game. While the idea behind this game is good, the execution leaves much to be desired. The player has a choice of the speed at which the notes will be presented (from 1 to 255), but this doesn't necessarily produce the tone represented by the letters on the screen. Speeds 1 through 3 produce only a series of clicks from the Apple speaker.

In most of the other games, each answer in a series is entered separately. But in this game all the answers must be entered at once. This is not clear in the instructions; the game doesn't give the player a second chance.

In sum, Music Games presents some enjoyable and educationally sound programs. It has a retail price of \$29.95 and is published by Howard W. Sams & Co. Inc., 4300 West 62nd St., Indianapolis, IN 46268. ■

> Janet Meizel Davis, CA

Apple Cider Spider

n Apple Cider Spider, a hi-res game that combines real-time animation, mazes and sound, a little spider in a cider mill stays out too late one night and is now faced with the difficult task of finding his way back to his web. Obstacles include apples rolling toward the crusher, apple juice pouring into jars, frogs, birds and flying arrows.

There are seven levels of play: a teddy bear level for young children

Apple II E \$1149.00 Apple Monitor III w/ Stand \$ 199.00 Apple Disk II \$ 399.00 Apple 80 Col. Card . \$ 99.00 Apple 80 Col. Card . \$ 99.00 Apple Extended 80 Col Card \$ 249.00 Apple II E Starter System II E, 80 Co. Card, Monitor III, Monitor Stand, Disk II +, Controller \$1699.00
Rana Systems Elite I

— —	7

Hayes

Micro Modem II	\$275.00
Micro Modem II w/Terminal Program	4900 00
Smart Modem 800	105 05 12
Smart Modem 1200B for IBM	\$467.00





ACE 1000 w/color \$919.00

FRANKLIN

Starter System ACE 1000, 12" green screen monitor, RANA Elite I Disk Drive & Controller \$1469.00 Starter System w/EPSON MX80 III Printer Interface Card and Cable \$1829.00 ACE 1200 (1 Disk) . \$1799.00 ACE 1200 (2 Disk) . \$2199.00



_ _ _ _ _ _ _ _ _ _ _ _ _

RX 80 Printer \$275.00
MX 80 FT Printer \$430.00
MX 100 Printer \$585.00
FX 80 Printer \$535.00
FX 100 Printer \$689.00
GRAFTRAX for MX Series \$ 55.00 (Specify printer)

OKIDATA

ML 80 .	•		2				•					•								,	,		•	\$	3	0	0	.0	0
ML 82A	ί.										•	•	•	•		•				•	•	•	•	\$	3	7	9	.0	0
ML 83A							•	•		•		•					•				•	•	•	\$	5	9	5	.0	0
ML 84P	ί.																							\$	9	1	9	.0	0
ML 845																								\$	9	8	9	.0	0
ML 92P																													
ML 925																													
ML 93P																													
ML 935						÷		÷								•					•		•	\$	8	9	9	.0	0
Okigra	P	h	I		•								.8							Ţ	ŝ	•		5		4	0	.0	0
Okigra	p	h	1																			•		5		5	0	.0	0
Roll Pa	P	e	r	S	t	a	n	0	1				.8			•	•	•	•		•			5		3	0	.0	0
Tractor	1	Fe	e	20	d	•	•	,	1								•		1	ŝ	•	•		5	ž	5	0	.0	0

Multiplan for Appledos	\$189.00
Novation	
	noice of a
Upgrade	\$329.00
BSR Controller	\$ 19.00 \$ 29.00 \$ 39.00
*CAT *D-CAT	\$150.00

*AUTOCAT

MICROSOFT

64K Ram for IBM \$269.00

Systemcard 256K for IBM \$479.00

Systemcard 64K for IBM \$299.00

Z-80 Softcard \$245.00

Softcard Premium System \$469.00

Softcard Plus System for II-E \$449.00

Multiplan for Z-80 \$189.00

\$ 70.00

\$559.00 \$120.00 \$189.00

16K Ram for Apple

Orange Micro
Grappler+ \$125.00
Buffer Board \$ 79.00
Buffered Grappler+ \$199.00

Prices subject to change without notice (up or down).

MAIL ORDER DIVISION Carolina Microsystems

For technical support, call 1-803-254-6233. To order, call tollfree: 1-800-845-7077; phone lines open 10:00 am - 6:00 pm Eastern time. For Mastercard or Visa, add 3% service charge. Call today, or send check/money order to Carolina Microsystems, Mail Order Division, Suite 69, 1332 Main Street, Columbia, S C

Add 1% for shipping and handling.

Circle 295 on Reader Service card.

December 1983 Cider 201

and six normal playing levels. Levels can be switched at any time during the game by simply pressing control-L.

It seems the little spider also left several drop lines from the night before. He can move left and right on any platform or conveyor belt, walk up or down a drop line or jump. He can jump from platform to platform or from platform to drop line. The controls for these maneuvers are keyboard or joystick, depending on what's best for you.

Keyboard controls can be modified. After booting the disk and selecting keyboard controls, you are shown suggested keys for moving up, down, left, right and for jumping. You are then asked if these are suitable. If not, you can choose your own keys. Pressing control-I during the game allows you to change controls without disturbing the game. Pressing control-T toggles between keyboard control and joystick control.

The animation in Apple Cider Spider is slow, and the controls are somewhat difficult to master. If you make the slightest mistake, such as jumping into a frog, falling off a platform, or hitting an apple, you lose a spider. Sound effects are simple but adequate.

Every time the spider jumps from a platform to a drop line, your score increases by 200 points. There is also a bonus value at the top of the screen, and it decreases by increments of 100 as the game progresses. At the end of the game, the bonus value is added to your score; but, if the bonus value goes to 0, you lose a spider.

Some drop lines are marked with a bonus number. When the spider walks over the number, the bonus value is automatically multiplied by

> "If you make a high score, you are asked to enter your initials."

this number. Bonus markers appear and disappear randomly.

You start the game with five spiders. You can get up to five extra spiders for each 50,000 points you score. High scores are stored on the Apple Cider Spider disk and can be displayed at any time during the game by pressing control-V. If you make a high score, you are asked to enter your initials. It is then saved on disk. You can erase the high scores from the disk whenever they are displayed by pressing control-E.

When jumping from platform to platform or from platform to drop line, your goal is to reach the highest drop line—the drop line that ends at the top of the screen. Then you can enter the next screen. The object is to keep climbing until you reach the safe environs of the attic.

The drop lines do not swing, but the spider can hang on to them for temporary safety. For example, if a frog is heading in the spider's direction and there is a drop line directly in front of him, the spider can jump onto the drop line and the frog will safely pass below.

Other special features of the game include pressing the escape key to freeze the game, control-S to toggle the sound on and off and control-R to restart the game. Limited speech is possible with the Mockingboard Speech Synthesizer.

Apple Cider Spider is manufactured by Sierra On-Line Inc., Sierra On-Line Building, Coarsegold, CA 93614. Price is \$33.33. ■

> Eric Grammer Peterborough, NH


Learning System

If you are an educator and are caught between preprogrammed software, which almost meets your needs, and the expense and hassle of having someone program for you, The Learning System, a teacher-authoring program, will solve your problem. You don't have to be a programmer to use it. All you need to know is how to turn on the Apple and

IT'S SIMPLECALL AND SAVE MONEY!											
Since 1978	1-8	00-841-0	860	GA. & INFO 912-377-7120							
TELEMARKETING COMPUTERS AND EQUIPMENT TO SAVE YOU MONEY!	TRS-80 COMPUTERS UP TO 20% DISCOUNT	FRANKLIN ACE 1000 ACE 1200 *CALL	Ct commodore 64 EQUIP. SCALL								
FREE LIDON DEOLISET	Albert 'CALL	PRINTERS EPSON SCM TP-1 OKIDATA STAR C.ITOH BANANA	RB ROBOT [†] CALL	Micro Management Systems, Inc. 2803 Thomasville Road East Cairo, Georgia 31728 TELEMARKET DEPT. 36							

Circle 245 on Reader Service card

Software Reviews -



repeated. Whether test or drill, the program is highly interactive and provides the student or trainee every benefit immediate correction can provide.

While the student receives instant feedback, the administrator of the exam is able to view student scores at a later date. This feature can be helpful particularly when a series of tests is given and learning patterns are as important as the answers on a single test or question.

There are other features of this system that should be mentioned briefly. Full directions are given on the menu for optional use of a printer in every phase of the system. The manual that accompanies the system is clearly written and is absolutely consistent with the menus on the disks. When I called the company with technical and informational questions, I was served quickly and competently.

This package is a potential answer to many problems in teacher education. Students can learn to develop curriculum units on this system and begin their own computer education at the same time. This is a fine system, carefully developed and a bargain at the price. The combination of the program and support behind it make The Learning System an appropriate choice of software for those who wish to author their own teacher/trainer programs.

The Learning System is manufactured by MicroLab, 2310 Skokie Valley Rd., Highland Park, IL 60035. Price is \$75.

Rufus Winsor N. Dartmouth, MA

Micro Mother Goose

Micro Mother Goose is a series of nine graphically portrayed Mother Goose rhymes and three modified (Mother Goose theme) video games.

The graphics used in this package, created using the Graphics Magician software, are very well done. The rhymes are accompanied by electronically synthesized music which is generally quite good, except for occasional tempo problems.

The package is organized around two menus-one Blue and one Orange. Each choice on the menus is labelled by both words and symbols. This feature makes it quite easy for young children to associate symbols with the words and then their favorite rhyme. Menu selection is operated around three keys. The space bar steps the cursor through the menus, and the return key selects the choice that is indicated by the cursor. The only other key needed is the escape key, which will exit a program and return to the Blue menu. My twoyear-old son already discriminates between the three keys and selects or replays rhymes as desired.

The three video games included on the disk are all rather simple versions of games that all of us have encountered. For example, London Bridge-Outl is simply another version of the familiar Little Brick Out game. However, simple though they may be, they are adequate for a young child to develop hand-eye coordination skills. But how long will they be attracted to these when there are so many more sophisticated computer games in which to become involved?

An important characteristic of this package is the fact that it is not copy protected. It is important for a child to develop a sense of responsibility. I am helping my child learn how to handle disks by allowing him to handle a copy of the Micro Mother Goose

use the disk drive.

The Learning System is menu driven and leads you through the construction of the test part of the program easily. You have three options for the format of the test you design: fill-in, column match and multiple choice. The menu options are foolproof. This program will not allow you to make a mistake in programming on its structure. If you make an error or change your mind about a question, there is a review component in the create procedure that requires you to check your question and make any necessary changes. The program does not continue until you have approved the drill. You also have the option of changing or deleting questions at a later date.

The next part of The Learning System is an option that helps the author design composition segments to accompany each test. The actual construction is menu motivated and is not unlike the building of the tests. This aspect of the system makes the program more versatile than a test building aid.

The compositions can be used with the tests in a variety of ways. Each composition is a set of elements you write to correspond with the test questions. The compositions can be used before or during the test. This gives you the option of using the program to teach and evaluate or just to evaluate. I found this option helpful for designing tests where I wished to provide background information or formulas as part of the testing procedure.

Graphic material cannot be included in the compositions. This is the only real weakness in the entire system. There is a limitation on the amount of space for the compositions but it is more than adequate for most projects. If you need to exceed the limits of 150 characters for each of the 25 questions, you must provide the text in another form.

Once the tests and compositions have been written, the system is ready to use. The student takes the test and has immediate feedback; questions answered incorrectly are

Software Reviews

"More and more software manufacturers are turning to C."

disk and place it in the drive. However, if this were the only copy of the disk I had...

Although the authors claim that Micro Mother Goose is suitable for ages three to nine, I feel it is more appropriate for ages three to six. Beyond age six (even earlier), Mother Goose has a difficult time competing with the many other children's characters.

Micro Mother Goose is manufactured by Software Productions, 2357 Southway Drive, Box 21341, Columbus, OH 43221. Price is \$39.95.

Michael Waugh Athens, GA

Aztec C

Ave you ever thought about learning another programming language? The C language, developed at Bell Laboratories for the Unix project, is an excellent choice. Because of its clarity, power and portability, more and more software manufacturers are turning to C for help in filling the applications software gap.

A modest investment in the Aztec C programming system gives real added value—the C language is a programming environment that serves as a kind of Unix trainer. A shell program is provided that is similar to the DOS command interpreter. It comes with Unix-like command files and another famous (some would say notorious) Unix hallmark —utilities that seem to be named strangely but that turn out to be mnemonically well designed.

One of the interesting features of Aztec C is that the Apple keyboard and screen device drivers have been rewritten to provide input/output compatibility with Unix. High bits in all your text files will no longer be automatically set. This means that the values of bytes in text files will be true ASCII values, instead of ASCII values plus 128.

Another Unix feature is the redirection of input and output. The ability to redirect input and output means that you can do useful things with files much more quickly than if you had to write the whole routine yourself. As in Unix, the standard input and output stream files are called STDIN and STDOUT. If you want to redirect the output of a program to a



file named sample, you simply type >sample when running the program. The shell automatically creates and opens the file and then closes it when you are done. You should also be able to redirect the output from STDERR, the standard output stream for error messages, to a file, but the manual does not say how to do this.

In addition, there's a variety of memory-resident shell utility programs. Once you have loaded the shell, they go to work right away. You also get disk-resident utilities on the system disk along with the compiler, the two assemblers and the linker.

A complete manual takes you through the commands for the compilation, assembly and link steps and also shows you how to put together a shell file of commands that will do the whole process automatically for a series of C source files.

"You'll never go back to FID again."

The manual is somewhat terse on the subject of adding device drivers to the shell or adding to or changing the library. A very simple step-by-step explanation of just one installation would be very helpful.

These minor shortcomings in the manual are mitigated by the fact that one of the three unprotected disks includes the C and 6502 assembly language source for the stand alone library, the standard I/O routines, the floating point routines, the device drivers and the utility programs.

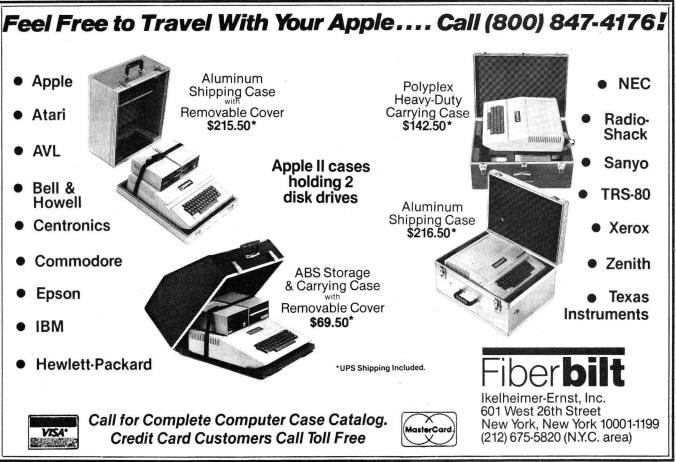
Getting started is easy. You just boot DOS, insert the disk labeled Startup, type BRUN SHELL, and in a few moments, you see a question mark: the same prompt you would expect from Unix.

Speed of execution is not what you would expect from a compiled language. This is surprising because C has a reputation as a fast language. I called the company, and they explained that the assembler currently supplied was intermediate P-code interpretive assembler, and that a native code assembler in the works would be much faster.

The shell's ability to process command line arguments makes housekeeping and general maintenance much easier. Once you have deleted seven or eight unneeded files with one use of the rm command, you'll never go back to FID again. And when using argument count and argument vector, you can create your own utilities that work the same way.

Another feature that contributes to

Circle 161 on Reader Service card.



"WizPlus lets you raid these files on the disk."

the overall ease of use is the fact that the default drive is not a moving target. If you catalog the contents of drive 2, it does not automatically become the active drive for subsequent file operations.

Bugs in the language include:

• Index() returns 0 if the character to be searched for in the target string is not found, but in C everything begins at zero.

• Isdigit(), a standard library function which tells you if a character is a digit, is not included. The source for this is in Kernighan and Ritchie, though, so this is a minor inconvenience.

 \bullet Putw() doesn't work the first time it is used if the argument is a negative number.

• % (mod operator) gives the correct result only if both arguments are positive.

• The standard I/O library, STDIO.H, must be listed as STDIO.H,D1 if you have it on drive 1; the manual says otherwise, and it does slightly diminish the flexibility.

Graphics are promised for some date in the near future. Although output can be redirected to the printer with the command >PR:, there is no real print utility. If you're like me, your old printer has no idea what to do with a tab character, and you'll have to spend some time writing a real print utility.


Vendor support is important for a \$200 product for which you must sign a formidable licensing agreement. Updates are available at \$50 a year. My first update, which arrived a few months after its projected delivery date, included scientific math functions and a new shell that loads programs much faster than the old one.

Initially, before getting the compiler, I wrote to Manx asking about system requirements. They never did answer the letter, which I must admit I found rather strange. It turns out that you need a RAM card to bring your system up to 64K, and it is hard to imagine doing any amount of useful work without two drives, although it is theoretically possible to work with one drive.

If you're interested in using the C language on the Apple II, Aztec C is for you. The C language is fully implemented, and almost all functions of the standard C library are included. And the Apple Shell really makes the product stand out. Furthermore, the same company makes a C compiler for CP/M systems and for the IBM PC, so when you want to transport your system to another microcomputer (or to a Unix system, for that matter), you won't have to rewrite the whole thing.

Aztec C is manufactured by Manx Software Systems, Box 55, Shrewsbury, NJ 07701. ■

> George Girton Santa Monica, CA



WizPlus

E ach month, more and more adventurers, old and young, discover the lure of the Wizardry series of games. Sir-Tech Software started with Proving Grounds of the Mad Overlord, followed with Knight of Diamonds, and now has promised an ongoing series of other scenarios.

These are role-playing games, loosely based on Dungeons and Dragons. You start the game by creating characters; these are your playing pieces, and you can use up to six at a time. You use them to explore the maze in pursuit of the evil wizard Werdna. The characters can be from many races, have various occupations, be good guys or bad, and have many other abilities. Each time you play the games, your characters can grow and develop. They can also weaken and eventually die. The games create disk files for each character and update them after each move. WizPlus, an enhancement to the Wizardry series, lets you raid these files on the disk, find out what is there, and make changes.

WizPlus' 50-page manual is exceptionally well done with many sample menus. Each option is carefully explained. The program is written in Pascal and has its own operating system. Like Wizardry, also written in Pascal, it works fine on an ordinary Apple. Normal DOS commands (LOAD, RUN, LIST) have no effect on WizPlus.

There is a good hi-res title page of the wizard to welcome you to the program. From there on, almost everything is handled by one-key commands from clear and simple menus. The opening menu describes the major abilities of this program: display of a roster of all your characters, examination and modification of any individual character, the updating of characters made by version 1.0 Wizardry, and the transfer of characters to another scenario without deleting them from the original.

Displaying a character shows all the values which define the charac-



51 DIAUTO DR. . P.O. BOX 103

RANDOLPH, MA 02368

TOLL FREE 800-343-7706 IN MASS 617-963-7694 PHONES OPEN 9AM-6PM EASTERN TIME ter. All the familiar terms are there: experience, gold, strength, hit points and so on. Even the password, if you use one, is revealed. Then the real power of WizPlus can be called upon to change any of these values. There is a combination option called Madi Special that restores characters to full health, lowers the age to 18, brings them back to the castle and sets the number of spells to nine.

Boltac Swindle is a very useful option. Boltac is the proprietor of the general store; each character buys weapons and armor there during the game. This option lets you give your characters anything they need without paying for it. In the back of the manual there are complete lists of equipment found in each scenario. You can swindle Boltac out of anything you want. Explore these lists with great care. All these items can be found by exploring the maze, but even expert players will find only a few of the more exotic ones (Murasama Blade, Lord's Garb, plate mail +5). The manual lists everything, but explains nothing. It's up to you to discover what they do and which ones have powers or curses.

When characters die in the maze or when the power "accidentally" goes off during the game, your band is not returned to the castle. They are labelled Out, and you have to go down in the maze, find them and bring them back. One option lets you restore these Out characters to the castle without risking others.

Other options change all the basic values. Hit points measure the amount of damage a character can take before dying. A value of 100 is very good. WizPlus lets you restore any that are missing or even raise them past 30,000. Ability scores (luck, piety, strength, and so on) can be set from 0 to 31, even though 18 is the highest used by the game. Age can be set anywhere. Gold and experience points are earned by successfully battling monsters. It could take months to gain a million of either. With WizPlus, these can be set from nothing to almost 1 trillion (although the program bombed when I tried to exceed this).

You can change the name and password, race, class and orientation of characters. Some of these are of dubious value. You can create an unaligned character with no race. Yet, a good ninja may be just what you need. There are times when Wizardry kills a character permanently and declares it Lost Forever. This option restores it to any degree of health you want. You can also kill a character. You will not often need all this power over a character, but WizPlus gives you complete control.



Finally, you have control of spells. If you are to succeed in Wizardry, you will have to master spells. The game allows only certain spells for particular classes of characters. WizPlus lets you get around that limit. Each spell is listed and it can be given to any character. Any spell can be given to any class. This process can become tedious if you are giving a character all spells at once. Even lowly thieves can now have the full power of priests and mages.

The least satisfying feature of the whole package is the appendix to the manual. There are maps of the 10 levels of Proving Grounds, and although they are generally good, some of the many small errors make me suspect that other advanced Wizardry players should have worked with the author. Level 1 does not show the workroom of the old sorcerer in the dark corridor, nor does it

Circle 139 on Reader Service card.

show the whole corridor. Level 4 does not show the rather large area of rooms at the lower left. Certain doors can only be opened with the right key or statue, and these are not shown. The spell-deadening area on level 5 is not marked. Finally, level 10 could have been mapped more accurately.

There are a few features missing from WizPlus that would have been helpful. Most valuable would have been a printout option to help keep track of a character's abilities and equipment. Experienced players soon develop a set of cards on their characters. A printout would take the place of these cards and give you the information you need.

Another problem is that maps for Knight of Diamonds are missing. The program works with both scenarios and even lists equipment for both. Everything about WizPlus is compatible with both scenarios. The maps, however, are only provided for Proving Grounds.

The final gripe is with the disclaimer in the front of the manual: "Datamost Inc. makes no warranties, either express or implied, with respect to the WizPlus software, its quality, performance, merchantability, or fitness for any particular use."

WizPlus could be just what you need to restore zest to your band of weary warriors and get a stalled adventure back on track. Is it worth \$39.95? Maybe. WizPlus is an entertaining Wizardry enhancement, but it is also a costly investment. It is published by Datamost Inc., 8943 Fullbright Avenue, Chatsworth, CA 91311.■

> Kerry J. Lanz Fairfield, CT

The Best Deal You Ever Had!

What: We guarantee that you'll enjoy Portfolio, the most challenging and unique game ever written for the Apple[®] computer.

- What if: Play Portfolio it's on us! If you don't agree that Portfolio belongs in your software library, we'll refund the full purchase price.
- Why: We're confident that Portfolio will amaze you and your friends. But don't just take our word for it...see for yourself!

Where: Exclusively through Flexible Software.

Portfolio is an intellectually stimulating game based on the investment world. No other realistic simulation has ever offered as many options, or as much fun!

Guarantee: If for any reason you are not satisfied with Portfolio, return it in good condition within 15 days for a full refund. When: Right now.

Who: You, if you own or have access to an Apple[®] computer.

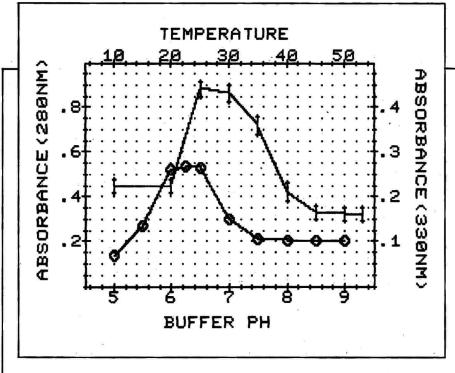
Don't Even Turn the Page!

- You'll never get a better deal a chance to try out what could become your favorite entertainment package, without any risk! Take us up on our offer right now!
- How: Call 1-800-334-0854 ext 822 or send check for \$48.95 plus \$2.00 shipping/ handling to:



Flexible Software P.O. Box 5841 Dept. H Charlottesville, Va. 22905

Same day shipping on all orders. Add 3% on all Visa or Mastercard orders. Virginia residents add 4% sales tax. Apple is a trademark of Apple Computer, Inc.



Scientific Plotter

Occasionally it is necessary to put away the game disks and do some real work on the computer. For many this work involves reducing piles of data into a form that can be used to impress colleagues or an employer. Making a graph that effectively portrays all the data that has been collected is one way of accomplishing this task.

Graphic representations can be made with any of a number of different plotting programs. However, most of this software is relatively expensive and limited, and is often designed for business statistics reporting. But Interactive Microware Inc., Box 771, State College, PA 16801 has produced a plotting program that is obviously designed for scientific applications.

The Scientific Plotter, which includes several effective demonstrations and an excellent operations manual, can be purchased for \$25. This is a small price to pay for a program that produces professional, camera-ready graphs of scientific data.

The graphs are created by answering simple questions that are presented on the monitor; the results can be viewed at any stage of the process with a simple keystroke. The user can select the exact height and width of the axes, making it possible to create an appropriate format for effective presentation of the data. Axes are plotted on the screen with a resolution of 280 by 192 points, and there can be as many as 2400 data points using any of 20 different symbols.

Each data point can be accompanied by a standard error bar, a feature not found in some of the more popular and expensive plotting programs. Seven colors are available for plotting the axes, symbols and labels. And the color graphics are terrific for making slides.

With Scientific Plotter, you can store both format and data files. Once a graph format is created, it can be used repeatedly to present several groups of data. Also, multiple line graphs can be produced by overlaying several sets of data on the same format.

A few disadvantages of the program should be noted. This is not a program to select if you want to produce bar or pie graphs. The software creates only line and scatter plots. Also, the program is designed to produce high quality printouts on a number of different printer and interface combinations. Unfortunately, when used wth a Grappler printer interface card, it is not possible to print double-size or rotated printouts directly from the program. This problem can be solved by storing the graph as a picture and then using a screen dump routine with the appropriate interface commands.

In summary, Scientific Plotter is an effective and fast tool for producing high quality graphs. Its low cost and utility are rarities in today's software market.

> O.T. Wendel Kirksville, MO

Bible Mountain

Bible Mountain is a quiz-type program dealing with the Bible, but it can also be used for homework or other testing situations. The Bible Mountain disk contains five programs, all in standard DOS 3.3 files. Here's a look at each program.

Hello, the Applesoft program that is run when the Bible Mountain disk is booted, loads the program's introduction hi-res screen. This picture is stored unconventionally on the disk (it isn't shown when you catalog the disk), but it loads in less than four seconds.

BM Data Input is an Applesoft program that you run when you want to create your own questions for the Bible Mountain program. BM Shapes is a machine language shape table used in the Bible Mountain program. And Questions is a text file with 60 biblical questions supplied with the disk.

Bible Mountain, the main program on the disk, automatically Bloads BM Shapes. Next, it asks you to enter the names of the people playing. From two to twenty people can play, making Bible Mountain ideal for Sunday school classes.

Next you are prompted to input the name of the text file which has the questions, or type C to catalog the disk. Unless you've already created your own questions file with the BM Data Input program, type QUES-TIONS. After the questions have loaded, press any key to start the game.


Players are divided into two teams.

Team 1 is on the left side of the mountain, and Team 2 is on the right side. The computer asks the players (alternating between the teams) the questions previously loaded. For example, the computer will ask a player from Team 1 the question: "What was the name of the angel who spoke to Mary?" If the player answers "Gabriel," he advances one step up the mountain. If he enters "Gabrial" (correct answer but misspelled), he will still advance one step. Some misspelling is allowed.


If the player enters a wrong answer, no advancement is made; but the computer will give the correct answer followed by a scriptural reference. A correct but misspelled answer will cause the computer to give the correct spelling.

The first team to make it to the top wins. A heavenly surprise awaits at the top. I was delighted when I made it to the top (playing against myself), but I can't tell you what the surprise is here!

Excitement is added with an occasional downpour from the cloud above. The chance of a downpour occurring can be changed within the program. If you are directly below a downpour, your team backslides two steps down the mountain. The cloud itself is constantly in motion as you



INTRODUCING THE TWO-PRINTER PRINTER BUFFER: MICROBUFFER II+



Pictured here, our Microbuffer II+, with features to complement the Apple* Computers. Just one model in the full line of Microbuffers designed to accomdate virtually every computer/printer combination

L ike all Microbuffer models, the Microbuffer II+ eliminates waiting for your printer to finish before you can use your computer again. It allows you to print and process simultaneously.

But the Microbuffer II+ has one unique quality not found in any other Microbuffer: it can be used with virtually any printer serial or parallel, or both at once!

If you have an Apple II, II+, II/e and more than one printer, Microbuffer II+ can eliminate a tremendous bottleneck.

While your parallel printer is going at full speed, your serial printer can be printing the same file or a different file right along with it. And you can be using the Apple to do something else at the same time.

The Microbuffer II+ printer interface will fully support the Apple IIe 80-column format. And it allows an 80-column screen dump from the Videx 80-column board in your Apple II or II+.

Perhaps, best of all, Microbuffer II+ is versatile and smart. It supports over 30 commands for text formatting, sending printer controls, printing screen dumps and setting up the MII+ itself. AND it includes graphics print routines for nine popular printers as well as 8 additional graphics printing commands. Whether you have 1 printer or 2, Microbuffer gives you the maximum amount of printing flexibility in the minimum amount of time.

The new Microbuffer II+ is available now in 16K, 32K, and 64K models. Ask your dealer for a demonstration, or for further information.

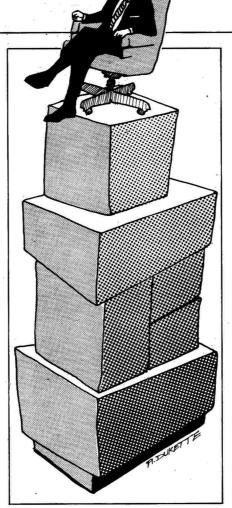
MICROBUFFER. SO WHAT ARE YOU WAITING FOR?.

Another fine product from



31245 La Baya Drive, Westlake Village, California 91362 (213) 991-8200 • TWX 910-336-5431

Software Reviews-



row, Barnaby climbs off the screen and the game goes on to the next level of difficulty.

Scoring is based on the number of blocks it takes for the tower to be built. The more you use, the better off you are; but it's also true that lingering too long at one level decreases the amount of time you'll be able to spend on subsequent levels. As you progress from level to level and the number of seconds wanes, the number of chutes available decreases.

By the time an adept player gets beyond the 20th level, there's only one chute working. At these levels, blocks are already in position where the tower must be built, making the player's selection more difficult. At this point the player should have an expert knowledge of which blocks to use, how to position them and how to discard the ones he/she doesn't need. Even armed with this knowledge, the tendency is to have little Mr. Barnaby scuttling frantically to place those blocks.

This is an exciting game that is almost as challenging to an adult as it is to a child. If you've got a younger child in the house, it might be a good idea to use the program's Instructor mode. This will give him/her a chance to practice before playing against the clock.

This highly addictive and entertaining game is sold by the Micro-Learn division of MicroLab as an educational software package. The game does teach some points about balance and structure, and it develops eye/hand skill. Mostly, it's just good fun and needs no further justification.

MicroLab Inc. is located at 2699 Skokie Valley Road, Highland Park, IL 60035. Price is \$30. The System requirements are a 48K Apple II or an Apple IIe and a disk drive. ■

> Brian Murphy Fairfield, CT

Insta-Load

nsta-Load, a collection of system utility programs sharing space on an unprotected disk, will soup up your disk files and make them much more fun to use. The principal routines are Fastrack, Initializer, Disk Check and Disk Map. Let's start with Fastrack, the star of the show.

Assume for a moment that you have written an enormous Applesoft or binary program and saved it on a disk. Let's also assume that you've been spending sleepless nights worrying about the unreasonable length of time it takes your Apple to load that code into memory. Stop tossing and turning! If you've got the minimum amount of extra disk space available, adding Fastrack will enable you to load your program at 4,000 bytes a second, which is close to 400 percent faster than standard DOS 3.3.

Adding a Fastrack loader to a vacation planning program of 32 sectors, I saved nearly 50 percent of my previous loading time. That amounts

contemplate an answer.

When a game is over, you're presented with a clear, concise Next Game menu. Here you can reshuffle teams, reshuffle the questions in memory, load new questions from the disk, play the game again or quit the game.

The BM Data Input program allows you to create your own questions for the Bible Mountain program. The questions you enter need not be biblical; in fact, they may be about anything. When you run BM Data Input, you are shown the main menu. Pressing the escape key at any time during the Input program returns you to this main menu.

In conclusion, Bible Mountain is a delightful program for Bible education, and it can be customized for one's own needs. It is manufactured by J&M Software, Box 2132, Athens, TX 75751. Price is \$25. ■

> Eric Grammer Peterborough, NH

Highrise

Highrise is thoroughly addictive. It doesn't make any difference if you're a youngster or a parent. Five minutes with this game and you're hooked.

The object of the game is to build a stable tower of blocks on the hi-res color screen. A little character named Barnaby scuttles back and forth at the bottom of the screen, selecting and catching blocks which tumble from five chutes. Using the arrow keys, the player moves Barnaby and his building block onto a springboard. The block is positioned carefully, then a stroke of the return key hurls the building block into place on the tower.

The blocks come in a variety of shapes and sizes, which diversify as the game progresses. The player has to select the blocks with great care or the whole structure will tumble. Once the blocks are piled to a certain height, indicated on screen by an arto only seven seconds or so, but the point had been made. Fastrack works. Civen a much longer machine language or Applesoft program, the savings in time loading would be even more dramatic and valuable.

The process for Fastracking a program is not difficult to follow. You name the program to be Fastracked and select the drive it will load from, the drive you're saving to and a name for your Fastrack loader program. As you follow the steps, Insta-Load creates a Fastrack loader, which takes about three sectors of disk space and does the actual loading when you want to use your original program.


You can use this as a sort of program copying utility in the following way: Load your original program from disk A, Fastrack it with the Insta-Load disk, and save it to an initialized disk B. When you CATALOG disk B, you'll find only the name of your Fastrack loader-but not that of the original program. At this point, just remember to relax. All the data is there on the new disk even though only three or so of the total sectors are showing up on the disk catalog under the name of the Fastrack loader you've just created.

If you want to find the location of the data, just use another of Insta-Load's features, the Disk Map utility. The Disk Map is easy to use and works efficiently. It will scan any unprotected disk, letting you know on a screen graphic which sectors are free, how many bytes of memory you have left and where certain programs are located on the disk.

Across the top of the graphic is a series of characters flagging each track by its hexadecimal value. Along the side of the graphic is a vertical register showing the hex values of the sectors. Routines used in Disk Map show the number of free tracks, the number of bytes left on the disk for new programs and the exact locations of named programs. With this utility, you can literally fill a disk to the brim; you know exactly how far you can go until you run out of space.

The Disk Check program is extremely useful. The program's Quick Check routine will quickly tip you off

.M. GIVES YOUR APPLE THE POWER OF SPEEC



Mouth, a speech synthesizer for Apple and Atari computers made by Don't Ask. S.A.M. uses your computer to simulate the sounds of human speech. You use S.A.M. to make your programs talk.

S.A.M. does it all in software. It's a program-the only one of its kind. This means that S.A.M. has the power of a hardware speech device without the high price.

S.A.M. expands the power of your machine. Adding speech is like adding graphics – suddenly you can do things you never considered before. Use S.A.M. to write practical things: learning tools for young children, business software with spoken instructions, programs that tell stories or read aloud. Write creative new games with characters that converse or opponents that crack jokes. S.A.M. is great fun to use, because it's a new playground for your ingenuity.

S.A.M. is for anyone who can write a program, from the newest BASIC beginner to the machine language master. It's so easy to use S.A.M. to make a program talk, there's almost nothing to it.

S.A.M. is capable of endless variety.

S.A.M. is the Software Automatic You can control S.A.M.'s inflection, change the pitch of S.A.M.'s voice and the speed of S.A.M.'s speech. Use phonetic input to get perfect pronunciation; or use **RECITER**, the excellent English textto-speech converter on the S.A.M. disk, for highly reliable results with ordinary English input.

> With the new KNOBS feature you can create a variety of different voices for S.A.M. - not just higher or lower voices, but ones that sound like different people speaking. You design S.A.M.'s vocal personalities.

> Get your Apple or Atari a Software Automatic Mouth; and discover the excitement of computer speech.



8295 South La Cienega Blvd., Inglewood, CA 90301 (213) 215-0529

Dealer inquiries invited.

S.A.M. disk comes with: S.A.M., Reciter, and 4 demonstration programs.

_Hear S.A.M. at your favorite dealer..

Or order direct from TRONIX. Add \$2.00 shipping to your check or money order; California residents add 6% sales tax (6.5% in L.A. County).


S.A.M. for Apple II-series computers includes 8-bit digital-to-analog converter and audio amplifier on a card. Requires 48K, disk. (S.A.M. uses 9K; RECITER 6K. S.A.M. can be loaded into a 16K R.A.M. card.) You will need a speaker. Suggested retail: \$99.95.

> S.A.M. for Apple is now accessible from Pascal as well as **BASIC** and machine language.

> > S.A.M. programmed by Mark Barton.

APPLE is a trademark of APPLE COMPUTER, INC. ATARI is a trademark of ATARI INC.

Software Reviews-



to the presence of bad sectors on an unprotected disk. If unreliable sectors are detected, you then use the Disk Mark routine. It flags the sectors in the Volume Table of Contents so that the DOS will automatically avoid them and save programs and data only on the unflagged sectors. A double benefit is that you are able to use a disk with a limited number of bad sectors without risking the loss of valuable data.

The Initializer utility is a routine that automatically formats a blank disk; you don't have to write or load a Hello program. The utility also stores Integer Basic on the disk for loading onto a language card. An added benefit is that the Initializer enables you to boot your disk more quickly. Just make sure, if you're using a one drive system, that you don't initialize your Insta-Load disk by accident.

Insta-Load is a product that performs several disk utility chores with great efficiency. Of all the routines, Disk Map seems to be the most useful, allowing you to freely scan all your disks. The Disk Check routine is a virtual insurance policy. It can set your mind at ease about a suspicious disk and protect you from a bad one. Add to these utilities the rapid file loading features of Fastrack and you have a very versatile DOS utility disk indeed.

Eden II Computing, the manufacturer, can be contacted by writing to Box 959, Pebble Beach, CA 93953. Price is \$19.95.

Brian Murphy Fairfield, CT

Dark Crystal

L he Dark Crystal, a fantasy film conceived by Jim Henson of The Muppets fame, is also an adventure game you can play on your Apple.

It takes place in a strange land of magic and monsters. The crystal, once an object of beauty and light, has been damaged and shines no more. A fragment of the crystal has been lost. The urSkeks, evil beings created at the time of the crystal's darkening, have vowed to destroy or enslave all other living creatures on the planet. To assist them, enormous crab-like monsters have been dispatched to all parts of the land to kill all who may be found.

Your task is to guide Jen and Kira, the two surviving Gelflings, as they search for the missing crystal shard; they must find the shard before the planet's three suns converge over the spot where the crystal is suspended. If you succeed, joy returns to the world. If you fail, the urSkeks will rule in darkness for all eternity.

The program comes on a pair of double-sided disks. Side A of disk 1 is used to boot the program. The remaining three sides contain the adventure (graphic scenes and descriptive text). Interacting with the program is accomplished via two-word commands (e.g., THROW SWORD). Directions (north, east, south, west, up and down) may all be abbreviated to a single letter. All other commands must be completely (and correctly) spelled out.


Dark Crystal is a big adventure, containing approximately 100 rooms and locations. Although no sound or motion is used, the hi-res drawings are superb. One program feature I especially liked was the ability to save the game at multiple points. When saving, you are prompted for a letter between A and O, each of which may be restored at a later time. Most other adventures allow you to save only one version per disk-the most recent one. Because of the multiple save feature, you can explore old areas of the program without having to start over from scratch each time.

The program is most appropriate for the beginning to intermediate adventurer. Most of the puzzles are easily solved, but a few will probably keep you guessing for hours.

In many ways, my feelings toward the program are ambivalent. The idea of transforming a popular movie into a computer game is an exciting one and is sure to generate a buying audience that might not, under normal conditions, be interested in adventure programs. Completion of the program, however, left me feeling a little betrayed. I expected more than Dark Crystal was able to offer. I spent two days examining objects and trying all possible commands in each location. But the vast majority of locations serve no purpose other than a change of scenery. There are only a handful of objects to find, and useful clues are held to a minimum. Play consists mainly of wandering around until you bump into something important.


The player is not expected to drum up imaginative uses of objects to save him/herself. The solution of most riddles involves guessing what one possible command the program parser is expecting. Equivalent meaning, in most cases, will not suffice.

Finally, the program is extremely



Circle 125 on Reader Service card.





Simple control commands. Typewriter-style shift and lock. Glossary. Form letters and mailing lists. Menus for disk access and printing. DOS 3.3 compatible text files. 40 or 80 column display. Modifiable drivers for most interface cards and printers. \$210.



Communications add-on for ZARDAX. Turns ZARDAX into a communicating word processor, to send and

receive text files. Talk to other Apples, mainframes, information services, typesetters. Includes terminal mode. 300 or 1,200 baud. Works with serial, modem, and popular 80 column cards used by ZARDAX. Log-on files and X-on X-off supported. \$80.



"Apple Interactive Data Analysis." Statistical analysis package for production research work with large survey data

files. Full range of analysis - from descriptive statistics to multiple regression. Complete data manipulation, transformation and case selection. Fast and accurate calculations. Up to 4,000 cases and 255 variables per file. \$235.

Just push our button...

Action-Research Northwest 11442 Marine View Drive, SW. Seattle, WA 98146

(206) 241-1645 Source: CL2542

Apple][is a trademark of Apple Computer, Inc. ZARDAX is a trademark of Computer Solutions, Pty., Australia.





A Spooler that will Spoil You

Addmaster Paper Tape Handler with Big New 71/2" Reels



Optional serial interfaces for RS232C or TTY or parallel interface/TTL. X-on/X-off capability, bi-directional reading and slew, reads 150 CPS, rewinds 300 CPS. Stops on character, contains power supply and Addmaster Model 601 paper tape reader. Sensibly priced. **Addmaster Corporation**, 416 Junipero Serra Drive, San Gabriel, CA 91776. (213) 285-1121.

Circle 31 on Reader Service card.



INTRODUCING K-COVER AN ANTI-STATIC UNBREAKABLE APPLE KEY-BOARD PROTECTOR MADE OF AT-TRACTIVE SMOKED GREY PLASTIC WITH MAR-RESISTANT RUBBER FEET. K-COVER PROTECTS YOUR KEY-BOARD FROM DUST, DIRT, AND WON-DERING FINGERS. K-COVER ALSO DOUBLES AS A TILT RISER FOR COM-PUTER OR MONITOR AND COMES WITH LIFETIME WARRANTY AGAINST BREAKAGE. ONLY \$9.95 PLUS \$1.00 POSTAGE AND HANDLING. CHECK, MONEYORDER, VISA AND MASTER CARD ACCEPTED. PENGUIN PRODUCTS P.O. BOX 7008 OSEVILLE, MICHIGAN 48305-7008 1.800-732-0814

disk-intensive. The disk is accessed every time the player wishes to move. I assume this is done to load a picture or necessary text. The Restore Game procedure is particularly annoying since it involves three separate disk swaps: one to reload the beginning of the program, one to restore the game, and the appropriate disk for that phase of play. You haven't really experienced frustration until you have made 30 or so unsuccessful guesses at a Dark Crystal riddle and had to reboot after each one. At times, I feared more for the life of my disk drive than for the life of Jen.

As an artistic effort (hi-res, that is), Dark Crystal is exceptional. As an adventure, however, it's only mediocre. Dark Crystal is sold by Sierra On-Line Inc., Sierra On-Line Building, Coarsegold, CA 93614. It requires an Apple II or II Plus with 48K and a single drive. Price is \$39.95. ■

> Steven Schwartz Pittsburgh, PA

Software Reviews-

Sight 'N' Sound

The good old days of the 1960's rock light shows are gone but not forgotten; they live on in Sight 'N' Sound, a program that allows you to stage a hi-res color light show on your monitor to match any music you play.

Programmer Ray Balbes has designed an unusual and entertaining program that responds to an audio signal through the Tape Input jack in the back of your Apple II. The program distinguishes different tones and rhythms as they are inputted into the Apple. You can use any audio source that can be connected to an RCA style jack and cable (the cable that may have been supplied with your Apple is perfect). The most likely sources are portable cassettes and the Tape Out jack of your stereo receiver or preamp. The program interprets the audio signal your Apple "hears" into hi-res graphics that move rhythmically on screen.

You can design your own light show with Sight 'N' Sound. The printed documentation shows how to plot center points for the kaleidoscopic screen displays you will use. The technique is essentially the same as plotting points on the hi-res graphics screen. You may draw lines between these points in any of seven colors, or let the program randomly assign colors from instant to instant as the routine runs.

You have the option of placing dancing shapes from Sight 'N' Sound's own shape tables on the screen or making geometric forms that will move to the music. You can fill as much of the screen as you like, and you can put dancing graphics on the screen and make them respond quickly or slowly to the music. In the Slow Response mode, the shapes take longer to appear on screen and they linger before disappearing. The advantage is that they fill the screen more completely. At the faster speeds, the shapes appear to move in better time to the music, but they fill less of the screen. Experiment to see which time setting suits you best. Since the setting ranges in value from 1 to 255, you should be able to find a setting that suits you perfectly.

Once you have the light show just the way you want it, you may save the data to the program disk or to your own work disk. You may load the data for later use whenever you like, recreating the light show exactly as you designed it. If you tire of your own light shows, you may run some of the demonstration shows provided with the disk. The first kaleidoscope program is a beauty; you'll find it hard to resist playing every record you own through it to see how the music looks.

Sight 'N' Sound's documentation offers assistance to programmers who want to use the package as a utility to create their own programs. You may also copy the disk as needed for backup purposes.

Information and ordering for this program is obtainable from Balbes Software Systems, #6 White Plains Rd., St. Louis, MO 63017. Price is \$24.95. ■

Brian Murphy Fairfield, CT

VIS\Bridge/SORT

VIS\Bridge/SORT is a unique program you use in conjunction with VisiCalc to sort either your rows or columns in ascending or descending order.

You may have the data from your utility bills or sales records, for example, in VisiCalc files on a monthly basis. While it's important to see their monthly trend, wouldn't it also be helpful to see what those figures look like sorted from the highest to the lowest?

Do you have a number of stores or divisions or salespeople? Would it be informative to structure their sales information from high to low?

This package will not only sort your VisiCalc files, it will let you save the new, sorted files for other use. If, for instance, you access them now with a graphics program, you'll be able to plot the new, sorted files too.

The program isn't perfect; it requires a bit of disk swapping to get the end result, but that doesn't detract from the fact that it works. There are some typographical errors in the display in the early version, but the folks at Solutions Inc. stated they will be fixed.

The system allows you to use up to five rows or columns to specify the final sorting you want. Remember that you can only sort on rows or columns at one time.

Let's say you use VisiCalc to track sales information. Obviously, your actual data will encompass an entire year, while this sample only shows three months.

If you run this information through VIS\Bridge/SORT you can design up to five sort priorities. You might instruct the system to sort first on the January sales figure—to list the production of your best salesperson first.

A second priority may have to do with "tie" conditions: If two salespeople have the same sales for the period, you can instruct the system to list them in alphabetical order, either ascending or de"The program isn't perfect; it requires a bit of disk swapping to get the end result, but that doesn't detract from the fact that it works."

scending.

The first priority told the program to look through the January sales figures and put them in high-to-low order. The second sort instruction told the system—if there was a tie for two sales amounts—to put the names of the salespeople in alphabetical order.

If this process sounds difficult, it's not. You use the number 1 for your first priority, 2 for the second, and so on, up to a total of five. If you want your data to sort with the highest number first, you put a minus sign in front of the priority number (-1, -4, etc.). If you want it to display in ascending order, you simply put the number in (1, 4, etc.).

These priority codes are put into your spreadsheet immediately to the left of rows you want to sort, or right above columns if you're sorting them. You use the VisiCalc IN-SERT command to make a blank row or column for your codes. The only time the system will look for a secondary sort code is when there is a tie between two or more items after they've gone through the first criteria.

You'll get a proper sort only if the row or column you sort contains the same type of information. You want it to be all numbers, or all labels. If VIS\Bridge/SORT finds any nonnumeric character in a row or column, all the items will be sorted in alphabetic sequence.

The manual explains that if a number is left justified (as VisiCalc labels normally are), a single-digit number like 5 will be stored as a 5 followed by a blank space. When the program looks at it to put it into order, it looks at just the first character. So, the number 5 comes after 17, because 5 is larger than 1. Normally, any information you store in VisiCalc will be the same type—all numerical or all alphabetical—in any row or column, so you may never run into this situation.

While the 34-page manual (without an index) isn't a tutorial, it does come with a brief tutorial section in the back that covers an example file, which is included on the program disk. This part makes the system easier to grasp than the main section of the manual does.

Unless your VIS\Bridge/SORT program and your sorted files are on the same disk, you get an error when the system switches from its program file to your data. Although you can recover from it without any real difficulty, the manual should mention that you need to have both this program and your working files on the same disk.

I somehow got lost in an error loop and the manual was not helpful. Worse, the instructions I did see were not clear. While this sort of package is obviously geared to someone who's familiar with their Apple and doesn't get upset when they run into such a problem, it'd be a definite improvement if the error handling were better.


All in all, however, this system is a useful utility. Anyone who uses VisiCalc will find it's a good value.

VIS\Bridge/SORT is manufactured by Solutions Inc., Box 989, Montpelier, VT 05602. Price is \$89.■

> Greg Glau Prescott, AZ

Pinball Construction Set

I wonder how many pinball aficionados there are in the U.S.? There certainly must be enough to make Bill Budge's Pinball Construction Set a bestseller. This program goes beyond the "load and play" of other Apple pinball games. You can create and test an unlimited number of pinball variations with it, and you can save them on your own disks for later play.



There's no soldering required!

Building your pinball game can be divided into three areas: selection of standard parts (bumpers, flippers, etc.); advanced design creating and painting obstacles, selecting scoring values and sound effects, modifying standard settings (like gravity, speed, etc.); and testing and creating your own game disks.

Selection of Parts

Pinball Construction Set begins by displaying the outline of a pinball game board, an array of parts, and graphic symbols for the alternate construction modes. Virtually all interactions with the program are performed with a joystick. In the Initial mode, you select items from the parts box (like bumpers, flippers and magnets) with a pointing hand by guiding the hand to the part desired, pressing the joystick button, dragging the part onto the playing field and releasing the button when the part is correctly situated. Until your design is saved, nothing is permanent. Using the same procedure, you may reposition the part as often as you like. If you decide to remove it altogether, just drag it back into the parts box.

Parts include two sizes of flippers, balls, round and oblong bumpers, knockers, slingshots, a ball launcher, a vertical and a horizontal set of drop targets, a ball catcher/hopper, a magnet, spinners, a ball disintegrator, lanes and gates, rollover lights and targets. This array of parts allows you to design a variety of sophisticated games.

Advanced Design

Additional obstacles can be included in the playing field. A square shape is provided that can be combined with other squares and transformed into any shape, with judicious use of a hammer and pair of scissors. Several standard shapes are provided in the parts box, including two straight lines (useful for creating the ball launch chute) and two diagonal lines.

To paint the obstacle, you exchange the pointing hand for a paintbrush, dip it in your favorite color and touch the shape(s) you wish to paint. A magnifier symbol is available for painting fine details. If you like, you may design a hi-res name for the game by moving the magnifier into the upper section of the parts box—a nice final touch. Also, for those without color displays, a black and white magnifier may be used.

À special wiring kit is available for changing the scoring and sound effects associated with each part in your game. You may also select a series of conditions that must occur to obtain bonus points or increase the bonus multiplier (two to five times the bonus points acquired during the turn). For example, you can indicate that bumpers one, two and three must be hit to obtain a 3000 point bonus. Each part selected continues to retain its individual scoring value (say, 30 points). These conditions may be changed as often as you like using a wirecutter to nullify conditions and a screwdriver to choose new ones.

You can increase or decrease the effects of gravity, speed, kicking strength of bumpers, and elasticity of collisions between the ball and non-bumper obstacles. Note that this affects all parts in your game and may not be applied selectively.

Testing and Saving Games

To test your game, place one or more balls on the playing field and then move the pointing hand to the play symbol—a flipper and ball. The game will now function as it would in normal play. You can examine the scoring process, see if there are places the ball gets stuck, and determine if bumpers and other objects have the desired interactions.

At any point during construction you may save the game to your own disk. This is particularly useful prior to major modifications. You may also opt to make your own game for play independent of the Construction Set. The program takes the information from your saved game and writes a machine language program to your disk. Now, whenever you like, you can BRUN the game. Since each game requires over 100 sectors of storage, approximately three may be saved per disk. Each game allows from one to four players, five balls each.

Evaluation

The weakest part of the package, perhaps the only weakness, is the instruction manual. In the more difficult construction techniques, examples are noticeably absent. Most problems that you encounter will have to be resolved through experimentation, trial and error, or simply deciding that you have run Software Reviews-

into a program limitation. Examples of such situations include changing the base of the game so there are other places where a ball can drain, and determining which obstacles are solid.

The limitations of Pinball Construction Set are few. Complex and exciting games that rival those being commercially marketed can be created. Its no-programming-required approach makes it simple enough for anyone to use. As a game creation device, it has no equal.

Pinball Construction Set is sold through Electronic Arts, 2755 Campus Drive, San Mateo, CA 94403. Price is \$40. ■


> Steven Schwartz Pittsburgh, PA

The Caverns of Freitag

Many of you are familiar with the Dungeons and Dragonstype games for the Apple. Did you ever wish that you could see the monsters as they approached or watch your arrows fly? The manufacturers of Caverns of Freitag have added this active visual element and created an arcade-style adventure.

Caverns of Freitag takes place in an extensive set of maze-like tunnels and caverns. The object of the game is to locate and slay the evil dragon Freitag while escaping from or eliminating the endless array of monsters and creatures that want to kill you. You begin each game with a relatively low number of hit points. If your points drop to zero while in combat, the game ends with your death. Successful combat encounters, however, enable you to advance to more powerful classes with a greater number of hit points.

You always start at the Inn, armed with a standard sword, shield, and a dozen arrows. Each time you return to the Inn, all hit points lost in battle are replenished.



If you have defeated a sufficient number of the caverns' inhabitants, you may be awarded an advancement to a higher warrior class. You may also trade gold for arrows or extra hit points (beyond those normally credited to your given class).

The game is controlled entirely with the Apple keyboard. Exploring the terrain requires the use of nine directional keys (T, Y, U, G, H, J, B, N and M). These same keys, in conjunction with the control key, are used to attack the monsters. For example, to dispatch an electric moth that is situated diagonally to your right, you press control-M. Sword attacks may occur in any direction as long as no spaces separate the monster from you. Attacks with your bow and arrows, on the other hand, may only take place at a distance of two or more squares and must not be in a diagonal direction. Combat is resolved on the basis of hit points. Each time you strike a monster with sword or arrow (or one strikes you), hit points are subtracted from the object of the attack. Once the monster's hit points are reduced to zero, it dies and disappears.

Each type of monster has a set number of hit points and its own special characteristics. Although most can only move one square per turn and must be in an adjacent square to attack you, one can move multiple squares and another can cast debilitating spells from a distance. Attack patterns vary from species to species. Some must attack only horizontally or vertically, while others may also use the diagonals. As you gain combat experience, this knowledge will be crucial in assuring your continued survival.

One key element of the game is the capture of treasure chests that are scattered liberally throughout the maze. Chests may contain gold, arrows, a more powerful sword or shield, or perhaps nothing. On the other hand, a few chests are teleporters, and you may find yourself instantly wisked to an unfamiliar and often fatal section of the maze.

In addition to the monsters, healers may be encountered. These strange blockheads may be used to restore some hit points when you are far from the Inn. Unlike the treasure chests and the Inn, however, the healers are mobile and you will have to chase them.

Other than fighting the monsters or trying to move out of their way, you have a magic spell at your command. By pressing escape you are temporarily transformed into a long-legged bird and can run twice as fast as normal. Unlike your warrior persona, you are defenseless against attacks in this state; you can't take advantage of special screen commands to see where you are going. At the end of your flight, you must rest for two turns.

Caverns of Freitag offers three different display modes that you may shift to at any time. Mode 1 is standard and it graphically shows only the immediate vicinity-10 by 9 squares. Mode 2 displays the same area in text mode. Each monster is represented by the first letter of its name. It also shows your present class, special weapons, hit points remaining, gold on hand and so on. Mode 3 shows a hi-res map. Although it does not display monsters, it is useful for planning your direction of movement and locating healers. While playing, you may press the colon key to recenter the display in modes 1 and 2. In all other cases, the display shifts only when you move off screen.

Caverns of Freitag may be played at any of nine difficulty levels. And be prepared to invest some time. To win the game, even at level one, requires at least an hour. If you're like most players, however, it will be some time before you reach this level of skill. One nice feature is that, at least within a given skill level, the maze is always the same from game to game. Once you understand the game features and learn the monsters' various strengths and other characteristics, the game becomes one of biding your time while advancing far enough in class to successfully approach Freitag. Although the instructions do not specify it, you must return to the Inn after slaving Freitag to truly complete the adventure. The surprise ending is a great touch!

The only negative aspect of the game is a lack of a pause command for freezing a game in progress. One effective solution is to return to the Inn and kill everything in the immediate vicinity before leaving the game. But this is not completely effective because all monsters continually follow your movements. If any were moving toward you even from 50 to 100 spaces away and their movements are not blocked by a wall, be assured that they *will* catch up with you.

Caverns of Freitag is a captivating game. Although it does not show the actual sword strokes, it allows you to experience Freitag's monster-laden world and perform heroic acts in your own home. It requires an Apple II + or IIe and a single disk drive. Caverns of Freitag is distributed by Muse Software, 347 N. Charles Street, Baltimore, MD 21201 and retails for \$29.95. ■

> Steven Schwartz Pittsburgh, PA

Apple Writer IIe

Apple Writer IIe is a powerful word processor that is easy to learn and use. It is designed to take advantage of the expanded keyboard and additional function keys on the IIe; and it has distinct advantages over otherwise fine word processors.

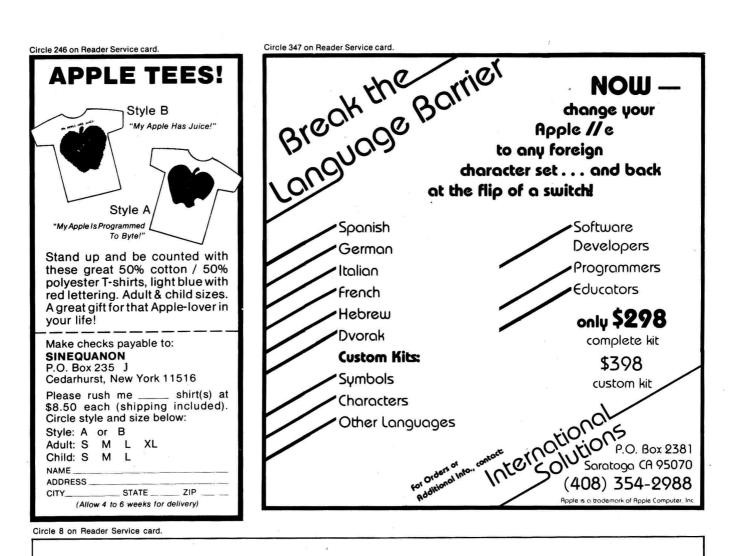
For instance, scrolling, deletion and general editing and cursor movement are more natural because certain keys have been dedicated to these functions. As a result, fewer keystrokes are needed for some commands. With Apple Writer IIe, you can prepare letters, tables, reports, articles, lists and even book-length manuscripts. The flexibility of print formatting and the convenience of screen preview prior to printout are outstanding, and the list price of \$195 is not unreasonable considering the quality of this product.

Apple Writer IIe comes with two volumes of documentation, one dealing with the word processor itself and the other detailing its word processing language—a built-in utility for automating word processing operations. These manuals are probably among the best I have seen for *any* piece of software. They are lucid, well organized and indexed.

Apple Writer IIe itself comes as a copy-protected, two-disk set. After bootup, you are asked if you need any help before going to the main Entry/Edit mode of the program. The Help menu can be also called at any time during program operation. Pressing return sends you into Entry/Edit mode; you are presented with a single data line at the top of the screen and a flashing cursor immediately below. The data line is a single line in 80-column format (two lines in 40-column) that gives information such as the name of the document currently in memory, the length of the document, the position of the cursor and the amount of available memory left.

With Apple Writer IIe, entry, editing and review are all part of the same level of user interaction. There is no formal switching from one to the other; this is logical because most of the user's time is spent performing one or the other of these operations. Text entry involves typing characters on the keyboard; these are placed in memory as part of the document and echoed to the TV or monitor screen. Editing refers to operations such as inserting or deleting text, making block moves of text from one part of the document to another, finding and replacing selected words or passages and so on. The review of text already entered, also known as scrolling, is analogous to manually paging through a document.

With Apple Writer IIe, a single keypress will move the cursor one character to the right or left, or one line up or down. Hold any of the cursor movement keys down, and thanks to Apple Writer's autorepeat function, the cursor movement will continue in the corresponding direction automatically. Holding down the up or down arrow keys allows scrolling of text for purposes of reviewing what has been entered. Cursor movement can also be *amplified* by pressing





Hello thayuh. This is Eben Flow, proprietor of the Fish or Cut Bait Company, buyer and seller of lobstah bait for 49 years. My hobbies are collecting linoleum samples, squashing flies and playing pac-person on my home computer.

But here on Martinicus Rock, off the coast of Maine, the power can be a tad erratic. So, to cure the brownout and blackout problems, and to keep them spikes and surges off my picture tube, I got me a **MAYDAY** Uninterruptible Power Supply from SUN RESEARCH. Them fellas fixed me up real good and real light on my pocketbook, too. Got me a **MAYDAY** for my mini-calcaputer with a voltage regulator and everything for only 325 clams. They even included the battery in a nice waterproof box. Handy out here, you know. Now, if **MAYDAY** would only keep them sea dogs out of my barrel. . .

MAYDAY - Protection even you can afford!



SUN RESEARCH, INC. Box 210 New Durham, NH 03855 603/859-7110 TWX 5102974444 the solid apple key at the same time you press one of the arrow keys: the cursor will then jump left or right a word at a time, or it will jump up or down twelve lines at a time, depending on the key pressed. (Leftright jumps will not exceed 12 characters, however.) The cursor can also be moved from one tab stop to another by pressing the solid apple key and the tab key simultaneously.

When entering text with Apple Writer IIe, you will normally be in the Insert mode. Wherever you are in the document, text will be inserted as you type, pushing words to the right and below the cursor ahead of it.

Alternatively, you can perform a primitive form of editing by typing in Apple Writer IIe's Replace mode: by pressing control-R, you can type over existing text, replacing it with characters entered from the keyboard. Press Control-R again and you are back in Insert mode. This method of replacing text directly is sometimes quite convenient.

Whether in Insert or Replace mode, "word wrap-around" is in effect, unless purposefully disabled. A word is any continuous set of nonspace characters. If you are nearing the end of a line, long words may be split between the current line and the beginning of the next one. The wrap-around feature avoids these word breaks by placing the entire word on the next line automatically.

Deletion of text with Apple Writer IIe proceeds backwards. When you press the delete key at the upper right of the keyboard, the cursor moves from right to left and from the current line to the line above. As it moves the cursor erases the characters over which it passes. This action is much like a little Pac-Man eating backwards and pulling a long train of text behind it. In practice, this backwards deletion is natural. As you enter text, it is much faster to correct your mistakes as you make them with one or more delete keypresses. In cases where errors are later found within

a block of text, no motion is lost because the cursor has to be positioned first anyway.

Two other types of editing operations, text moves and finding/replacing text, fall under the category of global editing functions.

You can perform block moves of text with the two apple function keys and with control-W and control-X. Basically, you move text from the document into a small buffer in memory; it can then be inserted anywhere in the document. You use control-X to move entire paragraphs and control-W to move a word at a time into the memory buffer prior to actual insertion. When using the solid apple key, in conjunction with control-X and control-W, you can copy into the buffer for later reinsertion and still leave the original text intact-this is equivalent to a block copy operation. The only limitation is how much text can be moved in any one operation. The size of the memory buffer is only 1024 bytes, about the size of a medium size paragraph. Therefore, longer passages require multiple move operations.

Another editing function, Find/ Replace, locates specific words or passages within the text and replaces them with other text. In the Apple Writer IIe, this function is easy to use and flexible. There are a variety of characters that one can use as delimiters to specify wildcards (any character), any length, and carriage returns. The F/R command can be used to correct spellings and to systematically replace names, dates, phrases and other data in the document. The execution is fast, and you have the option of both automatic and prompt modes of operation. In long documents, which have recurring section or unit numbers, F/R can be employed for scrolling.

Apple Writer IIe even has a split screen function. This allows for the comparison of two non-continuous parts of a document in memory on the same screen. In this mode you have two twelve-line displays, one on top of the other, and each with its own data line. You can edit each displayed portion independently by toggling back and forth as necessary. In fact, since two documents may be coresident in memory, two different texts could be compared and edited. This is explained in the manual.

Storage and retrieval involves more than just saving and loading a document to and from a disk. Naturally, you should be able to name and rename a document, load, save, lock, unlock and so forth. However, you should also be able to merge small documents into larger ones so that you will be able to print large reports or manuscripts that will not fit all at once in memory. Selective retrieval and storage of parts of a document is desirable. And, at any time during Editing/Entry, you must have immediate access to any word processing utilities on disk.

Apple Writer IIe provides all the essential features mentioned. The control-S and control-L commands are used to save and load a document. Selected parts of a document can be transferred by means of appropriate command parameters. All disk commands are presented in the form of a menu that can be called up by a single control code-O. Further, disk utilities written in the Word Processing Language (WPL) as well as tabulation files, print value tables and glossary files can be saved or loaded quickly. New disks can be initialized, without DOS of course, at any time. This is enough for about 60 double-spaced typewritten pages.

In judging a word processor from the aspect of format/preview/printout, you should ask at least these questions:

- How easy is it to issue print commands and to change them when needed?
- Can you see the final, formatted document on the screen before printout—can you preview it?
- How quickly and conveniently can you jump from the Edit/Entry mode to the Preview mode in order to see the effect of your for-

-Software Reviews-

mat commands?

Other important considerations are whether you can print part of a document and whether you can chain documents together for long continuous printouts with consecutive page numbers.

One of the strengths of Apple Writer IIe is that it meets all of the above criteria admirably. The manner in which the document is printed is determined by print values. Print values can be set or embedded directly into text while in Entry/Edit mode, or they can be set in a print value table. Print values apply to such things as top, bottom, left and right margin widths, line spacing, paragraph margins, justification mode, single page option and print destination (printer or screen).

Text can be justified in any one of four ways using the appropriate two-letter command. Left and right justification yields smooth left and right borders. Fill justification gives smooth borders on both sides. Center justification is usually employed to center headings, titles and so on.

Previewing text involves setting the print destination parameter equal to zero. (Slot 0 refers to the monitor screen.) You then issue one of two printout commands, NP or CP, and the text is printed out on the screen. Control of this screen preview is limited but adequate. You can start and stop the printout with control-S, or exit with the escape key.

The commands to print, NP and CP, mean "new printout" and "continue printing." With NP, the document is printed out with page numbers beginning with #1. With CP, the document is printed out starting at the place where the prior printout left off, and continuing from the last page number used. One use for the CP command is to print out multiple files as one long continuous document; chapters in a book for example can be combined into a consecutively numbered manuscript.

Just how are these print values

issued? First, you can call up a print value table with control-P and set the parameters as desired. Second, you can embed the print values directly into text; this is done by placing each two-letter parameter on a separate line along with its numeric value, if any. Such embedded commands supersede any values previously set in the table. Embedded commands which require numeric values, margin widths for example, can be set with either absolute or relative values. The relative method (plus or minus sign in front of the number) is convenient for formatting selected passages of text, and restoring the old table values at the end of such passages.

Another feature is the ENABLE/ DISABLE PRINTOUT command. The EP command is embedded in text. Setting EP to 0 disables printout, and nothing will be sent to the printer (or screen) until the enable print command, EPI, is encountered. Multiple sections may be selectively enabled or disabled throughout a single document.

In summary, the strong points of Apple Writer IIe include excellent documentation and ease of learning and use. It cannot perform office and database management functions found on larger word processing systems, but it will perform many business tasks such as automated form letter and report generation. The ability to quickly change from Editing to Screen Preview mode, the host of easy to use formatting features, and its integration with the expanded Apple IIe keyboard are among Apple Writer IIe's other outstanding features. Most of the drawbacks mentioned are related to the restricted memory space, a limitation that probably could be remedied in future releases. None of the deficiencies are serious.


Apple Writer IIe is manufactured by Apple Computer, 20525 Mariani Ave., Cupertino, CA 95014. ■

> Charles Engelsher Loudonville, NY

С	ircle 284 on Reader Service card.
	THE BYTE
	GENERAL
	3 Sierks Lane Roslyn Harbor, NY 11576
No. 1240	24 Hour Order Lines 516-625-0920
	516-338-4083
	FREE SHIPPING IN THE U.S.A.
	Diskettes Elephant #1 SS/SD Soft15.95 Elephant #2 SS/SD Soft18.95
	Apple Computer Apple Ile Starter System1549 Includes:
	Apple IIe 64k, Drive/Cont. Apple III Green Monitor 80 Column Card, Tutorial
	Monitor Stand Modems
	Micromodem II
A CONTRACTOR OF A CONTRACTOR OFTA CONT	Program .279.95 Smartmodem 300 Baud .199.95 Smartmodem 1200 Baud .479.95 J-Cat Modem .119.95 Applecat II .249.95
	Printers: Prowriter 8510ap. .355 Prowriter 1550 .645 Prowriter Ribbons. .7
Contraction of the local division of the loc	Disk Drives: Elite 1 Disk Drive (Apple)254.95 Pace AP-100c Slimline239
	Apple Compatable Cards MPC Parallel Printer
二十二十二十二十二十二十二十二十二十二十二十二十二十二十二十二十二十二十二十	Card w/Cable
and the second second	Gorilla Monitor
	Ultraterm (160 Col. Card)289.95 Videoterm (80 Col. Card)189.95 Videoterm Combo Pack209.95 Enhancer II Rev 7 +
	Look Around, Find The Best Prices And The General Will Beat Them.
	FREE SHIPPING
	Dealer Inquiries Invited
	TERMS OF SALE: There is a 2% Service Charge for Mastercard or Visa. COD Orders Add 2.50. Orders Under 30 please add 2 shipping and handling.

Under 30 please add 2 shipping and handling.

Calendar



November 28-December 2 COMDEX Las Vegas, NV contact: Peter Young 300 First Ave. Needham, MA 02194 (800) 325-3330 (617) 449-6600 (in MA)

December 6 Designing and Implementing Computer Literacy Programs Princeton, NJ contact: Martin Schneiderman Educational Testing Service Princeton, NJ 08541 (609) 734-1108 December 7-9 Teaching Math with Microcomputers Atlanta, GA contact: NCTM Convention Center 1906 Association Drive Reston, VA 22091 (703) 620-9840

December 8–9 Computer Graphics Using Microcomputers New York, NY contact: National Computer Graphics Assoc. 2033 M St., NW Washington, DC 22036 (202) 466-4102

December 12–14 1983 Winter Simulation Conference Arlington, VA contact: Jerry Banks School of ISYE Georgia Tech Atlanta, GA 30332 (404) 894-2312 December 12–14 Computer Networking Symposium Silver Spring, MD contact: Computer Networking PO Box 639 Silver Spring, MD 20901 (301) 589-8142

January 20–24 Technology Horizons— Human Relations Dallas, TX contact: Barbara Grawbowski Association for Educational Communications and Technology 1126 16th St., NW Washington, DC 20036 (301) 454-6709

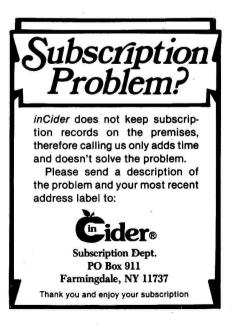
January 23–25 Microcomputer Seminar Las Vegas, NV contact: NCTM Convention Dept. 1906 Association Drive Reston, VA 22091 (703) 620-9840

Circle 103 on Reader Service card.



Circle 367 on Reader Service card





Cider Vinegar

January 25-28

National Conference and **Training Workshops on Technology in Special Education** Reno, NV contact: CEC Dept. of Field Services 1920 Association Drive Reston, VA 22091

January 31-February 3 **Communications Networks 1984** Conference and Exposition Washington, DC contact: Louise Myerow (617) 444-3946

February 2-4 Annual Conference on **Computer Simulations** San Diego, CA contact: Gloria Rico Society for Computer Simulations PO Box 2228 La Jolla, CA 92038 (619) 459-3888

February 15-17 4th Annual TALMIS Conference Chicago, IL contact: Pat Chamberlain TALMIS (Technology Assisted Learning Marketing Information , Services) 115 North Park Ave. Oak Park, IL 60305 (312) 848-4001

February 21-23 Softcon-Trade Fair for the SW Industry New Orleans, LA contact: Peggy Kilburn Northeast Expositions 822 Boylston St. Chestnut Hill, MA 02167 (617) 739-2000

If you are organizing, or otherwise know of, an event important to Apple users, and would like it listed in the inCider Calendar, please drop us a line at Pine Street, Peterborough, NH 03458. Include the name of the event, the date, the location, and the name of a contact for further infor--the editors mation.

Micro Macros, October

There are a couple of errors in Sandy Mossberg's "Micro Macros" in the October issue. First, on page 126 in the seventh line of the third column, the BSAVE command for Keymac should read BSAVE KEYMAC, A\$93B2, L\$1B8.

Also, a byte was omitted from the hex listing. At the bottom of page 130, insert location 949E containing 00.

-the editors

Tally Ho!, September

Reginald Blue's Scorekeeper program in the September issue (page 102) doesn't record the top two scores as it should. Replacing lines 720 through 770 with the following lines will fix the problem:

- 720 IF SC > HS(N) THEN LS(N) =HS(N): P2\$(N) = P1\$(N): HS(N) =SC: P1\$(N) = R\$: GOTO 230
- 730 IF SC > LS(N) THEN LS(N) = SC
- P2\$(N) = R\$: GOTO 230 740 PRINT : PRINT : PRINT SC" IS NOT A HIGH SCORE": PRINT
- 750 PRINT "PRESS ANY KEY TO CONTINUE ";: GET Y\$: GOTO 230

W.C. Swanson 3699 So. Helena Way Aurora, CO 80013

Circle 405 on Reader Service card

THE MOST VALUABLE RESOURCE IN YOUR APPLE* - YOUR TIME TRIPLE YOUR TIME EFFICIENCY

- SOFTWARE ENHANCEMENT
- ROM DEVELOPMENT
- PACKAGE W/DISK, INSTRUCTIONS, & EMULATION RAM \$99.00
- A/D, 12 BIT, 16 CHANNEL \$299.00 W/5 VOLTAGE RANGES, 25 µ SEC CONVERSION
- PRO-1, XTRA-LARGE PROTOTYPE BOARD \$29.95 UP TO 52 IC's, NUMBERED & LETTERED PINS, HANDY POWER & GND. CONNECTIONS, NUMBERED 1/O CONNECTIONS
- **POWERFUL NEW SOFTWARE ENHANCEMENT SYSTEM** APB-102 ULTRA-ROM BOARD/EDITOR INCLUDES:
 - ADVANCED G.P.L.E.* (GLOBAL PROGRAM LINE EDITOR) IN FIRMWARE - With Insert, Delete, Find, Tab, Zap, Pack, Restore, End, etc.
 - . FIRMWARE MANAGEMENT PROGRAM (FMP) OVERLAYS 32K OF ROM INTO 2K SPACE - Allows jumps and calls between banks - searches for utilities by name
 - Recognizes new ROMS and utilities automatically • APU-1 WITH OVER 25 LANGUAGE EXTENSIONS & AMPERSAND UTILITIES
 - ALWAYS IN THE MACHINE —NO SEARCHING FOR A DISK
 - BUT NEVER IN THE WAY NO PROGRAM RAM USED (DIS)CONNECT WITH 4 KEYSTROKES
- "If you program & haven't used a line editor, get one right away" MICRO MAGAZINE "Excellent Product, flawless" PHILIP DALEY, PROGRAMMER
- "Great product, exceeds my expectations" DR. STEVE COOK "The most powerful program development tool I have" ROBERT WILSON, PROGRAMMER "An elegant solution ..., well thought out ..., worth it" SOFTALK REVIEW, SEPT. 1983

USE OUR 60 DAY UNCONDITIONAL MONEY BACK TRIAL TO SEE IF YOU AGREE. THEN -- IF YOU CAN PART WITH IT WE'LL BUY IT BACK!



*G.P.L.E. © 1983 Neil Konzen. Sold under license from SYNERGISTIC SOFTWARE is a registered trademark of Apple Computer, Inc.

6842 Valjean Ave., Van Nuys, CA 91406 / (213) 989-1204

VISA

Circle 267 on Reader Service card.



PICK OF THE BUNCH THE MARKET'S RIPE FOR THE PICKING.


Magazine dealers everywhere are discovering the buying power of over half a million Apple* computer owners.

And the #1 Apple magazine with these affluent consumers? inCider, the information-packed monthly from veteran publisher, Wayne Green.

inCider claims the title of "Big Apple" having almost doubled its paid circulation in only nine months. Get in on the growth and the profits today. To make dealer profits super-sweet, we offer liberal dis counts plus a full refund return policy.

For more information or to order, call our Bulk Sales Manager, toll free 1-800-343-0728; or write inCider, Attn. Ginnie Boudrieau, 80 Pine Street, Peterborough, NH 03458.

Increase your store traffic with buyers who won't leave empty-handed. Sell inCider. The pick of the bunch.





Index to Advertisers

ader Service	Page No.	Reader Service	Page No.	Reader Service	Page No.	Reader Service	Page N
4 3M Company		348 Craftsbury Software		228 Kane Computing		471 Safeco Corporation	
3 Abacus Associates		273 Crawford Data Systems		216 Kemcore Company		255 Sansoft Plus	
6 Action-Research Northwest		158 Cross Educational Software		86 Kensington Microwa		388 Sarduchi Software	
2 Action-Research Northwest		401 Curtis Marketing		445 Krell Software		223 Sev-Soft Products	
8 Addmaster Corp 9 Advanced Digital		468 Data-Cue Inc.		155 Laser Micro Systems	Inc	345 Segull Enterprises 283 Selectronics	
8 Alpine Computer Systems		332 David Data			puting	453 Sierra On-Line	
2 Amkey Inc.		35 Decision Support Software			cts Inc	246 Sinequanon	
2 Amkey Inc.		473 Decotec		306 Locus Systems		218 Sir-Tech	
7 Anthro-Digital Software		367 Digital Images		287 Macrotech Compute		451 Sir-Tech	
2 Apple Computer		338 Diskette Connection		288 Macrotech Compute		446 Sirius Software	
4 Appleware Inc.		108 Diversified Software Research		396 Manx		131 Skillware	
* Applied Engineering		302 Double Gold Software		243 Mark/Donn Associat	es	293 Small Computer Compar	ny18
0 Applied Engineering		447 Duosoft Corporation		466 MB International In		365 Smith Micro Software	CI
9 Ark Computing Inc.		215 East Side Software Company	y141	69 Mechanix Illustrated		232 Sof-Tech	
7 Atari, SW		362 Eastcoast Software		356 Mega-Byte		294 Softsmith	
0 Atlantic Software		368 Eastern Computer Consultin		208 Micro City/Pace Syst		298 Software Guild	
0 Avant-Garde Creations		53 Electronic Specialists		352 Micro Design		118 Software Masters	
2 Avant-Garde Creations		478 Electro Standards Labs		476 Micro Logic Corp.		224 Software Support	
7 BASF		404 Elec-Tek		245 Micro Management		376 Software Unlimited 270 Solutions Inc.	
4 Bay Technical Associates Inc.		289 Ellis Computing		360 Micro Program Desi		397 Southern Cal Micros	
Beagle Brothers Microsoft Beaman Porter Inc.		467 Enhanced Software		204 Micro Works 134 Micro-Merchant		103 Southern Can Micros.	
1 Beck Mfg./Curtis Manufacturi		196 Enhancement Technology .		371 Micro-Sci		250 Southwest Data	
Bible Research Systems		126 Excalibur Technology Inc.		329 Microtek Inc		165 Space Time	
Bill Cole Enterprises		339 Exec Software Inc 318 Fastrack Computer Products		181 Micro Times/High T		237 SSM Microcomputer Proc	
Bits & P.C.'s		70 Festive Fare		50 Midwest Software A		193 Star Micronics Inc.	
BitCards		161 Fiberbilt				67 Stellation Two	
Bottom Line		139 Flexible Software		442 Muse Software		132 Stockware Systems	
5 Bliss Direct Mail Advertising .		459 Flexible Software		380 Nibble Notch		355 Street Electronics	
Broderick & Associates		46 Fliptrack Learning Systems .		387 Nikrom Technical Pr		82 Strictly Software	
Broderick & Associates		480 Fliptrack Learning Systems		85 OHM Electronics		156 Sublogic Communication	
6 BPI Systems		423 Franklin Computer		226 Omega Microware.		8 Sun Research	
Business Computers		425 Franklin Computer		5 Orange Micro		171 Suncom	
of Peterborough		426 Franklin Computer		31 Pacific Exchanges		222 Sweet Micro Systems	
Business Solutions		146 Golem Computers		470 Passport Designs		10 Synetix Micro Products .	
Byte General Inc.		66 H & E Computronics		440 PDI		297 Syntauri Corp	
Bytes & Pieces		381 H & W Computer Systems		259 Penguin Products		474 System Enhancement En	
5 C&CSoftware		464 Harvard Investment Services		439 Personal Bibliograph		438 T.H.E.S.I.S	
Calc Shop		154 Harvest Time		477 Personal Computer F		481 Talk-u-thru	
Calsoft		291 Hayden Book Company		307 PGS Electronics		475 Tech Designs	
CAPS		51 Hayes Microcomputer Produ		443 Piece By Piece 141 Pirates Harbor		4 Texas Inroads 25 Texprint	
Carolina Microsystems		301 Hayes Products		141 Pirates Harbor 169 Plane Products		25 Texprint	
CASI		229 High Order Micro Electronic 405 Hollywood Hardware		201 Practical Peripherals		76 Timecor	
Chalk Board Inc.		398 Holmes Enterprises Inc.		305 Practical Peripherals		278 Titan Technologies	
Check-Mate		323 Howard W. Sams Company		164 Practical Software		265 Transtar	
Classical Computing		296 Hoyle & Hoyle		49 Prof. Jones/Frogg Ho		173 Tronics Publishing	
CMA Micro Computer		263 Human Systems Dynamics .		268 Prometheus Products		150 Trutek Software	
Columbia Nat'l General Agenc		304 Human Systems Dynamics		383 Prometheus Products		402 TSK Electronics	
Columbus Instruments		448 Human Systems Dynamics .		274 Protecto Enterprises		343 Virtual Combinatics	
Communication Tech		 inCider Magazine 		276 Protecto Enterprises		373 Voice Machine Communi	
Computer Accessory Products		inCider Subscriptions		463 PTI Industries		101 VR Data Corp	
Computer Literacy Associates .		Pick of the Bunch		16 Quinsept Inc		267 Vulcan Software	
Computer Marketing Service.		Subscription Problems		197 R.I.S.T.		455 Wadsworth Electronic Pu	ibi
Computer Outlet		Xmas Ad		148 RCM Software		* Wayne Green Inc.	
Computer Plus		454 Infocom Inc.		198 Rhyton Gourmet			
Compusource Inc.		347 International Solutions		309 Rising Sun Software		393 Wholesale Technology In	
5 Comsoft		Intra-Computer			ware	461 Wholesale Technology In 479 Wholesale Technology In	
5 Contour		317 Ivers Specialties		140 Rule One 213 S-C Software Corp.		472 Wholesale Technology In 220 XPS Inc.	
Coosol Inc.		162 J & M Software		AND S-C SUITWATE COTD.		440 AFO IIC	

*This advertiser prefers to be contacted directly.

For further information from our advertisers, please use the Reader Service card.

The Apple Dot Matrix Printer

For those who have wished that Apple would manufacture a dot matrix printer that uses normal paper and offers special printing functions, the wait is over. Enter the Apple Dot Matrix Printer, or DMP for short.

Vital Statistics

The DMP is a solidly built parallel printer. Print speed is 120 cps at 10 characters per inch. It prints bidirectionally and uses logic seeking to enhance print speed. With its built-in tractor and paper roller bar, it can easily accommodate pin feed or standard typing paper through the paper inlet at the top rear.

Printer Setup

The DMP I received for review contained an Apple II Parallel Interface Card, the appropriate connecting cables, ribbon cartridge and operator's guide. Versions are also available for the IIe and III. I had some difficulty following the instructions for card and cable installation on my II Plus because the text and pictures indicated that the cable connected directly through the slot in the back to the interface card. Not possible! If you open a II Plus, you'll notice that slot 1 does not line up with any of the openings on the back of the machine. However, after sorting through the assorted cables and connectors provided, I was able to come up with a combination that worked.

The cartridge ribbon is similar in design to the type used in Diablo printers. It's one of the few I have seen that can actually be installed without getting ink all over your hands. You just remove DMP's cover and pop it into place. I have been using the original ribbon for the past three months and the print quality is still acceptable.

Loading paper is equally easy. To use the DMP with the single sheets (letterhead, for instance), you pull the paper guide and roller bar forward, move the paper release lever to the pin-feed position, and slide the paper through the single sheet paper inlet. Line up your paper with the margin indicators on the roll bar, flip the paper release lever to the friction position, and you're ready to go.

Apple has also simplified pin-feed paper loading. Rather than positioning the tractor mechanisms in the front of the printer, the DMP has them behind the platen. To use pinfeed paper, you remove the top back cover, insert the paper holes in the sprockets of the paper clamps and turn the platen knob until the print head is at the top of the form. That's right—no threading by hand!

The Operator's Guide

The operator's guide shows you how to set up the DMP, install paper and ribbon and run a small test. Beyond that, Apple has provided a tutorial/demonstration disk that tests your printer connections and shows you how to list programs and use command codes within software or word processing. Examples are provided in Applesoft, Pascal and Business Basic.

Figure 1. Examples of special print functions.

A second program (DMP Exerciser) allows you to set and test the printer's many features (changing the margins, type styles, using foreign character sets, printing graphics, etc.). Unfortunately, you are not shown how to do this. To Apple's credit, all programs on the demo disk are unprotected. You are free to examine, copy, and modify them to your heart's content.

Finally, a double-sided reference card is provided showing the effects of DIP switch placements; and the ASCII, hex, and decimal (CHR\$) codes are shown for accessing printer functions. For most users, however, this sheet will only be helpful with a good deal of practice.

After requesting more detailed instructions on using the DMP, I was hopelessly confused. Apple was kind enough to forward a draft of a new, two-part user's guide, and the guide goes a long way toward making the use of the DMP relatively painless. Each print function is illustrated with examples, and a program listing is also provided that allows you to embed hex codes within your own programs (without having to resort to cumbersome CHR\$ statements).

Special Print Functions

The DMP is packed with special printing functions. Figure 1 gives examples of different print styles and features. All, by the way, are controllable through software. Since features can be combined, you can create a wide variety of type styles (e.g., boldface headlines).

Although most of these type styles are now standard on the newer dot matrix printers, Apple has added the ability to do proportional printing! In normal dot matrix output, each character is given the same space as every other character. In proportional printing, however, wider characters (like W) are given more room than the thinner ones (like I). This gives the text a more natural, professional look. Previously, this was a feature seen only in the moreexpensive letter quality printers.

If you don't like the spacing be-



omputer Outlet

We offer the largest selection of software and hardware for Apple, Atari, Commodore, IBM and Kaypro at 25 to 40% off retail.

Apple/Educational Apple Hit List

Spare Change

Suspended

\$ 23

39

15

\$ 79

1095 East Twain, LasVegas, NV 89109 ● Mon.-Fri. 8 AM to 6 PM, Sat. 9 AM to 5 PM

Apple Business

Micro Lab

Sierra On-Line

PBL Corporation

Silicon Valley

Software Publishing

Sorcim/ISA

Southeastern Software

Visicorp Visicalc 3.3\$165

Visidex\$165 Modems

Hayes Smartmodern 300\$209

Novation Apple Cat II Modem\$329

Hayes Smartmodern 1200

Artsci Data Factory 5.0 \$18 Ashton-Tate Payroll Manager\$1 Micro Pro (All require Z-80 Car Wordstar\$2 Infostar\$2 Broderbund\$249 Payroll . **Continental Software** Multiplan (Apple Dos or Z-80) \$1 The Home Accountant\$ 48 F.C.M. \$ 62 G/L, A/R, A/P, Payroll Ea. \$159 CPA Module No. 5 — Property Mgmt. \$305 Screenwriter II Datasoft The General Manager II\$1 Micropainter \$ 23 Lisp Interpreter\$ 79 The Basic Compiler\$ 65 Personal Investor\$ Sensible Software Don't Ask Software Howard Software Word Handler II.....\$ List Handler\$ "The Handlers".....\$ Tax Preparer 1983 \$145 IUS PFS: Report.....\$ Professional Easywriter\$115 PFS: File\$ Original Easywriter\$ 65 PFS: Graph Original Easymailer\$ 45 Pro. Easywriter/Mailer Combo\$189 Orig. Easywriter/Mailer Combo\$ 89 Link Systems Datafax\$119 Data Capture 4.0....\$ 47 Data Capture 4.0/80\$ 59

Datalink	•	ť,	•	•	• •	. 3	02
Lotus							
Executive Briefing System						5	125
Alpha Bytes Font							
Alpha Bytes Decorative Font							

Hayes Microcomputer

Hayes Terminal Program\$ 65

Apple IIe

64K with 80 column card, one Apple drive, one Apple low glare monochrome (green phosphor) monitor, one monitor stand

\$1699

Specials of the Month

Franklin Ace 10 Elephant Disks	00 64K w	lco	lor	•		•		÷			-	•	• •					• •			•	•			84	
Ciahugur Disks				••	• •		• •		•	•	٠	•		٠	• •		٠	• •		٠	• •			• •		•
Verbatim Disks	S/Q			• •		•		•••			••											i e	12		5 24	
Maxell Diskette	s s/d				• •	•			• •		•			•		•	•					•		. (5 30)
Koala Touch Ta	blet (App	ole.	IB	M)																					8	5
Amdek Color II				• •		•						• •								2		-			65	
The Grappler +												2.5				10.20	-			2			12		12	•
Flip & File Diske	ette Box		s di		• •							2.3											2		: 2	1
Microbuffer II 3	2K Parall	lel S	ne	ci	h	. 1	n	-	rn		1	or	F	Y	10	rr									100	9
WE OFFER	THE LAI	RGE	S	r s	É	L	EC	T	10	DI	N	0	F	S	Ó	F	Ť	W	A	R	E	1	A	NC)	
HARDWARE FO	DR APPL	E, /	T/	AR	1, (C	DI	M	M	0	D	Õ	R	Ē	Ĩ	B	Ń	1	1	11	כ	ĸ	Ä	Y	PRC)
	a second second						_				_		_													

	. .		Normandy	27
	Sticky Bear Numbers/Xerox	\$ 30	Witness	
.\$ 95	Sticky Bear ABC/Xerox		Germany	
\$ 90	In Search of the Most Amazing Thing .	\$ 27	The Cosmic Balance	
	Hey Diddle Diddle/Spinnaker	\$ 20	The Battle of Shiloh	
.\$189	Snooper Troops #1/Spinnaker	30	Guadacanal	
Card)	Snooper Troops #2/Spinnaker	\$ 30	Planetfall	
.\$229	Delta Drawing/Spinnaker	\$ 34	The Shattered Alliance	
.\$229	Story Maker/Spinnaker	\$ 26	AE	
. \$205	Face Maker/Spinnaker	26	Space Vikings	
	Rhymes & Riddles/Spinnaker	\$ 20	Zero Gravity Pinball	
.\$119	PLATO Whole Numbers	5 39	Sammy Lightfoot	
\$ 79	PLATO Decimals	\$ 39	David's Midnight Magic	
.\$175	PLATO Fractions	5 39	Sargon II	
1.194010.20120	Alien Counter/Face Flash/Milliken	\$ 24	Hi-Res Football	
\$ 82	Gulp & Arrow Graphics/Milliken	\$ 24	Star Blazer	
\$ 65	Frenzy/Flip Flop/Milliken	\$ 24	Swashbuckler	
\$129	Battling Bugs/Concentration	\$ 24	Critical Mass	
\$149	PDI Preschool IQ Builder	\$ 24	Knight of Diamonds	
	Star Gazers Guide/Synergistic	\$ 22	Zaxxon	
	Juggles Rainbow/Learning Co	\$ 20	Lode Runner	
.\$ 95	Bumble Games/Learning Co	5 27	Serpentine	
	Bumble Plot/Learning Co.	\$ 27	Choplifter	
-	Gertrudes Secrets/Learning Co	\$ 30	Frogger	
.\$ 79	Gertrudes Puzzles/Learning Co	\$ 30	Sea Fox	
.\$ 17	Rocky's Boots/Learning Co	\$ 34	Temple of Apshai	
	Compu-Read/Edu-Ware	\$ 23	Zork I, II, IIIEa. 5	
.\$ 45	Spelling Bee w/Reading Primer	\$ 27	Castle Wolfenstein	
.\$ 39	Algebra I/Edu-Ware	\$ 34	Wiz & Princess	
.\$ 75	Fractions/Edu-Ware	\$ 34	Ulysses & The Golden Fleece	
	Decimals/Edu-Ware		Wizardry	
.\$ 85	Master Type/Lightning Software	\$ 27	Tigers in the Snow	
.\$ 85	Type Attack/Sirius		Deadline	
\$ 85	S.A.T. Word Attack/Harcourt Brace	\$ 34	Bandits	
	New Step by Step/PDI		Starcross	
	Word Attack/Davidson		Aztec	
\$119	Math Blaster/Davidson		Mask of the Sun	
\$125	Speed Reader II/Davidson	\$ 45	Miner 2049er	
	Spellicopter/Designware	\$ 27	Ultima II	
	Story Builder/Word Master/PDI	\$ 17	Dark Crystal	
8 47	Micro Multiplication/Houdon	00 1		

Micro Multiplication/Hayden\$ 20

Monitors

ndek Color I	299	NEC JB 1201M\$	169
ndek Color II\$	659	USI Amber	149
ndek Color III	399	Leading Edge Gorilla Hi-Res	
EC 1260 12"\$	109	Green, 12"	85

Printers

NEC 8023A\$ 475	ML83A\$ 615
NEC 3530\$1599	Okidata ML93P \$ 789
NEC 3550\$1899	
Diablo 620R (25CPS) \$ 989	IDS Prism 132 \$1429
Diablo 630R (40CPS)	Citoh 8510 Prowriter \$ 365
Epson FX100FT\$ 789	Citoh F10 Starwriter\$1349
Smith Corona TP-1 Parallel\$ 499	Mannesmann Tally MT 160L\$ 629
Okidata ML82A\$ 399	Gemini 10x\$ 299
Okidata ML84P\$1049	Gemini 15 \$ 439
Okidata ML92S	Qume Sprint 11 +\$1429

Graphics & Utilities

Beagle Brothers Penguin Software Apple Mechanic \$ 20 Complete Graphic System Tip Disk #1\$ 15 Special Effects \$ 20 Additional Fonts & Char. Sets Frame Up Typefaces (required Apple Mechanic).\$ 15 Complete Graphics System II

To Order Call Toll Free 1~8 Information & Inquiries 1-702-369-5523 • We accept VISA and Master

An

C400

ORDERING INFORMATION AND TERMS: For Fast Delivery send cashier checks, money orders or direct bank wire transfers. Personal and company checks allow 3 weeks to clear. ORDERING INFORMATION AND TERMS: For Fast Delivery send cashier cnecks, money orders or direct bank wire transfers. Personal and company checks allow 3 weeks to clear. Charges for C.O.D. orders are \$3.00 minimum or 1% for orders over \$300. School purchase orders welcomed. Prices reflect a cash discount only and are subject to change without notice. Please enclose your phone number with any örders. SHIPPING: — Software: \$3.00 minimum. SHIPPING — Hardware: (Please call) SHIPPING — Foreign Orders: APO & FPO orders: \$10 minimum and 15% of all orders over \$100. Nevada residents add 5 3/4% sales tax. All goods are new and include factory warranty. Due to our low prices, all sales are final. All returns must be accompanied by a return authorization number. Call 702-369-5523 to obtain one before returning goods for replacement. tween letters when you are in Elite Proportional mode, you can change them by adding control codes between the letters. Codes are available for adding one to six dot spaces, and the codes may be chained together for even greater spacing.

In addition to the standard characters, the DMP is capable of using custom character sets. One company is already releasing a program that takes advantage of this. Essentially, a font is designed (similar to using Animatrix in the Applesoft Tool Kit) and then downloaded to the printer. As long as the printer remains on, that particular character set will be used. Control codes are provided in the DMP manual to switch back and forth between the special and normal fonts. Thus, even though the DMP has no italic font, there's nothing to stop you from creating one yourself. Also, given the DMP's large potential market, enterprising software companies will undoubtedly offer additional fonts.

Graphics, Too!

You can print pictures, diagrams, or anything else you like on the DMP. The demo disk in the operator's guide even has a binary program called SCRNDMP, which it uses for hi-res screen dumps (normal, inverse, and/or double size). Although no instructions are included for using the program to dump your own pictures (assuming it's possible), I wouldn't be surprised to see a short article explaining it in the near future.

Evaluation

Perhaps the biggest plus for the DMP is the software control of print styles and functions. For example, there is nothing more annoying than having to disassemble the printer just to switch between slashed and unslashed zeros.

To allow for easy and inexpensive expansion of type styles, it is possible to load custom character sets from software and store them in the printer's memory. Other companies require you to purchase new chips or special, expensive interface boards.

Print quality is very good in all modes. Although not of correspondence quality, the dots are tightly packed and present a good compromise between dot matrix and letter quality printing. The noise level seems twoical for

The noise level seems typical for machines in the DMP's price range and would be acceptable in most homes or offices. Beware of boldface printing, however. The volume and quality of the sound have much in common with someone scratching their fingernails on a blackboard.

When using pin-feed paper, the DMP occasionally has problems with paper jams. I believe this is related to the tractor feed's rear placement. Other than the roller bar, there is nothing to hold the paper firmly in place on the platen. Because there is often slack in the space between the tractor mechanisms and the print head, be very careful not to try ripping off the paper when the DMP is still printing. This generally results in a line or two printed at a very unusual and unacceptable angle. At the very least, you will destroy your between-line spacing.

On the other hand, the placement of the tractors is also a plus—at least in terms of saved paper. By flipping the plastic paper guide forward, you can reach in and tear off the last printed page while still leaving the printhead at the top of the next page. If you're a stickler for beginning at the top of a fresh page (and not 4–5 lines down), you'll love the DMP!

I give the operator's guide and demo disk high marks for getting you up and running (with the exception of interface and cable connecting) and for showing you the many wonderful features of the DMP. Since all text in the tutorials is listable to the printer (as well as the programs themselves), you can still have a hard copy for future reference. The programs should also be very useful to help dealers successfully demonstrate the DMP.

In terms of showing you how to access these same features in your own Basic programs or word processing, I give the same material very low marks. Inexperienced users and nonprogrammers won't have a prayer. The new manuals, however, improve this situation considerably. But there is still room for improvement.

I am still having problems controlling the line spacing. When switching between type styles or changing functions, the printer often inexplicably switches to double spacing.

All in all, I have no difficulty recommending this printer. With the new manuals, I believe Apple has another winner. The DMP retails for \$695 and is manufactured by Apple Computer Inc., 20525 Mariani Ave., Cupertino, CA 95014. ■

> Steven Schwartz Pittsburgh, PA

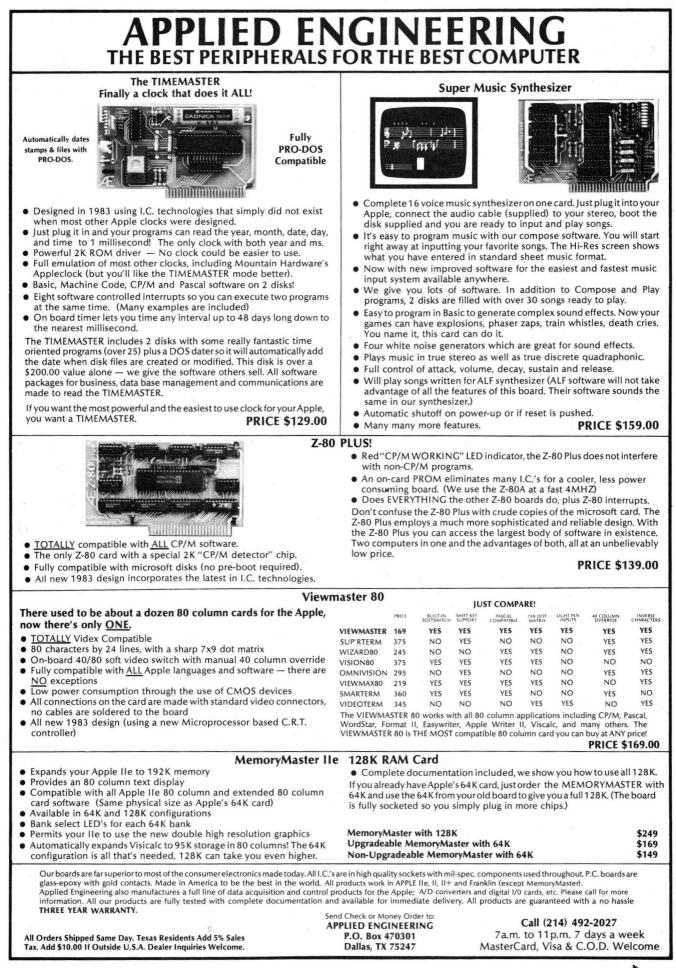
Mockingboard

There seems no end to the number of devices on the market that enhance the Apple computer's abilities. From 16K plug-in RAM and multi-megabyte hard disk systems to boards that allow the Apple to run CP/M based software, there is probably someone who makes just what you need.

Occasionally, the manufacturers of add-on hardware products are the sole suppliers of software support. Nonstandardization of design can also become a problem; a video enhancement board from one manufacturer may not function exactly the same as a similar product from another, making modifications and software patches necessary.

An interesting exception to these problems is a new family of sound and speech generators called the Mockingboards.

With no shortage of sound or speech systems for the Apple, what makes the Mockingboards different? First, the system is modular. The line consists of Sound II (\$129), a dual sound effects board; Speech I, a speech synthesizer (\$99); and Sound/Speech I, a combined sound effects/speech synthesizer (\$179). Combinations of these boards may be used in order to



Hardware Reviews



The Hayes Computer Control Mach III Joystick.

tion, the speech is clear and quite understandable.

Included with either of the speech boards is a text-to-speech program that converts written English to speech. Also provided is very thorough documentation of the algorithm used in this program.

When the board's volume is turned up high, the no-signal noise level can be distracting when using other programs. The board sometimes produces a low-level buzz from the speakers that varies in pitch and intensity according to the CPU's activity. Many persons will not notice this at all, but if it should bother you, it is very easy to unplug the output connector from the back of the board when not in use.

The Mockingboards are reasonably priced. They are manufactured by Sweet Micro Systems, 150 Chestnut St., Providence, RI 02903. ■

> Chuck Doherty So. Dartmouth, MA

Hayes Joystick

oystick design is a barren field for an engineer; after all, what can you put into a joystick that you haven't seen before on some other unit?

It seems that the trick is to build into your unit features you can't see like good smooth control. That's what has been built into Hayes Products' Computer Control Mach III joystick.

At first glance, the Hayes joystick

does not stand out in the crowd of similar units. The dimensions are comfortable for firing the orange Paddle 0 button on the top of the unit with the left hand while manipulating the stick with the right hand. There is a brown Paddle 1 function button on the body of the unit, and the control stick on the Mach III is topped with a Paddle 0 firing button. The nice thing about this feature is that it can be fired without having to toggle a switch to select the shaft or body firing button. The one drawback of this system is that the shaft, atop which the firing button rests, is simply too short for an adult hand.

An adult will have no trouble maneuvering the stick, but firing the button on top of it will be a little awkward for a man or woman. I have exceptionally small hands for a grown man, and I found the handle too short to fire the button on top comfortably. The bright side of this issue is that the combination joystick/button is just perfect for a child's hand.

In this unit, the spring centering is gentle and almost unnoticeable during play. This self-centering feature can be modified by twisting some plastic bolts located on the underside of the unit. You can enjoy as much or as little play as you like. Another nice feature is the set of trim tabs that automatically adjust the X and Y axis alignments of the joystick. In some programs, this can be a real blessing.

I tested the Mach III with some favorite Apple games like Miner 2049er, Star Blazer, Apple Galaxian, Threshold, Kamikaze, Nightmare Gallery and Beer Run. The feel of play was smooth on every game and there was no conscious effort needed to overcome the springs centering the joystick. In playing Nightmare Gallery, the centering feature and the X/Y axis trim controls helped keep the stick centered.

The A2-FS1 Flight Simulator is the ultimate test for a joystick. This realistic flight simulation program is designed to work with keyboard or joystick commands. Needless to say, the realism of the simulation is diminished when using a keyboard. The trouble with joystick flying, how-

build up to the desired system.

Secondly, the Mockingboard system is supported by many leading software manufacturers. The result: enhanced sound capabilities from many of their games and other programs without the need for the user to provide modifications.

Technically, the Mockingboards offer some interesting advantages over other methods of speech and sound generation. For sound, the Mockingboards use General Instruments' AY-3-8910 Programmable Sound Generator. This chip allows for great software control of sound. A series of registers on the generator may be programmed to the desired volume, tone, and duration, producing sounds as varied as flutes, gunshots and helicopters. Thanks to a device called a Versatile Interface Adaptor, all of this is done without the constant processor attention required in some systems. In effect, the main program simply tells the Mockingboard what sound is desired, triggers the board to produce the sound, then is free to go about its business. As a result, programs can have both high-speed graphics and great sound.

The boards all provide volume controls (two for the Sound II and Sound/Speech I) and can drive loudspeakers directly. In fact, the volume levels produced will surprise you. The frequency response of the boards is admirable, allowing for a deep, resonant bass and sharp highs.

Installation consists of plugging into the main bus. Mockingboards normally use slot 4, but another may be used if necessary. A small connector attaches to the rear of the board, and cables lead out of the computer for connection to your speaker (or speakers). For the more adventurous, the output of the board may be connected to the input of a stereo amplifier and a pair of larger speakers. This lets all your neighbors know when you are playing Space Invaders.

Speech produced by the Mockingboards is not going to pass for human, but it does sound better than many of the other speech synthesizers available today. For all of its colora-

Circle 16 on Reader Service card.

We Help Bring Your Family Together

6 Types of Charts and Sheets Indices User Fields Notes, Footnotes and Sources No Limits Adapts to Your Hardware Comprehensive Easy to Use

And Much, Much More

Send for brochure and sample printouts. Family Roots includes detailed manual and 2 full diskettes of programs for your Apple II * or IBM PC ** Other genealogy software also available.

Price: \$185 plus \$3.50 Postage

American Express, Visa & Mastercard Accepted



QUINSEPT, INC. P.O. Box 216, Lexington, MA 02173 (617) 862-0404

Circle 216 on Reader Service card.


DON'T COOK YOUR APPLE®!

Have you added an 80 column, Z80 or RAM card to your *Apple II*? Have you also connected disk drives and printers?

If so, your *Apple* runs the risk of overheating, spoiling programs and seriously shortening the life of major components. And look at the tangle of wires that you have!



THE FAN[®] is a single unit with a very quiet and efficient cooling fan. It has all the necessary connectors and fits neatly on the back of your *Apple*.



Circle 307 on Reader Service card

The Osborne/McGraw Hill

GUIDE TO YOUR

This 352 page book covers purchasing, installing, and using the APPLE® III system. The Osborne/McGraw-Hill

Guide to Your Apple® III will guickly teach you about

the Apple® III system, files and utilities, and the Sophisticated Operating System (SOS). A com-

prehensive guide to Business Basic is included and a

variety of special topics are covered in the appendices. Guide to Your Apple[®] III..\$17.95

Osborne/McGraw Hill Books -

□ APPLE[®] II USERS GUIDE.\$17.95

A standard. This 388 page book a must for every APPLE®

□ 6502 ASSEMBLY LANGUAGE PROGRAMMING......\$18.95 A straightforward, self-teaching book thats easy to

understand. Provides an extensive range of examples.

□ 6502 ASSEMBLY LANGUAGE SUBROUTINES......\$17.95 This book includes over 50 ready-to-use subroutines. Includes array, bit and string manipulation, code

conversions, summation, sort and search operations, etc.

To order simply check the the box by the book(s) that you desire.

For Each Book add \$1.50 for 4th Class or add \$3.00 for First Class. If C.O.D also add \$1.75. We also accept check, money order, VISA

and MasterCard. (Please supply exp. date.) Clip this entire ad (or use paper) and send along with your name and address to:

PGS ELECTRONICS

47802

Route 25 Box 304 Terre Haute, IN.

Il owner. Enough said.

THE FAN also filters out surges and spikes in the main supply which can damage your hardware and corrupt data. A single switch ensures that all peripherals are turned off at the same time as the *Apple*.


THE FAN is simple to attach and remove, and matches the Apple perfectly.

TO ORDER, please send check or money order for \$155.00 to: Shipping and handling charges are included. Colorado residents, please add \$5.25 to cover 3.5% State sales tax.



'Apple' and 'Apple II' are registered trademarks of Apple Computers, Inc.

Circle 271 on Reader Service card.



All across the nation, PowerText has become the prime word processing system for professionals.

Businesspeople. Writers. Attorneys. Educators. Men and women who demand a level of performance not available from the mass-market word processors.

If you require a true high-performance system, consider PowerText.

Formatting is fully automatic.

PowerText prints the most complex documents—from business letters to dramatic scripts to legal documents packed with footnotes—precisely consistent with the formats you define. You need never worry about printed style as you write. Yet you always get perfectly formatted documents.

It's almost like dictating to your computer.

When you prepare outlines, questionnaires, and reports, PowerText can automatically indent and assign numbers to your paragraphs (Roman or Arabic numerals, or alphanumerics, as you direct.)

There's a full complement of editing features. Including "nested" editing, equivalent to split-screen editing.

You get built-in form letter capability. Remarkably versatile columnar

capabilities.

User-definable function keys. And far more.

Yet for all its power and sophistication, PowerText is remarkably easy to learn and operate. The system includes an excellent 10-lesson tutorial and a reference manual.

We'll send you complete details.

It is impossible to describe all of Power-Text's many valuable features here. But we'll be pleased to send you detailed information, including many samples of actual PowerText output.

Just write us a note, or phone us.

(Or you may wish to send for the tutorial and manual. The cost is \$25. Please indicate which computer you have.)


> FOR IBM PC OR XT, OR COMPAQ: \$399 FOR APPLE II OR IIe: \$299 FOR IBM PC OR XT WITH PASCAL APPLE II or III WITH PASCAL, OR SAGE: \$199

Pleasant Ridge Rd., Harrison, NY 10528

(914) 967-3504

BEAMAN PORTER, INC.

ligh Performance Computer Products



The Enhancer II from Videx.

ever, is that they don't adequately control the aircraft. Even the popular TG joystick, a spring-centered unit with its own set of axis trim controls, does not do a very good job controlling the plane.

But the Mach III does. Its X and Y axis trim tabs center the rudder and elevator indicators with great precision before takeoff and act like aircraft trim tabs once the plane is airborne. Two years after buying the program, I finally enjoyed it to its full potential.

The manufacturer of the Mach III, Hayes Products, is located at 1558 Osage Street, San Marcos, CA 92069. Price is \$49.95. ■

> Brian Murphy Fairfield, CT

The Enhanced Apple II

Do you use your Apple for word processing often enough to have grown tired of seeing everything in uppercase? Would you like to be able to display and print all 128 ASCII characters, lowercase included? How about transforming the Apple keyboard into a super-typewriter keyboard with auto-repeat on every key?

A product that will let you do all this is called the Enhancer II from Videx (897 NW Grant Ave., Corvallis, OR 97330). It costs \$149 and it's a winner.


The Enhancer II is a board that replaces the piggyback keyboard encoder found on Revision 7 or greater Apples. Revisions 0 through 6, which have the piggyback keyboard, need a lowercase display adapter, available from Videx. Those with the old, onepiece board will have to upgrade to the newer style before being able to use the Enhancer II. You can check your machine by removing the top and looking along the left edge of the motherboard until you come to the row with the letter E alongside. If you have a white rectangle with three large holes, you have a Revision 7 or greater; if you find a socket labeled Memory Select, you have an older style.

The Installation and Operational Manual gives clear directions. Although you must remove the case from the motherboard to change the encoder board and pull out and replace a few ICs, there are no wires to solder or cut. There are a couple of optional wires that you will want to install to make full use of the Enhancer's capabilities, but these are merely inserted into the appropriate, clearly defined holes of the IC sockets and wedged in by the IC's contact pins.


The Enhancer II comes with a lowercase chip that replaces the Apple character set and gives you both upper- and lowercase on the normal 40-column Apple display. (The Videx Videoterm 80-column card has its own lowercase chip.) Also included in the package is a utilities disk containing 29 files. There are two Hello programs and two Configuration files. When you boot the disk for the first time, Hello calls a Configuration program that asks you to insert a DOS system master disk. FPBasic and INTBasic files are loaded in, modified with the Lowercase Fix and then saved on the Enhancer II utilities disk. The Configuration program produces a fast-loading (4 seconds) Basic file of whichever type is not resident in ROM.

There is a download program on the disk that can reconfigure your keyboard into the Dvorak layout, another program called Macro Editor, which allows you to create and use macros, and several others of varying interest and use.

You can redefine almost any key to create a macro (a special character or word, phrases, even paragraphs). This means, with the press of a single key, you can cause these characters or lines to appear time after time without having to retype them completely. Macros can be defined directly on



The Videx Function Strip.



the keyboard by a control/shift/ repeat sequence followed by the key to be redefined, the macro definition, and then ended by a repeat. They can also be created using the Macro Editor file on the utilities disk and sorted on a disk to be downloaded at a later time.

The Enhancer II has its own microprocessor, a 6504 (which uses the Apple's 6502 instruction set), and 1K of low-power static RAM. It performs a comprehensive self-test whenever your Apple is powered up. If a fault condition is found, it attempts to print an error message to your screen. Its RAM and ROM are entirely separate from those of the Apple and cannot be tested with ordinary diagnostic programs. It has 512 bytes of memory reserved for macro definitions, and since every macro requires two bytes of overhead and one byte for each ASCII character, you can define one 510-character macro, 170 single-character macros or anything in between.

Each key will repeat automatically, at a rate of about 15 characters per second, if you hold it down for more than $\frac{3}{4}$ of a second. If you hold a character key down, and at the same time, press the repeat key, the character just zooms along, repeating itself about 50 times per second.

There is a 128-character typeahead buffer. (The unEnhanced Apple has a one-character buffer.) That is, if you're typing faster than the Apple can carry out your instructions and you return to scan the keyboard, then everything you've typed, up to 128 characters, is stored in the Enhancer's microprocessor and sent when the Apple is again ready for it.

The type-ahead and the auto-repeat features can be turned off from a download or by holding in the space bar when you turn on your machine. (Some game programs are disturbed by the type-ahead buffer.) If this is done, the Enhancer II behaves like an ordinary Apple keyboard encoder.

There are two distinct operational modes for the Enhancer II that are mutually exclusive. Think of them as completely separate keyboards. "It performs a comprehensive self-test whenever your Apple is powered up."

The first is the Caps Lock mode, which is identical to the normal Apple II character set except for the auto- and fast-repeats, the typeahead buffer and the user-definable macros.

The second is the Caps Unlock or Lowercase mode, in which all 128 ASCII characters can be entered from the keyboard. If both the shift and reset keys are pressed together, Lowercase mode is in effect. While in this mode, if you press the control key or reset, by itself, you are placed in Caps Lock mode (as if you were holding in the shift key) until you press either shift key. To obtain some of the ASCII characters, it's necessary to use various combinations of control or control/shift. For instance, the Spanish character tilde (\sim) is control/shift 2 and curly brackets (braces) are the parentheses with control/shift.

Naturally, the system reset command must be changed to allow the above use of the reset button or trying to change modes will result in the rebooting of the system. The Enhancer II allows you to use control/reset or reset only as your reboot command; if you wish, you can disable reset completely. The choice is made by deciding which pins to use on the cable connector when you install the board.

Videx considers all the keys on the board (including the space bar) to be characters with the exception of the five function keys—reset, repeat, control and both shifts. A function key does not generate an ASCII character, but when pressed by itself or in combination with one or more keys, it causes some particular action to take place. (Escape generates an ASCII code and is therefore not a function key.) There are 52 keys on the board, and subtracting five leaves us with 47 character keys.

Using control and shift (one or both), there are four possible combinations of character-key entries:

• A key may be pressed by itself.

• It may be pressed in combination with the control key.

• It may be pressed with the shift (either or both) keys.

• It may be pressed with both control and shift.

Four combinations multiplied by 47 characters equals 188. Since there are, in effect, two keyboards, there is a total of 376 keyboard characters, 188 on each board, which you can redefine.

Videx manufactures an optional Function Strip (\$39 alone or \$179 with the Enhancer II). This is a 12inch plastic strip with 16 membrane (pressure-sensitive) keys and a stickon backing. You attach it to your Apple's lid, just over the keyboard area, and you then have 16 more user-definable keys with which to create macros or to use as command or function keys. The Macro Editor program on the utilities disk has a Function Strip definition section for this purpose.

The Function Strip cable plugs into a socket on the front edge of the Enhancer II board. I bought my Enhancer directly from Videx; the Function Strip was not then available and the Enhancer II board did not come with the cable socket attached. When I subsequently bought the Function Strip, again directly from Videx, it came with the necessary socket enclosed, which I then had to carefully solder to the Enhancer II board. This is no longer the case—the board comes with the fitting already in place.

Videx claims there should be no interference between the Enhancer II and any peripheral. My Apple II Plus has a Microsoft 16K RAMcard in slot 0; a Grappler printer interface card attached to an Epson MX-100 printer with Graftrax Plus in slot 1; a Hayes Micromodem in 2; a Videx Videoterm 80-column board with an In-

Stock Option Software Takes 18 Seconds To **Evaluate 96 Options**

and that's NOT its best feature

FREE BROCHURE

OpVal can help refine your grasp of option strategies. locate better trades, and track your risk/reward potential.

- ★ Black-Scholes forecasts ★ Recalls ALL Data
 - ★ Dow Jones access
- * Puts/calls/warrants * Stocks/convertibles
 - * Auto-calendar
- Indexes/futures
- 1 key printing ★ FORECAST Volatility
- ★ Graphs ANY position

OpVal's newspaper-like electronic book displays eliminate menu mazes.

Manual demo disk: \$35. Our demo is a working program, not just a display.

For Apple Computers Can be tax deductible.

> **CalcShop Inc.** Box 1231-C, West Caldwell, NJ 07007

S (201) 228-9139 24 Hour Hotline:

OpVal: It works like a book!




Circle 387 on Reader Service card.



TM "Master Diagnostics Plus is an impressive collection of diagnostic routines for the Apple II Apple II Plus. It is capable for supplying sufficient information so you know whether or not computer is performing normally. Regular use of the maintenance routines and supplies will to insure top-notch operation. The peace of mind afforded by being able to regularly monitor puter performance is well worth the price of the program. This package should be in the library very Apple user — Also received "AAA" reviews in every U.S. Micro Mag.



- Hardware Reviews -



The Modem II from Multi-Tech Systems.

verse EPROM and an attached Softswitch in slot 3; a Microsoft Softcard in 4; a Rana controller card with an Elite Three double-sided/doubledensity drive in 5; a Disk II controller in slot 6 that is attached to a Disk II and a Micro-Sci A2; and an empty slot 7. I have never had a problem traceable to the Enhancer.

Should you consider buying the Enhancer II and the Function Strip? I vote yes. They've made my computing life easier, and they'll do the same for yours. ■

J. W. Schwarz Port Chester, NY

Modem II

The Multi-Tech Modem II is a complete 300 baud modem and communications package for the Apple that consists of a two-part modem, a software disk, a phone cord and an instruction manual.

Installation is very easy and consists of plugging the Apple interface card into slot 2, connecting it to an exterior telephone interface unit with a short ribbon cable, and then connecting the interface to the telephone wall jack with the supplied phone line. The telephone disconnected by this procedure can be connected to a spare outlet on the interface unit, and it operates in parallel with the modem.

The modem operates without additional software because the Apple interface card is supplied with ROM firmware. This program is activated with a simple IN#2 command. The firmware then samples all input to the Apple from the keyboard looking for an attention character, usually control-A. When this character is typed (or received from a program), the menu illustrated below is displayed and the firmware waits for a single-letter command.

MULTI-TECH MODEM II V1.3 ENTER: 1 - 110 BAUD, 8 DATA, 2 STOP 3 - 300 BAUD, 8 DATA, 1 STOP H - HALF DUPLEX TERM F - FULL DUPLEX TERM Z - HANG UP **O - START DIALING B - XMIT BREAK** X - EXIT TERM MODE **E - ENTER ATTN CHAR** A - MANUAL ANS **O - MANUAL ORIG**

The indicated commands are selfexplanatory, assuming you have read the manual. The first two select either 110 or 300 baud communications with the default being the normal 300 baud used for most digital communications today. The second two options indicate whether or not what you type will be displayed locally (half duplex) or echoed by the remote system back to you (full duplex). This can be easily checked by experimentation. Try half duplex first if you don't know which to use. If you see everything you type being repeated, then switch to full duplex.

Hang up should be obvious, but don't overlook this step when you complete your call. Simply hitting reset to exit the firmware will leave the phone off-hook and may run up a big phone bill!

TouchTone dialing is not directly available from the modem. If you need TouchTone (for Sprint or MCI for example), you can use your own TouchTone phone in parallel with the modem. You can also enter an asterisk to allow a two-second pause for a second dial tone. A nice feature of this modem is that a small speaker in the exterior unit allows you to listen for dial tones, busy signals, wrong numbers and the like. This is preferable to other systems that require vou to wait for a modem tone or to hang up when you think enough time has elapsed.

After dialing the number (manually or by program), the system will wait for a modem tone. When the modem tone is detected, you can enter two-way communications by selecting the appropriate Full or Half Duplex terminal mode.

The BREAK command is used to send a long string of binary zeros, used for various functions, to the host computer. This key is not available on the Apple keyboard; it is included in the software.

The EXIT command allows you to temporarily leave the terminal mode, without hanging up, to operate in the DOS environment. The E command allows you to change the attention character from control-A to some other character. This allows you to send control-A over the phone lines, for example.

The last two commands allow you to establish a modem to modem connection, after first calling human to human. When making this switch, one modem manually selects the Answer mode and the other selects the Originate mode.

A printer can be used to record the communication even when using the firmware. A simple PR#1 command turns on the printer in slot 1 and records everything that appears on the screen. I had some intermittent problems with this mode, which I was unable to solve, but I am not ready to blame the firmware or the printer. Just be aware that using a





Word Processing	
Format II	
by Kensington Microware \$119.00	
Letter Perfect by LJK \$119.00	*
Data Base	
Data Perfect by LJK \$99.00	
Accounting	
Practical Accountant by Softlink . \$119.00	
	-

FREE SHIPPING! To Order Phone (312) 355-9726

We accept check, money order, VISA or Master-Card (include # and expiration date). Please add 2% for credit card purchase. Illinois residents add 5.25% sales tax. Personal and company checks allow 2 weeks to clear. Prices subject to change without notice.



Apple is a registered trademark of Apple Computer Company. **Franklin** is a registered trademark of Franklin Computer Corporation. printer in this way may require special attention.

The firmware can be placed in a Remote mode by commanding an IN#2 followed by a PR#2. In this mode, the Apple will answer incoming phone calls with a modem tone and automatically enter the terminal mode if an answering modem tone is detected. This way you can operate the Apple remotely from another Apple or terminal. A number of control character commands are available in this mode to control the modem and local Apple, such as stopping local transmissions with control-S and resuming with control-Q. Several other commands are available as well.

A useful feature provided with the Modem II is a disk of software including an Advanced Terminal Program. This program is written in Applesoft with a small machine language driver for the modem interface. The advantage is that it is very well documented and easy to modify. The disadvantage is that it is not as full featured as other communications packages.

The program is powerful considering that it is written in Basic. For example, file transfer with protocol controls apparently is available, but not discussed in the manual. I saw no mention of any specific protocol that allows the transfer of binary programs.

Capture of data to disk and/or printer is provided as is dialing from a phone directory on disk (up to 20 numbers). The program will operate in 40-column mode or 80 columns with any of several 80-column adaptors for the Apple II or IIe. The problem I had here was reading the fine print in the manual. The instructions say to configure the program while in the 40-column mode and then switch to 80-column mode before running the program. I tried running the reconfigured program from 40 columns and caused the program to go into a loop which I couldn't break without a reset. I didn't like the results I received, but careful reading of the fine print cleared up the problem.

A sophisticated configuration program accompanies the Advanced Terminal Program. This program creates a text file of variable parameters used by the terminal program such as duplex mode, baud rate, attention character, printer slot and default disk drive. The program is easy to use and allows multiple parameter files to be created for the various computer systems you may be contacting.

The program allows you to display incoming characters in true upper/ lowercase if your display supports lowercase, or gives you the option to convert all lowercase characters received to uppercase. This feature is nice, but it could have been expanded to support lowercase input from normal or modified Apple II keyboards.

The most serious shortcoming I observed with the Modem II is the lack of interrupt capability. The USART driver on the modem interface card apparently can generate character interrupts, but this signal is not passed to the Apple, so interrupt driven communications is not possible. At 300 baud this is usually not noticeable, but it is very apparent when the host transmits a control-G (bell). The modem will lose the next two to four characters after a control-G, which is annoying to say the least. This is most frequent during log on to my host computer, which uses the bell as an attention getter at the beginning of each log in phrase.

A major feature not tested but available with this system is CP/M support. According to the documentation, you can create a modem environment for CP/M even including modem I/O at the command level.

The Modem II is manufactured by Multi-Tech Systems Inc., 82 Second Ave. SE, New Brighton, MN 55112. Price is \$399. ■

George Guild Nashua, NH

(The manufacturer points out that owners of the Modem II can enable interrupts by soldering a jumper onto the Modem II printed circuit board. This option is documented in the latest version of the manual.—ed) Circle 328 on Reader Service card.

AN EDUCATIONAL EXPERIENCE

numbers.

D

VISA

APPLE II DOS 3.3 48K Memory

1 or 2 Disk Drives

reach of quiz students, children, chippy yourself on subjects of your own choosing.

ARITHMETIC™

A LOT OF DRILL FOR THE DOLLAR

Create your own addition, subtraction, multipli-

YBTEMB

INCLUDE \$2.00 FOR SHIPPING

INCLUDE \$2.00 FOR SHIPPING (NC RESIDENTS ADD 4% SALES TAX)

Get a better understanding of decimals and signed

Order this impressive program now for only \$29.95


N. WILKESBORD, NC 28659 (919) 838-4166

*APPLE is a Registered Trademark of APPLE COMPUTER, INC.

MASTER

DEALER INDUIRIES WELCOME

MICROMODERAU



With the CPA REPORTER you can CONTROL every line, position, description, amount, tab setting, paging, column setting, totaling, underlining and bottom comments. SPECIAL OPTIONS include: tax table lookup, annualizing, maximum and minimum amounts, save, restore, clear, memo, beginning balances, current postings, all postings on the disk, ending balance, percentages, fixed amounts, source of funds, applications of funds, and more.

The CPA REPORTER can automatically print 28 reports at one time, 56 eports can be defined per client, 71 different combinations of eports, 17 CUSTOM REPORT GENERATORS can be used, 14 journals can e automatically printed. The B.I.S CPA REPORTER was designed for alk-away printing, but you still control stop/start, end now or al after this report. Printing begins within 60 seconds of any htry made in the GENERAL.LEDGER.ON.LINE and all CPA REPORTER reports reports, entry reports will reflect the entry.

B.I.S is available from your local Apple dealer for \$149. If he's out of stock, have him give us a call at (214) 341-1635 or write:

John Broderick, CPA Broderick & Associates 8635 Shagrock Dallas, Texas 75238

THUNDERCLOCK PL

Circle 129 on Reader Service card

119



THUNDERWAKE, INC. .

44 Hermosa Ave., Oakland, CÁ 94618

(415) 652-1737

Many of the best hardware and software products on the market today are compatible with Thunderclock Plus. By design. Because Thunderclock Plus makes them much more versatile.

Just plug Thunderclock Plus into your Apple® II, Ile or III and it can do any number of tasks automatically. In the office, the lab or at home. For instance, with business or communications software, your Apple can access a data base or send electronic mail when the rates are lowest. Thunderclock Plus can also time and date stamp

your disk files to the minute;* time experiments and even water your lawn.** But that's just the start. No matter how you use your system now, it can work much more efficiently with Thunderclock Plus.

Thunderclock Plus comes with a one-year warranty. On-board batteries keep it running accurately for up to four years without battery replacement.

If you want the convenience and versatility of running your system around the clock, get the clock it's designed to run around. Thunderclock Plus. Supported by the best names in the business.

See your dealer for a demonstration or contact us.

[®]Apple is a registered trademark of Apple Computer, Inc. *Requires Thunderware's Dos Dater[™] Software.
 *Sprinkler application requires BSR X-10[®] Home Control System and our Scheduler software.

December 1983 Cider 241

New Software

edited by Joan Witham

Give A Christmas Adventure

Designed as a challenging text and graphic adventure, the bitCard, A Christmas Adventure, can be customprogrammed with personal references throughout and with a special message from the giver when the adventure is successfully completed. Orders are taken for each bitCard at \$18.50 from BitCards, 120 South University Drive, Suite F, Plantation, FL 33314. Reader Service number is 437.

Electronic English

English Grammar is designed to teach parts of speech to students in any grade or for home learning. This two-disk program is available from T.H.E.S.I.S., PO Box 147-E, Garden City, MI 48135 for \$45 plus \$3 S/H. Reader Service number is 438. man knowledge—trying to understand reality by seeking and analyzing information. This educational game may be obtained for \$49.95 from Krell Software, 1320 Stony Brook Road, Stony Brook, NY 11790. Reader Service number is 445.

Math Equations Made Simple

Calcu-Plot is a mathematical utility package that transforms complex equations into clean, easyto-read graphics. The program accepts data from keyboard disk files and print format VisiCalc files. It's available for the Apple II and IIe computers for \$150 from Human Systems Dynamics, 9010 Reseda Blvd., Suite 222, Northridge, CA 91324. Reader Service number is 448.

Get Your Message Across

Create large continuous banners and signs with letters over 7 inches high using special character sets from the Banner Maker for \$19.95. It works on any 80column printer. Contact Piece by Piece, Dept. C-11, 27202 Via Burgos, Mission Viejo, CA 92681 for further information. Reader Service number is 443.

The Loan Handler

Designed for mortgage bankers using the Apple II Plus and IIe, the Loan Handler analyzes, computes and prints out loan forms. The ability to interface with popular word processing and spreadsheet packages is included. The package costs about \$1150. Contact Contour, 4960 Hamilton Ave., Suite 215, San Jose, CA 95130 for further information. Reader Service number is 444.

Gruds in Space

Gruds in Space, an adventure game from Sirius with over 150 animated screens and (according to Sirius) an incredibly funny storyline, is on store shelves now for \$39.95. Contact Sirius for more information at 10364 Rockingham Drive, Sacramento, CA 95827. Reader Service number is 446.

Graph Those Algebroids


For home or classroom use, Algebra Arcade provides the opportunity to learn or practice algebra by constructing an algebraic equation that zaps as many Algebroids as possi-

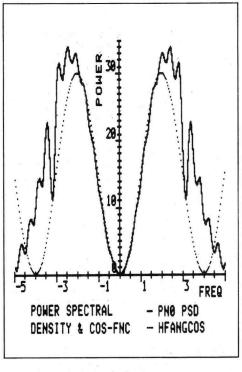
Personal Bibliographic System

A specialized word processor and database system for compiling and maintaining formatted bibliographies, the Personal Bibliographic System consists of two programs. It is available for \$250 from Personal Bibliographic Software Inc., PO Box 4250, Ann Arbor, MI 48106. Reader Service number is 439.

Plato's Cave

Challenging to young and old, Plato's Cave offers a variety of difficulty levels and graphic options to players who must confront the central problem in hu-





Plato's Cave.

Calcu-Plot Graphic Equations.

Your best buy in modem history. The **Networker**™ a plug-in single-slot direct connect modem for your Apple II, II+, and IIe (or Franklin. Albert, or other Apple compatible computer). You are immediately linked to the vast network of computers — data bases like the Source?" Compuserve?" or Dow Jones?" friends, banks, businesses, and hundreds of local "bulletin boards." For only \$129. There's absolutely nothing else to buy. And it even comes with software.

Circle 190 on Reader Service card.

This is the modem that does it all, and does it for less. The Apple Communications Card is on board, so you won't need to buy one. That will save a bunch. It's 300 baud, the most commonly used type of modem. It comes complete with its own communications software on Apple compatible disk, giving you features **no** modem offers.

Like "data capture" to lock the messages into your Apples' RAM, and then move the information onto a disk for easy reference and review. A terminal program that turns your computer into a communications command center, displaying on-screen "help" menus, continuous updates of memory usage, carrier presence, baud rate, communications status, all while taking in and displaying information from any computer.

The **Networker** supports both originate and answer modes, so you can send and receive information, in full or half duplex modes. And its all easily programmable right from the keyboard of your Apple computer. All you do is plug **Networker** into any slot (except 0) in your Apple computer. It'll even ask you what slot it's in. It's that easy to use.

NETMASTER™ COMMUNICATIONS SOFTWARE

For \$179 we include the even more incredible Netmaster software for advanced users. Netmaster is a "communications freeway" that lets you speed any Apple file to another Apple through noisy phone lines, without errors. Netmaster even includes its own Disk Operating System to control the flow of information and leave you over 40K of "buffer" memory from your 64K RAM. And there's always help when you want it. On screen. Status indicators keep you fully updated.

Netmaster will let you transfer games, computer graphics, programs, sales reports. documents, any DOS 3.3 file, all directly from disk to disk, all with computer (not telephone) accuracy. **Netmaster** is completely configurable to understand any computer, even mainframes. File size is unlimited.

But Netmaster is not stuffy. It will talk to the other communications packages like Visiterm® or ASCII Express® Of course they don't support Netmaster's superb error checking, that guarantees you won't miss even a comma. It doesn't only talk to the Networker either. It will also talk to those more expensive modems from Hayes and Novation. And **Netmaster** is fast. It transfers information disk to disk three to five times faster than the others. Of course **Netmaster** is fully compatible with them. But if you want things to happen really fast, talk to another Netmaster.

We sell Netmaster by itself for \$79, and even if you have another modem for your Apple, Netmaster is an outstanding value. It will even support auto dial and auto answer. Netmaster requires 48K of Apple memory, disk drive and DOS 3.3, and ZOOM's Networker modem or another modem. It can also be used without a modem when two Apples are hardwired together, using a 6850 or 6551-based interface card.

Networker, Netmaster, and Networker/ Netmaster combo are all produced in the USA by ZOOM Telephonics, producers of the popular DEMON DIALER. The Networker is FCC registered, and all products come with a one-year warranty.

HOW DO I GET ONE? OR TWO?


Check with your computer dealer. Or call us direct at 1-800-631-3116, and we'll let you know where to get them in your area.

Massachusetts residents call 617-423-1288.

The following are trademarks Apple by Apple Computer: the Source servicemark by Source Telecomputing. Compuserve by Compuserve. Dow Jones by Dow Jones & Company Visitern by Visicorp. ASCII Express by Southwesterin Data Systems. DEMON DIALER by ZOOM Telephonics. Inc

200M Telephonics, Inc. 207 South Street, Boston, MA 02111

Trapped by the language? They found out in Babel what happens when your language won't do what you want it to.



With AMPER-MAGIC™ there's no need to know machine language to benefit from its power.

To your Applesoft[™] programs you can attach, finished machine language routines (referenced by name, not by address) in seconds. No separate BLOADing. And with AMPER-MAGIC commands, you can pass variables back and forth directly, just as with built-in Applesoft commands.

So, name your routine, perform the append procedure, and AMPER-MAGIC takes over - machine language speed where it counts: in your programs. Even your commercial programs. AMPER-MAGIC COMMAND LIBRARIES™ gives you access to hundreds of relocatable machine language routines, including those from magazines and other libraries, and - most notably - those from AMPER-MAGIC itself, which has over fifty routines of its own in two volumes, with more to come.

Imagine!

Only \$75.00 for the original AMPER-MAGIC by Bob Nacon Only \$35.00 for AMPER-MAGIC COMMAND LIBRARY™, Plus shipping. MC and Visa accepted. Volume 2



See your dealer or contact us. Anthro-Digital. 103 Bartlett Avenue, Pittsfield, MA 01201 Telephone (413) 448-8278, Telex 467622

"The Company That Interfaces People and Computers" For those of you who would like AMPER-MAGIC routines in your own programs, just ask for Anthro-Digital's free-use policy.

AMPER-MAGIC and AMPER-MAGIC COMMAND LIBRARY[™], are trademarks of Anthro-Digital, Inc.

Applesoft is a trademark of Apple Computers, Inc.

Also available from Anthro-Digital: Versacalc (several versions), Visicalc Formatting Aids, The Executive Secretary, The Personal Secretary, and Executive Speller, Hebrew II and Hebrew II Plus, S-C Macro Assembler, QuickTrace, Amper-Magic, The Rental Manager, F.A.R.M. accounting packages, The Performance Manager, Omniscan VideoDisc interface, and Flipper. DEALERS INVITED

ble with the resulting graph. It is available from Wadsworth Electronic Publishing Company, 8 Davis Drive, Belmont, CA 94002 for \$49.95. Reader Service number is 455.

Brain Builder

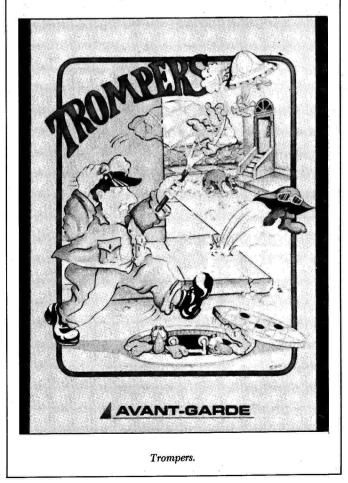
The purpose of PDI's Preschool IQ Builders 1 and 2 is to help 3- to 6-yearolds develop critical skills such as matching letters, numbers and shapes. The Apple version is available from Program Design Inc., 95 East Putnam Ave., Greenwich, CT 06830 for \$23.95. Reader Service number is 440.



Preschool IQ Builder 2.

joking space critters are falling from the sky. Your job is to help Arnold Strump, the local dog catcher, snare them before they take over the whole city. Trompers is available Hundreds of practical for \$29.95 from Avant-

Trompers



- New Software-

Circle 342 on Reader Service card

Garde Creations Inc., PO Box 30160, Eugene, OR 97403. Reader Service number is 452.

Apple BC


Quest for Tires stars Thor who zips through the world of "BC" on his prehistoric unicycle. Thor's challenge is to rescue his girlfriend, the cute chick, from the terrifying pterodactyl, and other more unusual creatures. Suggested price is \$34.95 from Sierra On-Line, Sierra On-Line Bldg., Coarsegold, CA 93614. Reader Service number is 453.

Lisa Accounting Software

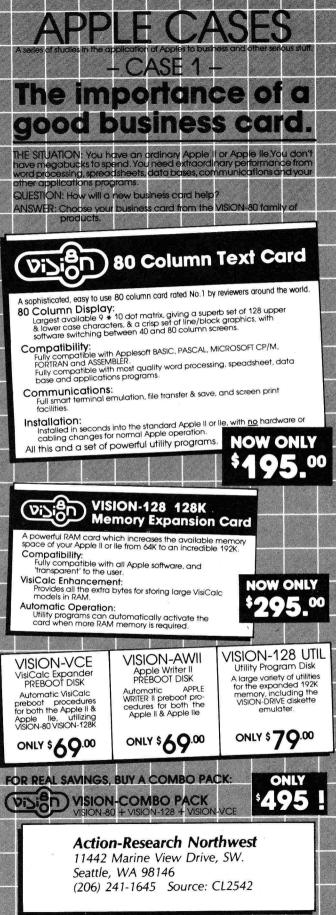
BPI Systems has released integrated accounting packages especially for Apple's Lisa Computer. BPI General Accounting, BPI Accounts Receivable and BPI Accounts Payable utilize the Lisa's many features, Graphics including its Mouse technology. The suggested retail price is \$595 each from BPI, 3423 Guadalupe, Austin, TX 78705. Reader Service number is 456

I.M.I.S.

Computer Application




B.C.'s "Quest for Tires."



New Software -

Services Inc. (CASI) has announced an Investors Management Information System (I.M.I.S.) for the professional financial broker/dealer with an Apple II Plus or IIe. The system provides portfolio management, mail list management, full investor reports, interconnections to external information sources and word processing for \$235. Contact CASI, 12535 Seal Beach Blvd., Suite 210, Seal Beach, CA 90740. Reader Service Number is 458.



Investor's Game.


Investor's Dream

A game of financial finesse, Portfolio is a simulation of the investment world where millions are riding on your decision to buy or sell on Wall Street. The Portfolio package is available for \$64.95 through Flexible Software, PO Box 5841, Dept A., Charlottesville, VA 22905. Reader Service number is 459.

Logo Locomotion Six fun-packed games (for grades 2–12) that teach the graphics commands of the Logo language are contained in Logo Locomotion for \$23.95. Contact Compulit, PO Box 254, Sherborn, MA 01770 for further information. Reader Service number is 457.

New Wizardry Window in Legacy

Sir-Tech Software has incorporated its Windo-Wizardry hi-res display manager into the third Wizardry program by Sir-Tech, Legacy of Llylgamyn. The new Lisa-like technique allows more text and graphics with less clutter. This third scenario requires that you have the original Wiz-



MICROBOOK: DATA BASE MANAGEMENT FOR THE APPLE II—by Ted Lewis. This book provides you with an afforable data base management system for your Apple II. These programs turn your Apple II into a combination filing cabinet, information gathering/retrieval system and data processing engine. Written in Pascal, the programs simulate a library. Information is maintained and broken down into books, chapters and pages and index to pages. Photographs of the Apple II screen are abundant, and they show you step-by-step the effect of each of your entries. Microbook can be used for almost any application involving the storage and retrieval of information. BK1261 \$19.95

APPLE MACHINE LANGUAGE—by Don Inman and Kurt Inman. APPLE MACHINE LANGUAGE builds upon your previous knowledge of BASIC, and teaches you the machine language in small, easy, completely illustrated steps. Following this guide, you will be able to write machine language programs directly, using the Apple System Monitor. Each new program is thoroughly presented in functional blocks, with sketches of how each step will actually appear on the video screen. Soon you will be entering and executing your own machine language programs, with predictable results! BK 1248 \$14.95

THE BOOK OF APPLE SOFTWARE—edited by Jeffrey Stanton, Robert P. Wells, Ph.D., and Sandra Rochowansky. Are you bewildered by the thousands of Apple II programs on the market? Here is the advice you need, with descriptions, ratings, and evaluations of over 500 of the most popular programs for the Apple II. You'll find reviews of business, education, game, and utility programs, and advice on hardware options and software vendors. BK1265 \$19.95.

MASTERING CP/M—by Alan R. Miller. For advanced CP/M users or systems programmers who want maximum use of the CP/M operating system, this book takes up where the CP/M Handbook leaves off. It will give you an in-depth understanding of the CP/M modules such as CCP (Console Command Processor), BIOS (Basic Input/Output System), and BDOS (Basic Disk Operating System). It explains the incorporation of additional peripherals to the system, console I/O, the use of the file control block and much more. It also includes a library of useful macros and a comprehensive set of appendices. BK 1263 \$16.95

For Toll Free Ordering Call 1-800-258-5473

*Use the order card in this magazine or itemize your order on a separate piece of paper and mail to *inCider* Book Department • Peterborough NH 03458. Be sure to include check or detailed credit card information. No C.O.D. orders accepted. All orders add \$1.50 for the first book, \$1.00 each additional book for U.S. and foreign surface. \$10.00 per book foreign airmail. Please allow 4-6 weeks for delivery. Questions regarding your order? Please write to Customer Service at the above address.



The call for authors is out!

Wayne Green Books announces a December 31, 1983 deadline for submitting manuscript proposals for the upcoming publication list. Ideas for booklength manuscripts about any microcomputer system or area of electronics will be considered. In addition to payment and royalties, we offer our distribution channels and the marketing support your book deserves.

Send proposals or requests for a copy of our Writer's Guide to:

Editor, **Wayne Green Books** Peterborough, NH 03458. Or call **toll-free 1-800-343-0728.** ardry game. The Legacy costs \$39.95 plus from Sir-Tech Software, 6 Main St., Ogdensburg, NY 13660. It is for the II Plus and IIe. Reader Service number is 451.

Learn Words/Meanings with Computers

Cloze-Plus is a series of reading selections (levels 3–8) on topics such as archaeology, myths, sports, etc. that develop comprehension skills and vocabulary through context analysis activities. One reading level is \$150; three levels are \$425. For further information, contact I/CT, 10 Stepar Place, Huntington Station, NY 11746. Reader Service number is 441.

JACKreport

A report generator for the Incredible JACK has been introduced by Business Solutions Inc., 60 Main St., Kings Park, NY 11754. JACKreport uses information from any JACK file to create customized reports. Suggested retail price is \$99. Reader Service number is 449.

Artist Designer II

A drawing system designed particularly for artists, Artist Designer II permits the production of irregular shapes, curves and shading with random dots and textures on all Apple computers. Price is \$49.95 from CAPS Software, 4024 Alto St., Oceanside, CA 92056. Reader Service number is 450.

Titan Empire


Titan Empire is an outer-space adventure that teaches you about the solar system while you defend the planets against the evil Titans. It requires both quick reflexes and strategic planning. Retail price is \$34.95. Contact Muse, 347 N. Charles St., Baltimore, MD 21201 for further information. Reader Service number is 442.

Help for the Entrepreneur

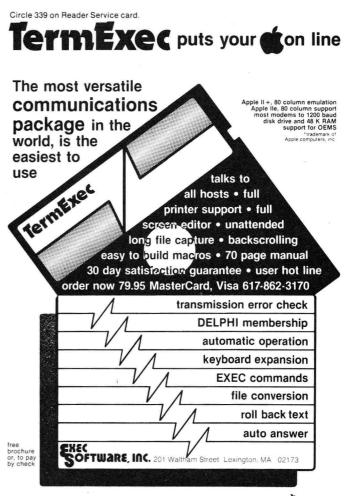
Designed for entrepreneurs who wish to start a new business or expand an existing firm. Business Planner provides a simulated model for projection of monthly income/expense figures, budget allocations and sales forecasts. The package features graphical projections, pro-forma financial statements, userdefined categories and code word file protection. You can obtain this program for \$395 from Duosoft Corporation, 1803 Woodfield Drive, Savoy, IL 61874. Reader Service number is 447.

Pyramid Adventure

Infocom Inc. has announced Infidel, the first game in their new Tales of Adventures series. Set in the vast Egyptian desert, Infidel challenges you to find the buried entrance to the last great pyramid and, once inside, seize priceless hidden treasures. Infidel retails for \$49.95 from Infocom Inc., 55 Wheeler Cambridge, MA St., 02138. Reader Service number is 454.




Business Planner.



New Products


edited by Joan Witham



Viewmaster 80-column card.

Viewmaster 80-Column Card

The Viewmaster 80 is compatible with all Apple languages and 80-column software for the Apple II Plus or Franklin Computers. Suggested retail price is \$169. Contact Applied Engineering, PO Box 470301,



Surge and spike protector.

Dallas, TX 75247 for further information. Reader Service number is 460.

Surge and Spike Protector

PTI had introduced a surge and spike protector that features brownout notification when the line voltage drops to 100 volts. Suggested retail price is \$69. PTI Industries can be contacted at 4740 Scotts Valley Drive, Scotts Valley, CA 95066. Reader Service number is 463.

Power Pad/Leonardo's Library

Power Pad is a touchsensitive input device $(12 \times 12$ -inch) for \$99.95 that combines with Leonardo's Library, a series



Custom-designed Apple T-shirts.

of learning/discovery software packages priced from \$24.95 to \$49.95, to become an integrated learning system for Apple computers. Contact Chalk Board Inc., 3772 Pleasantdale Road, Atlanta, GA 30340 for further information. Reader Service number is 462.

Half-Track Drive

The Half Track 5¹/₄inch floppy disk drive stands half the height of an Apple drive, provides 160K bytes of dual density storage and is compatible with the Apple II, II Plus and IIe. Filer DOS 3.3, con-

troller, cable and documentation are included for \$399.95. For further information, contact Wholesale Technology Inc. 1530 South Sinclair, Anaheim, CA 92806. Reader Service number is 461.

Computer Gift-wear

A catalog of books and merchandise geared to the Apple user will join Sinequanon's initial offering of custom designed Apple Tshirts sold at \$8 each. Contact Sinequanon, 104 East 40th St., New York, NY 10016 for further information. Reader Service number is 465.

Color Printer

Color Printer permits full-color printouts on the Epson MX-80 printer (with Graftrax) using any Apple or Apple-compatible computer. The package, at \$69.95, includes four printer ribbons, an unprotected DOS 3.3 disk and documentation. It's from Enhanced Software Products Inc., PO Box 178, Wantagh, NY 11793. Reader Service number is 467.



Power Pad and Leonardo's Library-integrated learning.



The Half Track disk drive with 160K bytes.

Depid Mochanic 22.60 Transylvania 19.95 16.95 Coardiance II 39.95 Proteito DOS 32.95 22.40 Transylvania 19.95 16.95 Coardiance II 39.95 Proteito DOS 32.95 22.40 Transylvania 19.95 16.95 Coardiance II 39.95 Proteito DOS 32.95 22.40 SIERRA ON-LINE Signature II 39.95 Proteito DOS 335.00 316.00 Coardiance II 39.95 Coardiance II 39.95 Proteito DOS 335.00 316.00 Coardiance II 59.95 Signature II 59.95 Proteito DOS 335.00 316.00 Coardiance II 59.95 Signature II 59.95 Proteito DOS 34.95 22.70 Tra Artiti III 77.95 Signature III 39.95 Proteito DOS 32.95 22.40 Tra Artiti IIIIIIIIIIIIIIIIIIIIIIIIIIIIIIIIII				SOFTWA			Q
Best Convenient Service/Same day shipping on most orders Large Selection of Software/Call or Write for our FREE Catalog! Call Toll Free: (800) 423-5290 In California: (213) 991-9641 Best Call Orgentiation of Software/Call or Write for our FREE Catalog! Status of Software/Call or Write for our FREE Catalog! Status of Software/Call or Write for our FREE Catalog! Best Call Toll Free: (800) 423-5290 In California: (213) 991-9641 Status of Software/Call or Write for our FREE Catalog! Status of Software/Call or Write for our FREE Catalog! Doel of Two manual call of Software of Call or Software						software-A	
Call Toll Free: (800) 423-5290 In California: (213) 991-9641 Besack Image: Comparison of the c						s	mle
BEAGLE Jate Dec BEAGLE Jate Jate Dec	Lar	ge Selection	n of So	ffware/Call or Write for our FREE	Catal	og!	toware
BEAGLE Jate Dec BEAGLE Jate Jate Dec	×	· · ·		المراد متركب المراد المراد المراد	12		•
BEAGLE price price <t< th=""><th>Call Toll Fre</th><th>e: (800</th><th>) 423</th><th>3-5290 In California</th><th>i: (21</th><th>3) 991-9641</th><th></th></t<>	Call Toll Fre	e: (800) 423	3-5290 In California	i: (21	3) 991-9641	
BEAGLE price price <t< th=""><th></th><th>ا ملك ملك ملك ملك ا</th><th></th><th>هی هی می بند می جند این دی چن می می در . اندا</th><th></th><th></th><th></th></t<>		ا ملك ملك ملك ملك ا		هی هی می بند می جند این دی چن می می در . اندا			
Unity Circ 2250 250 <th260< th=""> 250 <th260< th=""> <th26< td=""><td></td><td>Price</td><td>Price</td><td>PENGUIN Price</td><td>Price</td><td></td><td></td></th26<></th260<></th260<>		Price	Price	PENGUIN Price	Price		
Apple Mechanic 2950 25.05 Transpirania 1956 16.98 Council Campelance 99.95 Provide DGS 24.95 25.05 Transpirania 19.95 16.98 Council Campelance 99.95 PDI SYSTEMS 39.00 316.00 25.05 Transpirania 39.95 29.05 BRODERBUND 76.05 25.05 Screen Witer Proteotional 19.95 149.95 Product Campelance 39.95 29.00 316.00 25.05 10.95 149.95 149.95 Product Campelance 39.95 20.00 157.95 10.95 149.95 <td< td=""><td></td><td></td><td></td><td></td><td></td><td></td><td></td></td<>							
2 Double Take 34.95 26.20 BPI SYSTEMS 35.00 316.00 Accounts Recirculation 395.00 316.00 Accounts Recirculation 395.00 316.00 BRODERBUND 596.55 29.50 The Arcade Machine 395.00 316.00 The Arcade Machine 395.00 39.95 The Arcade Machine 39.95 39.95 The Arcade Machine 39.95 39.95 Signer Change 34.95 227.00 Signer Change 34.95 227.00 Signer Change 39.95 33.95 Decision Support 197.05 39.95 Piped Arcade Signer Change 29.00 197.15 The Machine Signer Change 29.95 27.00 The Machine Signer Change 29.00 197.55 Sig	Apple Mechanic		25.05	Transylvania			
BPI SYSTEMS Signa Advantage 3950 316.00 3950 316.00 3950 316.00 3950 316.00 3950 316.00 3950 316.00 3950 316.00 3950 316.00 3950 316.00 3950 316.00 3950 316.00 3950 316.00 3950 316.00 3950 316.00 3950 316.00 3950 316.00 3950 316.00 3950 34.95 39.95 34.95 39.95 </td <td></td> <td></td> <td></td> <td>The Quest 19.95</td> <td>16.95</td> <td></td> <td></td>				The Quest 19.95	16.95		
BPI SYSTEMS Upset 3435 2436 3435 2437 General Ledger 39300 316.00 Cross File 2338 2348 2348 Maccounts Regional 39300 316.00 Cross File 2338 2436 2438 2436 BRODERBUND The Action Machine 5935 50.85 Cross File 7335 67.66 Group Miles of the Desert 3935 The Action Machine 5935 52.46 Learning with L		34.00	20.20	SIERRA ON-LINE			
General Ledge Bit Courts Bark Crystal Bays Bays <t< td=""><td>BPI SYSTEMS</td><td></td><td></td><td>Ulysses</td><td>29.70</td><td>second second a second se</td><td></td></t<>	BPI SYSTEMS			Ulysses	29.70	second second a second se	
Accounts Recentable 39.00 316.00 * Conserver Writer Professional * 29.80 * 43.95 * Additional * 59.85 * Conserver Writer Professional * 29.80 * 43.95 * Conserver * 69.85 * Conserver * C							
BRODERBUND + Utima II 59.95 Kmpth of the Desk 39.95 The Arcade Machine 59.95 Kmpth of the Desk 39.95 Accounting 34.95 29.70 Compared Manager 229.00 171.75 Accounting 34.95 29.70 Compared Manager 229.00 171.75 Accounting 34.95 29.70 Compared Manager 29.95 23.64 Gumball 29.95 23.45 Daraports Manager 29.85 29.75 Accounting 34.95 29.70 Compared Manager 29.85 29.75 Momer Accounting 24.95 25.76 The Arisis 29.95 29.75 Momer Accounting 24.95 25.620 This Table 29.95 39.95 Momer Accounting 250.00 187.95 39.95 39.95 39.95 CONTINENTAL 29.95 Signer Charles 29.95 44.95 39.95 Pictical Mass 29.95 Signer Charles 39.95 39.95 Pictical Mass						RDF: 1985	.95
BRODERBUND Progen 3435 24.05 Geophicure 1990 39.35 Chopitter 34.35 25.75 Markingstr 23.35 24.36 39.35 Chopitter 34.35 25.75 Markingstr 23.35 24.36 39.35 Atterning with seepe 29.35 22.45 SCREENWRITER 39.35 Micropet and the seepe 39.35 33.95 Visitered/Visipot 37.45 32.45 Micropet and the seepe 39.35 33.95 Visitered/Visipot 37.45 32.45 Micropet and the seepe 39.35 33.95 Visitered/Visipot 37.45 32.45 Micropet and the seepe 39.35 33.95 33.95 Visitered/Visipot 33.95 Micropet and the seepe 29.00 187.55		-		★ Ultima II			
The Arcade Machine 99.95 99.95 99.95 229.05 229.						Geopolitique 1990	.95
Ac 34.95 29.75 29.45 Jawbreaker 29.95 22.45 Gumball 29.95 22.45 Jawbreaker 29.95 22.45 Dragon's Keep 29.95 22.45 Spare Change 34.95 28.75 Oucestron 44.95 38.20 Microal Color Support 74.95 56.20 SIRIUS 33.95 28.75 YepA Moduke 14 (sech) 29.95 24.95 CONTINENTAL 250.00 187.50 YepA Moduke 14 (sech) 29.00 187.50 Pre Accounting 199.55 56.20 Sintical Mass 39.95 33.95 CONTINENTAL 29.00 197.50 Pre Moduke 14 (sech) 29.30 197.50 Pre Moduke 14 (sech) 29.35 50 SOFTWARE PUBLISHING 29.70 Master 4.60 * PFS: Report 125.00 93.75 * Master 34 (sech) 49.95 29.70 * Master 34 (sech) 49.95 29.70 * Master 34 (sech) 39.95 29.95							
Back Street Writer 69.95 52.46 Dearning with Leeper 34.95 24.70 Submall 29.95 24.70 SCREENWRITER Bora Change 34.95 25.46 Bora Eet 29.95 24.70 Bora Change 34.95 26.70 Minima with interve 37.95 24.45 Destrom 44.95 38.20 Minima with interve 33.95 25.00 187.50 CONTINENTAL Sinuch 39.95 33.95 Critical Mass 39.95 33.95 CONTINENTAL 250.00 187.50 Sinuch 39.95 33.95 Critical Mass 39.95 33.95 DECISION SUPPORT 187.60 187.50 SorFTWARE PUBLISHING Accounting Plus G/L 69.95 Pisoner 2 29.95 29.95 SorFTWARE PUBLISHING 44.95 33.75 Prisoner 2 29.95 29.95 SorFTWARE PUBLISHING 44.95 33.95 Prisoner 2 29.95 29.95 SorFTWARE PUBLISHING 44.95 33.95 Prest Ropon						Broadsides	.95
United Numer 23-33 23-33 23-33 23-33 23-35 23-75	* Bank Street Writer					SCREENWRITER	1
Spare Change 34.95 29.70 Nums Lightfoot 37.95 28.45 MOME ACCOUNTANT 38.20 Ad.95 38.20 Ad.95 38.20 HOME ACCOUNTANT 74.95 56.20 Sill 250.00 127.50 CONTINENTAL 250.00 187.50 Sill 39.95 33.95 CONTINENTAL 250.00 187.50 Sill Sill 250.00 187.50 CONTINENTAL 250.00 187.50 Sill Sill Sill Sill Accounting Plus G/L 39.95 39.95 DECISION SUPPORT 199.65 Sill Sill Sill Sill Sill Sill Sill Sill Accounting Plus G/L 39.95 Ac				Bop-a-Bet	23.75		
Duestron 44.95 39.24 HOME ACCOUNTANT 39.25 HOME ACCOUNTANT 39.95 T4-95 56.20 SIRIUS 39.95 Type Attack 39.95 CONTINENTAL 39.95 * CPA Modules #1-4 (seech) 250.00 PEC 187.50 DECISION SUPPORT 19.55 The Accountant 129.00 Prismer 2 32.95 Prismer 2 32.95 Prismer 2 32.95 SOFTWARE PUBLISHING 172.00 Prismer 2 32.95 Prismer 2 32.95 SOFTWARE PUBLISHING 172.00 Prismer 2 32.95 Sorg Machine 39.95 Sorg Machine 39.95 Sorg Machine 39.95 Sorg Machine 39.95 Start SAT Word Shile (aech) 49.95 Start SAT Word S			29.70			129.80 91.45	}
HOME ACCOUNTANT 74:95 Apple Cider Spider 33.50 28.45 VISICORP * Visitatio CONTINENTAL * CPA Modules #14 (each) 250.00 187.50 33.95 33.95 33.95 33.95 33.95 33.95 Visitatio 250.00 12 CONTINENTAL * CPA Modules #14 (each) 250.00 187.50 54.95 SiR-TECH Visitatio 39.95 33.95 Accounting Plus G/L 39.950 3 DECISION SUPPORT 199.65 SIR-TECH Witardy Kinght of Diamonds 34.95 29.95 Accounting Plus G/L 39.95 39.95 PISO reg/L 32.95 SOFTWARE PUBLISHING * PFS insph * Sonoper Trops #1, #2 (each) 93.75 * Masterrype 39.95 Algebra 14 (each) 39.95 32.50 93.75 * Masterrype 39.95 Algebra 14 (each) 49.95 127.45 Spin NAKER * Sonoper Trops #1, #2 (each) 33.95 Adde Color I Monitor 39.95 Partine 12 149.95 127.45 Story Machine 39.95 33.95 Adde Color I Monitor 39.90 Stare			38.20				
74:95 56.20 SIRIUS * Visitend/Visipiot. 300.00 2 CONTINENTAL * CPA Modules #14 (each) 250.00 187.50 33.95 33.95 33.95 CONTINENTAL * CPA Modules #14 (each) 250.00 187.50 SIR-TECH Visitend/Visipiot. 309.50 33.95 DECISION SUPPORT The Accountant 129.00 109.65 SIR-TECH Accounting Plus G/L 69.95 The Business Accountant 255.00 191.25 SOFTWARE PUBLISHING 42.45 Incredible Jack 69.95 Prisoner 2 32.95 28.95 SOFTWARE PUBLISHING 84.95 50.00 187.50 Prisoner 2 32.95 29.95 SOFTWARE PUBLISHING 84.95 125.00 93.75 Prest (scaph) 41.65 59.95 29.95 33.95 125.00 93.75 Singen II 29.95 29.95 29.95 33.95 125.00 93.75 Singen II 29.95 29.95 29.95 33.95 125.00 125.00 125.00 Stargen II 29.95 29.95 11.75 50.00							
143:95 56.20 1790 Attack. 39.95 33.95 33.95 1811e 220.00 1 CONTINENTAL * CPA Modules #1-4 (each) 250.00 187.50 39.95 33.95 33.95 33.95 MISCELLANEOUS ACRA Modules #1-4 (each) 99.95 84.95 SIR-TECH Wizardry 49.95 42.45 Incredible Jack 179.00 1 The Accountant 129.00 109.65 SIR-TECH Wizardry 49.95 42.45 Incredible Jack 179.00 1 Fieldowich 199.65 29.05 191.25 SOFTWARE PUBLISHING * Masterype 39.95 <td>~ ~</td> <td>sectore and a configuration on</td> <td></td> <td>CIDILLE</td> <td></td> <td></td> <td></td>	~ ~	sectore and a configuration on		CIDILLE			
CONTINENTAL 39.95 33.95 33.95 33.95 CONTINENTAL 250.00 187.50 99.95 84.95 CONTINENTAL 99.95 84.95 SIR-TECH 39.95 33.95 DECISION SUPPORT 129.00 109.65 1125.00 191.25 The Accountant 129.00 109.65 1125.00 93.75 Signer Text 99.95 Prisoner 2 39.95 29.95 SOFTWARE PUBLISHING Ken Uston's Bicekack 69.95 Prisoner 2 39.95 29.95 SOFTWARE PUBLISHING Ken Uston's Bicekack 69.95 Prisoner 2 39.95 29.95 SOFTWARE PUBLISHING Ken Uston's Bicekack 69.95 Prisoner 2 39.95 29.95 SOFTWARE PUBLISHING Ken Uston's Bicekack 69.95 Prisoner 2 39.95 29.95 SOFTWARE PUBLISHING Ken Uston's Bicekack 199.00 Prisoner 2 39.95 29.95 Sorper Troops #1, #2 (each) 44.95 33.70 Storgen II 29.95 127.45 Sorper Troops #1, #2 (each) 44.95 33.95 NEGOLOM 149.95 <td>74.95</td> <td>56.20</td> <td></td> <td></td> <td>33 95</td> <td></td> <td></td>	74.95	56.20			33 95		
CONTINENTAL Critical Mass 39.95 33.95 MISCELLANEOUS * CPA Modules #1-4 (each) 250.00 187.50 SIR-TECH 369.95 36.95 DECISION SUPPORT 199.95 84.95 SIR-TECH 369.95 Ches 7.0 69.95 Incredible Jack 69.95 The Accountant 250.00 191.25 SOFTWARE PUBLISHING Fresherize 39.95 33.95 Misceterize 69.95 Prisoner 2 32.95 22.95 28.00 * PFS: Report 125.00 93.75 Superinal 84.95 29.70 Algebra 1.4 (each) 39.95 42.45 Super Text 99.00 14.955 33.70 Prisoner 2 32.95 28.00 Sitry Machine 34.95 29.70 14.99.51 14.99.51 14.99.51 33.70 Pactions/Decimats (each) 49.90 41.65 Story Machine 39.95 33.95 Mack Color I Monitor 379.00 32.95 INFOCOM 22.95.00 171.75 STONEWARE 350.00 262.50 Microbulfer (16K) 199.00 12.49.95 12.90 109.65 50.67.74.90	and the second	1.			33.95		
CPA Modules #1-4 (each) 250.00 187.50 SIR-TECH Accounting Plus G/L 395.00 3 DECISION SUPPORT 99.95 84.95 Kinght of Diamonds 34.95 24.45 Incredible Jack 69.95 The Accountant 129.00 109.65 191.25 SOFTWARE PUBLISHING Ken Ustoris Blackjack 69.95 EDU-WARE 191.25 SOFTWARE PUBLISHING * FPS: Report 125.00 93.75 Frisoner 2 32.95 28.95 SOFTWARE PUBLISHING * Sensible Speller 125.00 Frisoner 2 32.95 28.95 Sper Text 199.00 149.95 Algebra 14 (each) 49.95 42.45 Sper Text 199.00 Spart/SAT Word Skills (each) 49.00 41.65 Sper Text 199.00 PS Arrybach 125.00 93.75 Sper Text 199.00 PS Arrybach 49.95 33.70 Sper Text 199.00 PS Arrybach 49.95 125.45 Sper Text 199.00 Prew Wire 2.2 149.95 127	CONTINENTAL			Critical Mass	33.95	MISCELLANEOUS	5
Commentation 33.30 Class Wizardry	* CPA Modules #1-4 (each) .			SIB-TECH		Accounting Plus G/L	
DECISION SUPPORT Knight of Diamonds 34 95 29.97 Introduct and the construction of the construle of the construction of the construction	FCM		84.95				
The Accountant 129.00 109.65 X and the Business Accountant 255.00 191.25 X The Business Accountant 255.00 191.25 SOFTWARE PUBLISHING Maze Craze Const. Set 39.95 Prisoner 2 32.95 28.00 * PFS: Report 125.00 93.75 * Sensible Speller 122.00 Y Hayson 14 (each) 39.95 29.95 29.95 X fraph 125.00 93.75 Y Fractions/Decimals (each) 49.00 41.65 SPINNAKER 39.95 Sore Troops #1, #2 (each) 44.95 33.70 Practions/Decimals (each) 49.00 41.65 * Snooper Troops #1, #2 (each) 44.95 33.70 Stargon II 29.95 25.45 DB MASTER Amdek Color I Monitor 379.00 34.95 Varue 11, II, III (each) 39.95 33.95 Stargon II 34.95 25.45 Starcoss 39.95 33.95 Starcoss 39.95 37.45 Viscals 60 49.95 42.45 DB Master 4.0 262.50 DB Master Utility Pak #1 129.00 109.65 Starcoss 39.95 37.45 DB Master Utilit	DECISION SUPP	PORT		Knight of Diamonds 34.95			
SOF TWARE PUBLISHING Microterminal 84.95 Prisoner 2 32.95 28.00 * PFS: Report 125.00 93.75 Algebra 1 4 (each) 39.95 29.95 * PFS: Graph 125.00 93.75 Algebra 1 4 (each) 39.95 29.95 * PFS: Graph 125.00 93.75 Terrapin Logo 149.95 149.95 149.95 149.95 149.95 PSAT/SAT Word Skills (each) 49.00 * Snooper Troops #1, #2 (each) 44.95 33.70 The Most Amazing Thing 39.95 33.95 * Amdek Color I Monitor 39.90 Orca/M 149.95 127.45 127.45 129.00 171.75 INFOCOM * 2ork I, II, III (each) 39.95 29.95 25.45 129.90 171.75 Suspended 49.95 33.95 Amdek Color I Monitor 39.90 129.90 109.65 Suspended 49.95 37.45 110110 24.95 109.65 109.65 Nicroterminal 49.95 37.45 129.00 109.65 109.65 109.65 Neroterire 2.2 109.65			109.65	★ Legacy of Llylgamyn	29.95	* Mastertype	.95
EDU-WARE **** ************************************			191.25	SOFTWARE PUBLISHING			
Prisoner 2 32.95 28.00 * PFS: Report 125.00 93.75 Terrapin Logo 149.95 <t< td=""><td></td><td></td><td></td><td></td><td>93.75</td><td></td><td></td></t<>					93.75		
* Algebra 1-4 (each) 39.95 29.95 149.95 14.95 49.95 33.70 * Snooper Troops #1, #2 (each) 44.95 33.70 * Zaxxon 39.95 39.95 PSAT/SAT Word Skills (each) 49.90 41.65 Story Machine 34.95 29.70 HARDWARE Mark Witer 2.2 149.95 127.45 DB MASTER 39.95 39.95 29.95 Andek Color I Monitor 379.00 30 Sargon II 29.95 25.45 DB Master 4.0 350.00 262.50 Malgerouth Tablet 124.95 44.95 49.00 44.95 <t< td=""><td></td><td>32.95</td><td>28.00</td><td></td><td></td><td>Super Text</td><td>.00</td></t<>		32.95	28.00			Super Text	.00
Algebra 5 & 6 49.95 42.45 49.95 42.45 Fractions/Decimals (each) 49.00 41.65 SPINNAKER * Snooper Troops #1, #2 (each) 44.95 33.70 HAYDEN 5 tory Machine 34.95 29.70 HARDWARE Orca/M 149.95 127.45 39.95 29.95 30.95 Orca/M 149.95 127.45 DB MASTER 39.95 34.95 Sargon II 29.95 25.45 DE MASTER 149.95 14.95 34.95 Sargon II 29.95 25.45 DE Master 4.0 350.00 262.50 Microbuffer II (16K) 149.90 36 Supended 49.95 42.45 DB Master 4.0 350.00 262.50 Microbuffer II (16K) 199.00 37.45 Supended 49.95 42.45 DB Master Utility Pak #1 129.00 109.65 SOFTCARD Micromodem II 379.00 24 Witness 49.95 42.45 SUpended 49.95 42.45 Supermod 64.95 45.70 K Witness 49.95 42.45 SUpermod 64.95				* PFS: Graph	93.75		
Start/Satt Word Skills (each) 49.00 41.65 Snooper Troops #1, #2 (each) 44.95 33.70 PisAtr/Satt Word Skills (each) 49.00 41.65 Story Machine 34.95 29.70 HARDWARE HAYDEN 149.95 127.45 39.95 33.95 33.95 33.95 33.95 Pie Writer 2.2 149.95 127.45 29.95 25.45 Amdek Color I Monitor 379.00 34 INFOCOM 29.95 25.45 29.95 29.95 29.95 29.95 33.95 29.95 20.95 29.95 29.95 29.95 29.95 <td< td=""><td></td><td></td><td></td><td>SPINNAKER</td><td></td><td></td><td></td></td<>				SPINNAKER			
HAYDEN Story Machine 34.95 29.70 HARDWARE Orca/M 149.95 127.45 39.95 33.95 Pie Writer 2.2 149.95 127.45 29.95 25.45 INFOCOM 29.95 25.45 29.95 25.45 INFOCOM 29.95 29.95 29.95 29.95 Starcross 39.95 33.95 34.95 27.70 Supended 49.95 42.45 DB Master 4.0 350.00 262.50 Supended 49.95 42.45 DB Master 4.0 109.65 Supended 49.95 42.45 DB Master 4.0 109.65 Supended 49.95 42.45 DB Master 4.0 109.65 SUUTHWESTERN * DB Master 4.0 369.95 37.45 Planetfall 49.95 42.45 Supermod 69.95 Multiplan 275.00 206.25 206.25 7.45 Typing Tutor II 24.95 21.20 109.65 55.20 Typing Tutor II 24.95 21.20 109.65 55.20					33.70		
HATDEN Amdek Color I Monitor 379.00 33 Orca/M 149.95 127.45 149.95 127.45 Sargon II 29.95 25.45 229.00 171.75 Amdek Color I Monitor 379.00 33 INFOCOM 29.95 25.45 229.00 171.75 Enhancer II 149.00 12 INFOCOM 29.95 20.95 20.95 25.95 20.95 <td< td=""><td></td><td></td><td></td><td></td><td></td><td>HARDWARE</td><td></td></td<>						HARDWARE	
Dis Writer 2.2 149.95 127.45 Sargon II 29.95 25.45 Dis MASTER 229.00 171.75 INFOCOM 39.95 29.95 * Zork I, II, III (each) 39.95 29.95 Starcross 39.95 39.95 Supended 49.95 42.45 Dis Master 4.0 350.00 262.50 Dis Master 4.10 129.00 109.65 SUSpended 49.95 37.45 Witness 49.95 34.45 SOUTHWESTERN * Merlin 64.95 * Multiplan 275.00 206.25 Typing Tutor II 24.95 21.20 Wunch-a-Bug 49.95 42.45 Unter Machine 64.95 55.20 Videoterm 279.00 279.00				The Most Amazing Thing	33.95	Amdek Color I Monitor	.00 30
Sargon II 29.95 25.45 INFOCOM 29.95 25.45 × Zork I, II, III (each) 39.95 29.95 Starcoss 39.95 33.95 Starcoss 39.95 33.95 Suspended 49.95 42.45 Witness 49.95 42.45 Planetfall 49.95 42.45 SUSPENDEd DB Master Utility Pak #1 129.00 DB Master Utility Pak #2 129.00 109.65 SOUTHWESTERN SOUTHWESTERN * Multiplan 275.00 206.25 Typing Tutor II 24.95 21.20 Wunch-a-Bug 49.95 42.45				DB MASTER		Enhancer II	.00 1:
INFOCOM Koalapad Touch Tablet 124.95 11 * Zork I, II, III (each) 39.95 29.95 STONEWARE * Kraft Joystick 64.95 Deadline 49.95 42.45 DB Master 4.0 350.00 262.50 Microbuffer II (16k) 199.00 14 Suspended 49.95 37.45 DB Master Utility Pak #1 129.00 109.65 Microbuffer II (16k) 99.95 345.00 22 Planetfall 49.95 42.45 DB Master Utility Pak #2 129.00 109.65 SOFTCARD SOFTCARD 345.00 22 MICROSOFT * Merlin 64.95 48.70 * TG Joystick 64.95 5 * Multiplan 275.00 206.25 Routine Machine 64.95 97.45 Ultraterm 379.00 32 Typing Tutor II 24.95 21.20 Munch-a-Bug 49.95 42.45 Videoterm 279.00 279.00 279.00 279.00 279.00 279.00 279.00 279.00 279.00 279.00 279.00 279.00 279.00 279.00 279.00 279.00 279.00 279.00							
* Zork I, II, III (each) 39.95 29.95 STONEWARE LPS II (Light Pen) 349.00 22 Deadline 49.95 42.45 bB Master 4.0 350.00 262.50 Microbuffer II (16k) 199.00 13 Starcross 39.95 33.95 37.90 20 379.00 262.50 Microbuffer II (16k) 199.00 13 Suspended 49.95 42.45 DB Master 4.0 379.00 262.50 Microbuffer II (16k) 199.00 13 # Witness 49.95 42.45 DB Master Utility Pak #2 129.00 109.65 SOFTCARD SOFTCARD 345.00 27 Planetfall 49.95 42.45 SOUTHWESTERN Supermod 69.95 System Saver 89.95 57.45 Supermod 64.95 57.45 Ultraterm 379.00 30 37.45 Supermod 64.95 55.20 Videoterm 279.00 279.00 279.00 279.00 279.00 279.00 279.00 279.00 279.00 279.00 279.00 279.00 279.00 279.00 279.00 279.00 279.00 279.00				229.00 171.75			
Deadline 49.95 42.45 Dispended 199.00 11 Starcross 39.95 33.95 39.95 33.95 109.05 109.65 109.65 109.65 109.65 109.65 109.65 109.65 SOFTCARD 345.00 22 Planetfall 49.95 42.45 SOUTHWESTERN 345.00 26 Softward 69.95 345.00 26 Supended 69.95 345.00 26 Softward 69.95 345.00 26 Supended 69.95 Softward 69.95 System Saver 89.95 Software and saver <td< td=""><td></td><td></td><td></td><td></td><td></td><td></td><td></td></td<>							
Starcross 39.95 33.95 * DB Master 4.0 350.00 262.50 Micromodem II 379.00 22 Suspended 49.95 42.45 DB Master Utility Pak #1 129.00 109.65 RAMCARD (16K) 99.95 24 Planetfall 49.95 42.45 DB Master Utility Pak #2 129.00 109.65 SOFTCARD 345.00 345.00 69.95 MICROSOFT * Merlin 64.95 48.70 * TG Joystick 64.95 55.20 Ultraterm 379.00 3 typing Tutor II 24.95 21.20 Munch-a-Bug 49.95 42.45 Videoterm 279.00 2							
Suspended 49.95 42.45 DB Master Utility Pak #2 129.00 109.65 HAMCARD (16K) 99.95 109.65 Planetfall 49.95 42.45 SOUTHWESTERN Supermod 69.95 345.00 2 MICROSOFT * Merlin 64.95 45.70 Supermod 64.95 45.70 * Multiplan 275.00 206.25 Routine Machine 64.95 97.45 Ultraterm 379.00 37.45 Typing Tutor II 24.95 21.20 Munch-a-Bug 49.95 42.45 42.45							
* Witness 49.95 37.45 SOFTCARD 345.00 2 Planetfall 49.95 42.45 SOUTHWESTERN Supermod 69.95 MICROSOFT * Merlin 64.95 47.75 YTG Joystick 64.95 * Multiplan 275.00 206.25 Ytoing Tutor II 24.95 21.20 Yunch-a-Bug 49.95 42.45 Videoterm 379.00 32	Suspended	49.95				RAMCARD (16K)	.95
MICROSOFT Southwestern System Saver 89.95 * Merlin 64.95 48.70 * TG Joystick 64.95 * Multiplan 275.00 206.25 Routine Machine 64.95 55.20 Videoterm 379.00 30 Typing Tutor II 24.95 21.20 Munch-a-Bug 49.95 42.45 279.00 27	er befannensense serenen som sproverer			· · · · · · · · · · · · · · · · · · ·			
Multiplan 275.00 206.25 * Ascii Express Professional 129.95 97.45 Ultraterm 379.00 30 Typing Tutor II 24.95 21.20 Munch-a-Bug 49.95 42.45 Videoterm 279.00 2						System Saver	.95
★ Multiplan 275.00 206.25 Routine Machine 64.95 55.20 V/deoterm 279.00 27 Typing Tutor II 24.95 21.20 Munch-a-Bug 49.95 42.45 V/deoterm 279.00 27							
Typing lutor II				Routine Machine			
SDS Combo							
				SDS Combo 119.95	101.95		а. По 1997 година По 1997 година

★ Sale prices are through December only! Prices subject to change without notice.

~~~~~

Agoura, CA 91301



# Cisition Contraction

-New Products -

Diskaddy storage case.

#### Diskaddy

Diskaddy is a portable storage system to protect and transport 5<sup>1</sup>/<sub>4</sub>- and 8inch disks. Prices range from \$7.99 to \$21.99 from MB International Inc., 701 B St., Suite 1300, San Diego, CA 92101. Reader Service number is 466.




Half Track Joystick.

Half Track Joystick The Half Track joystick

features complete compatibility with Apple computers, plus a metal enclosure, dual left and right pushbuttons and self-centering with adjustable height. The joystick is available from Wholesale Technology Inc., 1530 South Sinclair, Anaheim, CA 92806 for \$69.95. Reader Service number is 472.

#### Decorator Computer Covers

Monogrammed or decorated computer covers are available for office environments as well as for home or special interest groups. Prices range from \$13.95 to



Decorated computer covers.

# PLAY **STRIP BLACKJACK** WITH 'CHYRL'

The Program Supplies "Chyrl" in Hi-Res Color with Sound A Little Naughty Watch "Chyrl" Take It OFF...All Off!!

LIMITED

Buy Strip Blackjack at the regular price and recieve a \$24.95 picture disk FREE. This program, with picture disk, gives you 7 beautiful players— 2 male and 5 female.

Previous customers update-send program disk plus \$10.00.

NOT FOR CHILDREN

SANSOFT PLUS

P.O. Box 590228

Houston, Texas 77259-0228

2 DISKS \$29.95

SEX-O-GRAPHIC BASED ON THE THEORY OF BIORHYTHMS Theory of Biorhythms states that there are three cycles in everyone's life that start when they are born. The Physical, Emotional, and the Intellectual. This program is used to find your location on life's biorhythm scale for all three of these cycles. In addition, your SEX-O-GRAPHIC is also computed as part of your biorhythm cycle. It's all done in Hi-Res COLOR with sound. A complete monthly chart is provided. At any time, you have the option of printing the Hi-Res display on an MX80\* Printer with Graphics. Now you can know SEX-O-GRAPHIC every day. This vour

could give you that extra confidence to win new friends, improve business relations or influence that loved one. START EVERY DAY WITH \* YOUR SEX-O-GRAPHID \*

Disk Price \$19.95 MX80 is a trademark of EPSON

#### COMPRESS/EXPAND A MUST FOR ANY SERIOUS PROGRAMMER

Most Apple\* picture files take up to 34 disk sectors of storage. This limits the number of pictures that can be saved on one disk. The SANSOFT PLUS COMPRESS/ EXPAND system allows you to process any standard picture file and compress it into a much smaller file that requires less disk space. Some pictures can be compressed by as much as 90% requiring only a few sectors depending on picture complexity. Since less sectors are used. Pictures load faster requiring less disk time. A small routine requiring less than 256 words can be loaded into anyone of several locations and be called from your programs allowing amazing results as your high quality pictures appear in less time with NO loss of quali-This program comes on an unprotected disk that can be copied and backed up.

NO PROGRAMMER SHOUD BE WITHOUT THIS ONE Price \$20.00

#### LUCKY SLOT A COLORFUL FUN SLOT MACHINE

This one is better than a trip to Las Vegas It turns your computer into a SLOT MACHINE that allows you to decide how much you want to bet and you can even buy odds. With each try at buying odds. there is always the chance that the magic arrow will step all the way to the first slot window and that window will be a WILD CARD that will match almost anything. And, of course, there is that magical SUPER CARD that sometimes appears and you are an automatic winner. There's more sound and action and excitement than ever when you play LUCKY SLOT. So get ready to place your bet on the wildest, funnest SUPER SLOT MACHINE of all time-LUCKY SLOT. High winning players names saved on disk to challenge future players. + MAKES A NICE GIFT+

Disk Price \$24.95 SALE PRICE \$14.95

#### UPPER AND LOWER CASE KIT FOR APPLE II +

WITH PURCHASE

STRIP

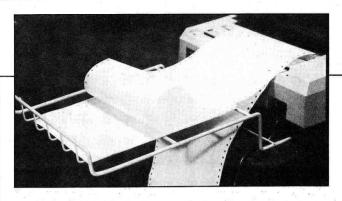
BLACKJACK

DISPLAY FULL UPPER AND lower CASE With this kit and the simple instructions, your Apple II+ can be made to display full upper and lower case. Works great with some of the most popular text editing programs. The kit has easy, friendly instructions. Kits include Eprom with full charter set, and instructions. KIT PRICE \$19.95



We welcome Telephone orders (713) 482-6898 ELECTRONIC ORDER TAKER 24 hours a day. 365 days a year. C.O.D. OR USE YOUR VISA OR MASTER CARD OR ORDER BY MAIL WITH CHECK, OR MONEY ORDER. WHEN USING YOUR CHARGE CARDS BY PHONE OR MAIL PLEASE GIVE CARD NUMBER AND EXP. DATE. —FREE GIFT SHIPPED WITH EACH ORDER— ALL ORDERS PROCESSED WITHIN 24 HOURS. ADD \$2.00 FIRST CLASS U.S. POSTAGE AND

ANDERS PROCESSED WITHIN 24 HOURS. ADD \$2.00 FIRST CLASS U.S. POSTAGE A HANDLING. ALL PROGRAMS RUN ON APPLE II, II+, IIE\*, or FRANKLIN\*\* \*APPLE IS A TRADEMARK OF APPLE COMPUTER CO., \*\*FRANKLIN IS A TRADEMARK FOR FRANKLIN COMPUTER CORP.



SEE computer basket.

\$35. Order covers from Decotec, PO Box 24449, Dayton, OH 45424. Reader Service number is 473.

#### **Printout Basket**

This printout basket, made of steel rod finished with a beige epoxy finish, is used with printers placed on any table or desk and can accommodate bottomfed as well as rear-fed printers. Prices are \$22.50 (12-inch) and \$24.50 (18inch) plus \$3 S/H from SEE Inc., PO Box 40215, Indianapolis, IN 46240. Reader Service number is 474.

#### **Computer Insurance**

Personal computer owners can buy policies to insure their hardware and software against a broad



Self-centering Magstik joystick.

range of risks. The premium for a typical \$3000 system ranges from \$16.50 to \$42 a year. Contact Safeco Corporation, Safeco Plaza, Seattle, WA 98185 for more information. Reader Service number is 471.

#### Magstik

The Magstik joystick,

used with all Apple computers, features magnetic self-centering and dual sideby-side push-button switches. A free Apple IIe game socket adaptor is available with the \$64.95 retail price. Designed and manufactured by Tech Designs 3638 Inc., Grosvenor Drive, Ellicott City, MD 21043. Reader Service number is 475.

#### **DiscMaster II Board**

Data-Cue's DiscMaster II board allows you to connect two 8-inch or 3<sup>1</sup>/<sub>2</sub>-inch double-density disk drives to your Apple II or Applecompatible computer for \$285. Data-Cue may be

| Circle 398 on Reader Service card.                                                                                                                                                                                                                                                                                  | Circle 181 on Reader Service card.                                                                                                                                                                |
|---------------------------------------------------------------------------------------------------------------------------------------------------------------------------------------------------------------------------------------------------------------------------------------------------------------------|---------------------------------------------------------------------------------------------------------------------------------------------------------------------------------------------------|
| ********* REPAIR YOUR OWN APPLE *********                                                                                                                                                                                                                                                                           | Special offer for                                                                                                                                                                                 |
| SPARE PARTS FOR THE APPLE II AND II+\$104.95<br>Now that the APPLE II is no longer in production, the need for<br>service support, diagnostic routines and spare parts is<br>increasing rapidly. The proficient Apple user is one who<br>strives towards independence, first in software and,                       | inCider readers!                                                                                                                                                                                  |
| eventually , the hardware as well. The spare parts Kit is<br>designed to aid in this progression. Included in the Kit are:                                                                                                                                                                                          | subscription                                                                                                                                                                                      |
| <ul> <li>INTEGRATED CIRCUITS- One of each IC on motherboard.</li> <li>IC's - function and location on the APPLE motherboard.</li> <li>IC's - functional description and specifications.</li> </ul>                                                                                                                  | rate!                                                                                                                                                                                             |
| o APPLE Schematics – enlarged so that they are readable.<br>o Diagnostic Routines, RAM, ROM, and standard I/O Boards.<br>o Disk Speed Test.                                                                                                                                                                         | MICRO·TIMES                                                                                                                                                                                       |
| o Miscellaneous Information for System Trouble shooting.                                                                                                                                                                                                                                                            | The only nationwide newspaper just                                                                                                                                                                |
| SCIENCE AND ENGINEERING PROGRAMS\$54.95<br>Forty seven programs of immediate interest to scientists and<br>engineers, written in Applesoft BASIC and documented in the                                                                                                                                              | for Apple Computer users.                                                                                                                                                                         |
| Osborne/McGraw Hill book, are now available on disk. All<br>programs have been edited and debugged by an engineer<br>experienced in signal processing and structural analysis so<br>you can be assured of their workability.                                                                                        | News on latest hardware and software developments<br>Reviews Regular columns User group reports Programs<br>Affordable classified ads for buying and selling<br>used Apple equipment and software |
| ORDER NOWSATISFACTION GUARANTEED                                                                                                                                                                                                                                                                                    | Information for the novice as well as the experienced user                                                                                                                                        |
| Write or call. Toll free lines are for ORDERS ONLY! We accept<br>VISA/MASTERCARD and COD orders by phone. If you order by mail,<br>allow 2 weeks for personal checks to clear. Shipping and COD<br>charges are extra and Virginia residents add 4% tax. We do not<br>charge your credit card until the day we ship. | Yes, please send me 12 big monthly issues at the special<br>rate of only \$10.00! Enclosed is my check or money order.                                                                            |
| CALL TOLL FREE1-800-368-6502<br>IN VIRGINIA CALL (304) 595-0866                                                                                                                                                                                                                                                     | Name                                                                                                                                                                                              |
| HOLMES ENTERPRISES, INC.                                                                                                                                                                                                                                                                                            | Address                                                                                                                                                                                           |
| 12361-C Warwick Boulevard,<br>Newport News, Va. 23606                                                                                                                                                                                                                                                               | City, State, Zip                                                                                                                                                                                  |
| Apple II and Applesoft are trademarks of Apple Computer, Inc.                                                                                                                                                                                                                                                       | Send to: MICRO TIMES, P.O. Box 87-I, Moline, IL 61265                                                                                                                                             |



# to Paper at the Touch of a Button The new Apple \* compatible printer interface card from Texprint literally unleashes your system's power for fast, easy printouts of any screen, at *any* time, with *any* program — in color and black & white.

Push the red button that comes with PRINT-IT!" – Your program pauses instant-ly; touch RETURN and whatever is on your screen text, graphics or both, is printed in color or black & white. Whether your Apple II. II + //e.or."Jook-

color or black & white. Whether your Apple II, II+, //e or "look-alike" is for business or pleasure, you'll want the ability to pause and take snap-want the ability to pause and take snap-shots of your screen displays and then shots of your screen displays and then continue from exactly where you paused, all at the touch of a button – games, all at the touch of a button – games, business data, menus, educational instruc-tions, graphics – even CP/M\*\*, PRINT-IT! will print your screen at any time no matter what program you're running, as well as whe print your screen at any time no mail what program you're running, as well as perform every function you expect of an intelligent printer card.

PRINT-IT! supports:
 Graphics – Low, high and double high

- resolution Text 40 column as well as Apple //e and Videx\*\*\* 80 column cards Printers All of the most popular printers, including color, are easily selected with a din switch
- selected with a dip switch


At your local computer store PRINT-IT! retails for \$299. Now, for a limited time, you can purchase PRINT-IT! direct from the factory for just \$179. For those whose budget can't accom-modate the push button pause/print

For mose whose budget can't accom-modate the push button pause/print feature, Texprint's Model 2 (with most PRINT-IT! functions) is your best choice at a special introduction price of \$99 (Retail \$174)

PRINT-ITI is backed with a 30 day unconditional guarantee. Qualified educa tional and dealer discounts available.

\*Apple Computer \*Digital Research \* Videx, Inc.

Dept. I-12 8 Blanchard Road TEXPRINT Burlington, MA 01803 Tel. (617) 273-3384 Call Toll Free 1-800-255-1510 Add \$4 shipping and handling. Mass res add 5%



Soundchaser MX-5 music keyboard.

contacted for information at 5696 HWY 431 South, Brownsboro, AL 35741. Reader Service number is 468.

#### A/D Converter Card

Columbus Instruments' latest development is a 12-bit Analog to Digital Converter Card that plugs directly into Apple computers. Simple Basic statements address the A/D converter through on-board ROM routines. Suggested price is \$599. Contact Columbus Instruments International Corp., 950 N. Hague Ave., Columbus, OH 43204 for more information. Reader Service number is 469.

#### Soundchaser MX-5

is a five octave, professional music keyboard with a single-board synthesizer that uses state of the art circuitry. Price is \$1190. For more information, contact Passport Designs Inc., 116 N. Cabrillo Hwy., Half Moon Bay, CA 94019. Reader Service number is 470.

#### **OUIK-TIK**

Harvard Investment Services offers QWIK-TIK, a commodity trading/analyzing system that uses the Apple II Plus or IIe for I/O handling. QUIK-TIK inprice information puts from all exchanges via satellite using a fast 68000 The Soundchaser MX-5 processor. The basic system

# WHAT REALLY IS INSIDE **INSIDE YOUR** COMPUTER **COMPUTER?**

Find out in INSIDE YOUR COMPUTER from Wayne Green Books. I.R. Sinclair takes the cover off your computer and shows you what's inside and what it does. Novices will find information on:

- Microprocessors
- Interpreters
- Input/output Machine language
- Registers
- Logic operations

A look at programming ties it all together-how hardware and software make a microcomputer work. The information applies to any microcomputer system. A glossary of computer terms and an appendix on binary, decimal, and hexadecimal conversion make the book all the more valuable.

\$12.97, softcover, 109 pp., 51/2 × 81/2.

ISBN #0-88006-058-1

Call TOLL FREE 1-800-258-5473 for credit card orders. Or mail your order with payment or complete credit card information. Include \$1.50 for shipping and handling. Photocopy of coupon is acceptable for ordering Send to: Wayne Green Inc. Attn: Book Sales Peterborough. NH 03458 Dealer Inquiries Invited

Name


#### Yes, I want to know what's inside my computer!

I.R. SINCLAIR

Send me \_\_\_\_\_ copies of INSIDE YOUR COMPUTER. (BK7390) Enclosed is \$12.97 per copy plus \$1.50 shipping and handling. □ MASTERCARD bank #\_\_\_ \_ □VISA □AMEX Expires Card #\_ Signature

| State and Zip    |                          |
|------------------|--------------------------|
| Attn. Book Sales | Peterborough. N.H. 03458 |
| ess is given.    | 33DB5I                   |
|                  | Attn. Book Sales         |

#### New Products -



plus \$280 per month. Con- 81/2 by 11 inch plastic reftact Harvard Investment erence sheet that has useful Services Inc., PO Box 319, Harvard, MA 01451 for along with functions, adfurther information. Reader Service number is 464.

**Algorithm Micro Chart** 

Circle 105 on Reader Service card.

has a \$1000 start-up fee Micro Chart is a two-sided, algorithms written in Basic vantages, speed and method. Charts are \$5.95 each plus \$1 postage. Order them directly from Micro Logic Corp., PO Box 174, The Basic Algorithms Hackensack, NJ 07602.

#### Word Processing Instruction

Talk-U-Thru's WordStar for the Apple, an audio and disk tutoring package, is available for \$49.95 from Talk-U-Thru Tutorial Systems, 6519 Fountain Ave., Los Angeles, CA 90028. AppleWriter II/IIe and

Screenwriter II/IIe tutorials are also available on tape and disk. Reader Service\_number is 481.

#### Pro 100 Detachable Keyboard

Compatible with existing Apple peripherals, the Pro 100 is an intelligent, detachable keyboard with 100 keys supporting existing Apple functions plus separate number pad, auto-repeat, relocated reset key, upper/lowercase capability and more. Retail price is \$295. For further information, contact Amkey, Pro 100 Dept., 220 Ballardvale St., Wilmington, MA 01887. Reader Service number is 482.

Circle 162 on Reader Service card 00000 For 2 to 20 players HIII PhotoCaster...a new feature packed system to take, process, store, print, send and receive color and blackand-white photos with your Apple II computer. PC-100 (disk software, I/O board, manual, For Apple IIt, Ile demo tape) .....\$499.95 48k WITH DISK DRIVE PC-101 (above plus Panasonic TV camera, \$25.00 RGB filter accessory) .....\$749.95 Write or call for details Visa and Mastercard orders accepted. Shipping charges and applicable California sales tax will be added. Apple II TM Apple Computer, Inc. PhotoCaster TM COMMSOFT. Inc. COMMDSOFT P.O. Box 2132 2452 Embarcadero Way Athens, Texas 75751 (415) 493-2184 Palo Alto,CA 94303

e Moun A fun and exciting Bible educational game! Welcome to Bible Mountain! Simply climb to the top and you're on your way to paradise... You must be careful, however, as you make your way toward the heavens, it will sometimes rain, and the pathway will become slippery, and you could easily backslide... Hi-Res araphics with sound 60 question/answer set included gives correct answers and scriptural reference when a question is missed easily create, add, and edit your own question/answer sets

#### **EM** SOFTWARE Disks are not locked APPLE is a realistered trademark of Apple Computer, Inc (214) 675-8479

December 1983 Cider 255

## PUT YOUR APPLE TO WORK WITH WORK FORCE II

A collection of 6 ultra-friendly programs.

- 1. THE BALANCING ACT once a month checkbook balancing.
- 2. THE CALCULATOR 4 function printing calculator with memory & %.
- THE LOAN ANALYZER loan and mortgage amortization.
- THE SAVING ANALYZER analyzes future value of savings, investments, & rates.
- 5. THE WAGE ANALYZER examines your income and pay raises.
- 6. THE LINE WRITER a line-at-a-time correctable typewriter. ALL SIX ONLY \$29.95

Manual Included Our Software is Copyable & Affordable, Insist On It! Requires a Apple IIe, II +, or II with 48k, & DOS 3.3 Apple, Apple II, II +, and IIe are trademarks of Apple Computer, Inc.

Please send me \_\_\_\_\_ copies of WORK FORCE II at \$29.95 each.

Name

Phone


Address\_

622

City/State/Zip

Mail To:

Core Concepts P.O. Box 24157 Tempe, AZ 85282 (602) 968-3756



#### New Products-



Data Library cartridge tape system.

#### ADIC Data Library

The ADIC Data Library is a 67-megabyte cartridge tape system suited for disk backup and multiuser network systems for the Apple computer family. It features error detection/correction as well as transfer speed up to 4 megabytes per second. The price ranges from \$2900 to \$4900 for the interface, cables, documentation and software. For further information contact ADIC, 723 9th Ave., Building A, Kirkland, WA 98033. Reader Service number is 479.

**Gender Changers** 

Two devices solve the

problem of joining data cables whose genders conflict. Model 101 EIA RS-232 connects two male cables. And Model 102 EIA RS-232 connects two female cables. Unit price for both models is \$29. Address inquiries to Electro Standards Laboratory Inc., PO Box 9144, Providence, RI 02940. Reader Service number is 478.

#### SuperCalc Instruction

How to Use SuperCalc is available in four audio cassette lessons for \$75 from FlipTrack Learning Systems, 999 Main, Suite 200, Glen Ellyn, IL 60137. Reader Service number is 480.



"How to Use SuperCalc" cassette lessons.

Circle 229 on Reader Service card.

#### STATEMENT OF OWNERSHIP MANAGEMENT AND CIRCULATION

1. Title of publication, inCider. 2. Date of filing, Oct. 1, 1983. 3. Frequency of issue, monthly. 4. A. No. of issues published annually, 12. B. Annual subscription price, \$25.00. 4. Complete mailing address of known office of publication, 80 Pine Street, Peter-borough, Hillsborough County, NH 03458. 5. Com-plete mailing address of the headquarters or general business offices of the publishers, 80 Pine Street, Peterborough, Hillsborough County, NH 03458. 6. Full names and complete mailing addresses of publisher, editor and managing editor, Publisher and Editor, Wayne Green, 80 Pine Street, Peterborough, NH 03458. Managing Editor, Linda Stephenson, PO Box 147, Dublin, NH 03444. 7. Owner, International Data Group, PO Box 1450, 5 Speen St., Framingham, MA 01701, Patrick J. McGovern, PO Box 1450, 5 Speen St., Framingham, MA 01701. 8. Known bondholders, mortgages, and other security holders own ing or holding 1 percent or more of total amount of bonds, mortgages or other securities, NONE. 9. For completion by nonprofit organizations authorized to mail special rates (Section 411.3, PSM). The purpose function and nonprofit status of this organization and the exempt status for Federal income tax pur-poses, not applicable. 10. Extent and nature of cir-culation. (X) Average no. copies each issue during preceding 12 months. (Y) Actual no. copies of single issue published nearest to filing date. A. Total no. of copies printed (X) 93, 650(Y) 117, 035 B. Paid circulation 1. Sales through dealers and carriers, street ven-dors and counter sales (X) 43,092 (Y) 59,505 2. Mail subscription (X) 33,149 (Y) 43,081 C. Total paid circulation (X) 76,241 (Y) 102,586 D. Free distribution by mail, carrier or other means, samples, complimen-Mail, carrier of other means, samples, complemen-tary, and other free copies (X) 386 (Y) 571 E. Total distribution (X) 76,627 (Y) 103,157 F. Copies not distributed 1. Office use, left over, unaccounted, spoiled after printing (X) 9,573 (Y) 13,878 2. Return from news agents (X) 7,450 (Y) 0 G. Total (X) 93,650 (Y) 117,025 117.035

features on 5 . . up to 5 keyboard features with the 1 J.VIJ 80 20 Auto Repeat: Invaluable. Repeats any keypress, including control characters for 1120.011 scrolling, rubout, etc. Adjustable delay to MEDING match your typing touch. ON/OFF control. 01 150.10 High Speed Cursor: Makes Apple's REPT key a speed control to double the repeat rate of any keypress. Zip through text or across a VisiCalc spreadsheet to get there TO ORDER: Ask your local dealer fast. A must for 80 column displays. or order direct.

New option for the REPEATERRRR: SHIFT-key Modification: SHIFT as you should. Get the "standardized" connection [SHIFT-key to Game I/O] while leaving the no. & exp. date]. 30 day trial — full re-Game I/O open with our plug-in connector. fund if not satisfied. One year warranty. Supported by most popular word proces-sors (Apple Writer II, Word Handler, Screen Writer II, etc.) and many other programs. Works only with certain software and/or most 80 column boards.

Easy installation. Open top and plug onto 25-pin connector between keyboard and encoder board (fits Rev .7 or later).

REPEATERRRR without SHIFT-key modification \$2495 **REPEATERRRR**+ with SHIFT-key modification \$3495

Add \$2 per order shipping/handling

(\$5 foreign). Ohio orders add 6.5% sales tax. Check, MasterCard VISA (incl. card



HIGHORDER MICROELECTRONICS CORP. 17 RIVER ST. CHAGRIN FALLS OHIO 44022 PHONE 216-247-3110

Trademarks: Apple/Apple Computer, Inc., Screen Writer II/Sierra On-Line, Inc., Word Handler/Silicon Valley Systems Inc., VisiCalc/VisiCorp.

Circle 343 on Reader Service card

# micro K K( )( )

## The computer age cookbook and recipe management system

Recipe management system

Complete with great recipes

What's for dinner decision maker

Complete reference source

Shopping list and recipe printer

Easy to use and ultra fast

Adjusts recipes to number of servings

Enter, modify or remove recipes using pre-formatted screens. Create your own cookbook diskettes. Data base analysis, reorganization & rebuild utility included.

Tasty and unusual recipes based on common ingredients. Soups & Salad, Appetizer and Dessert recipe options available. Select recipes by name, ingredient or classification.

Select recipes by multiple classifications and/or ingredients. Just point at what you want and hit a key.

Calorie and nutrition guide. Food buying, cooking and storage techniques.

Measurements, substitutions + equivalents.

Glossaries of cooking + food preparation terms.

Shopping list feature combines like ingredients and cross references to recipe.

Print any recipe, index or screen image.


On-line instructions plus a 28-page User Guide. Designed to be used easily by a non-computer person.

Another home information management product is Micro Barmate, the computer age Bar Guide.

Versions available for APPLE II + , APPLE IIe (80 col) and IBM PC 64K, PC DOS). The cost \$40. Advanced Functions Package for IBM PC (128K, PC DOS or MS DOS) and APPLE II + , IIe (64K, 80 col). The cost \$70. Soups & Salad, Appetizer or Dessert options, \$12 each. Check with your favorite dealer first. MC/VISA phone or mail orders. Checks accepted. Please specify computer and add \$2 handling.

#### VIRTUAL COMBINATICS P.O. BOX 755, ROCKPORT, MA 01966 (617) 546-6553

APPLE and IBM are registered trademarks of APPLE COMPUTER, INC & IBM CORP, respectively.



# Daisy wheel quality without daisy wheel expense.

You need the quality print that a daisy wheel printer provides but the thought of buying one makes your wallet wilt. *The Selectric*<sup>TM</sup> *Interface*, a step-by-step guide to interfacing an IBM Selectric I/O Writer to your microcomputer, will give you that quality at a fraction of the price. George Young, co-author of *Microcomputing* magazine's popular "Kilobaud Klassroom" series, offers a low-cost alternative to buying a daisy wheel printer.

- The Selectric™ Interface includes:
  - •step-by-step instructions
  - ●tips on purchasing a used Selectric™
  - ●information on various Selectric<sup>™</sup> models, including the 2740, 2980, and Dura 1041
  - •driver software for Z80, 8080, and 6502 chips
  - Christer software for 200, 0000, and
  - tips on interfacing techniques

With *The Selectric Interface* and some background in electronics, you can have a high-quality, low-cost, letter-quality printer. Petals not included.


Credit card orders call TOLL-FREE 1-800-258-5473. Or mail your order with payment plus \$1.50 shipping and handling to: Wayne Green Inc. Attn: Retail Book Sales, Peterborough, NH 03458.

128 pages

| Dealer   | inquiries in | nvited. |
|----------|--------------|---------|
| ISBN 0-8 | 8006-051-4   | antime. |

| 12   | 5.4. |   | 190 |     |  |
|------|------|---|-----|-----|--|
| COL. | ¢.   | - | -   | 0   |  |
| 1    |      |   | 1   | 4   |  |
| 100  | v    |   |     | • / |  |

| copy plus \$1.50 fc    | or snipping a    |                   | 3        |               | 1      |
|------------------------|------------------|-------------------|----------|---------------|--------|
| ⊐MASTER                |                  | □VISA             | . 1      |               |        |
| Card #                 |                  |                   | _ Expire |               |        |
| Signature              | ·                |                   |          |               |        |
| Name                   |                  |                   |          |               |        |
| Address                |                  |                   |          | •             |        |
| City                   |                  |                   |          |               |        |
| State and Zip_         |                  |                   |          |               |        |
| All orders shipped UPS | if complete stre | et address is giv | ven.     | 17 2000<br>18 | 33DB5S |




RS-232 Analyzer.

#### Abacus Computer

Abacus portable The computer, a 64K desktop model with detachable upper- and lowercase keyboard and a 9-inch amber monitor, is compatible with Apple, CP/M and IBM software and peripherals. It comes with \$700 worth of software featuring CompuCalc (spreadsheet), CompuWord (word processing), CompuBase (database), Backgammon. Blackjack and four space/ action games. Suggested list price is \$1645 for the single disk drive model and \$1995 for the twin drive model. Contact Compu-Source Inc., 3112 Hennepin Ave. S., Minneapolis, MN 55408. Reader Service number is 476.

#### **RS-232** Analyzer

Personal Computer Products has released the RS-232 Analyzer that permits the easy diagnosis, monitoring and connection of any device or computer by monitoring nine RS-232 signals and displaying their status with bicolor LEDs. The complete package is available from Personal Computer Products, 1400 Coleman Ave., Suite C-18, Santa Clara, CA 95050 for \$149.95. Reader Service number is 477.



Abacus portable computer by CompuSource.

# The Stock Portfolio System gets you out of the office and onto the golf course.


The Stock Portfolio System means more leisure time, less worry time.

Use the STOCK PORTFOLIO SYSTEM and your IBM PC or Apple II or III to track stocks, bonds, CD's, options, cash accounts and your other investments.

Also, tap into the Dow Jones News Retrieval service (optional).

The STOCK PORTFOLIO SYSTEM generates complete recordkeeping reports. Such as Current Portfolio Status, Profit and Loss Statements, Individual Security Status, Dividend Income, Interest Income/Expense reports. And more. Use it to store quotes for historical recall. Or calculate your return on investment before and after tax.

The STOCK PORTFOLIO SYSTEM provides advance notice of stocks going long term, dividends coming due, options expiring. Computer or investment expertise is not necessary. A complete monitoring system at your fingertips. See your dealer. Or send a check for \$185 + \$2 shipping (California residents add \$11.10).



SMITH MICRO SOFTWARE PO Box 604, Sunset Beach, Ca. 90742 (213) 592-1032

IBM PC is a Trademark of International Business Machines Apple Trademark of Apple Computers Inc. Dow Jones News Retrieval is a registered Trademark of Dow Jones & Co., Inc.

## THE SECRETS OF PERFECT MEMORY: ONE AND ONE HALF EARTH DOLLARS

Sec. 1

#### AT LAST: THE WHOLE TRUTH ABOUT FLOPPIES. Amazing book reveals

all How to keep from brainwashing your disk so it never loses it's

memory. How fingerprints can actually damage disks. Unretouched Kirlian photographs of UFO's (Unidentified Floppy Objects)! The incredible importance of making copies: the Department of Redundancy Department – and what goes on when it goes on Fowerful secret methods that scientists claim can actually prevent computer amnesial All this, and much more...

much more... In short, it's an 80page plain-English, graphically stunning, pocket-sized definitive guide to the care and feeding of flexible disks

8 3 3

-

5

0

For The Book, ask your nearest computer store that sells Elephant disks, and bring along one and one half earth dollars.

For the name of the tore, ask us.

LÉPHANT MEMORY SYSTEMS® Marketed exclusively by Leading Edge Products, Inc., Information Systems and Supplies Division, 55 Providence Highway Norwood, MA 02062, Call toll free F400-343-8413, In Massachusetts, call collect (617) 769-8150 Telex 951-624.